

THE GLOBAL NAME IN VETERINARY DENTISTRY

DISCOVER THE IM3 DIFFERENCE



ACCESSORIES & CONSUMABLES

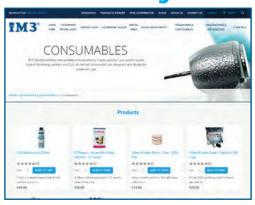
iM3® On-line

Visit our European & UK websites www.im3vet.eu | www.im3vet.co.uk





On-line Ordering



The new iM3 website includes a complete and comprehensive web portal where you can find and browse our full veterinary dental product range. Here you'll find our up-to-date, competitive pricing for everything from consumables and instruments to larger equipment such as our veterinary dental units and X-ray solutions.

Latest Products - You'll also find our newest products and innovations as we continue to strive to be your one-stop-shop for all things veterinary dental.

Offers - Via our portal you'll get all our current and special offers.

Reviews - You can leave reviews and read the reviews left by other users of iM3 equipment right there on the product page.

Education

The education section of the iM3 website offers a collection of webinars by some of the top veterinary dentists in the industry along with how-to tutorial videos. These educational videos are great tools to help expand your and your team's knowledge of dentistry. We have educational videos for veterinarians and for veterinary nurses.

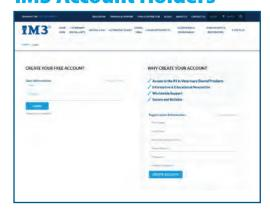
Live Webinars - Get the latest news about upcoming courses and register via the iM3 website to take part in live webinars.

Video Lectures - Find lectures from top veterinary dentists on a variety of subjects including radiographic interpretation.

How-To Tutorials - Learn how to use iM3 equipment from a series of tutorials from our nurses and our product specialists.



iM3 Account Holders



Creating an account on the iM3 website is fast and easy. Once registered you can access all our excellent education and you'll save time at checkout when using the web portal.

30 Day Accounts - Have a 30 day account with iM3 already? Simply place your order via the order form and we'll process your order and send you the usual invoice. Don't yet have a 30 day account? Contact us at sales@im3dental.com and we'll get you set up.

Corporate Customers - Simply place your order via the order form and we'll process the order with the terms and pricing as worked out with your respective corporate.

Direct or Distributor - Whether you prefer to order direct from iM3 or you like to work with our many distributors you can still shop with us on-line. At checkout simply select who you would like to process your order.

Join us on Social Media







TIM3® DIGITAL EDITION

Welcome to the Digital Edition of the iM3 Catalogue for Europe and the UK. The environmentally friendly Digital Edition combines the natural browsing experience of leafing through a catalogue with all the modern convenience of the digital age. View the different categories from *Preventative Treatment* to *Advanced Dentistry*, or jump directly to the products you are interested in by using the search and overview options in the top bar. Bookmark your favourite products and copy links to share with colleagues. As you browse, you'll find useful links and product videos that you can watch right there on the page. The Digital Edition works great on desktop, mobile and tablet, and because it's digital we're able to constantly update it with all the latest and greatest iM3 products and new innovations.

Table of Contents

Preventative Treatment	Chapter 1
Hand Instruments	Chapter 2
Accessories	Chapter 3
Consumables	Chapter 4
Handpieces	Chapter 5
Scalers and Micromotors	Chapter 6
Dental Units	Chapter 7
Tables, Chairs and Lights	Chapter 8
Dental X-Ray	Chapter 9
Advanced Dentistry	Chapter 10
iM3 Services	Chapter 11



When you're finished browsing you can place an order by contacting our Europe or UK offices.

Europe:

E-mail sales@im3dental.com Telephone +353 (0) 16911277 Webshop www.im3vet.eu

UK:

E-mail sales@im3dental.com Telephone 0142 322 4297 Webshop www.im3vet.co.uk

ryfresh

DENTAL HOME CARE THAT PETS AND OWNERS LOVE

Every patient who undergoes dental and oral surgery here at High Street Veterinary Surgery goes home with the Oxyfresh Dental Cleaning Kit in their take home bag. Owners love that the Oxyfresh Gel can be used with or without brushing, making it easy to gradually introduce a daily brushing regimen to their pet and keep their teeth and gums healthy.

> - Dr Jocelyn Birch Baker High Street Veterinary Surgery



DENTAL CLEANING KIT

28G GEL & FINGER BRUSH KIT

Oxyfresh Gel can be used as a toothpaste or applied directly to the gums without brushing to soothe mouth irritation, fight bacteria and eliminate bad breath. Finger brush included.

> Cat. No OFK01

DENTAL WATER ADDITIVE

250ML / 500ML BOTTLES

A must-have when it comes to dental home care. Oxyfresh Water Additive reduces plague build up, promotes healthy gums and neutralises bad breath. Simply add one cap full (5ml) to water daily.

> Cat. No OF250 / OF500



- Bad Breath The patented blend of Oxygene & zinc is a safe non-toxic formula that helps clean teeth and eliminate bad breath
- Effective Oxyfresh tackles bad breath, plaque and tartar, helping to maintain normal teeth and gums...safely
- Affordable 5 ml (cap full) per 1 L of drinking water, costs the owner less than 1 coffee per week
- Tasteless & Odourless Even the fussiest dogs & cats can't detect Oxyfresh® in their water
- Non-toxic Xylitol, chlorhexidine, alcohol & dye free formula
- Cruelty Free Tested on humans for animals

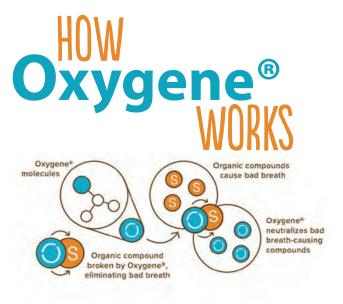
OXYFRESH IS THE EASIEST WAY TO SUPPORT PET DENTAL HEALTH AND STRENGTHEN THEIR GUM TISSUE.



The ultimate eliminator of bad breath is a brilliant, non-toxic ingredient found in Oxyfresh's revolutionary dental products – and nowhere else!

Oxygene® (stabilised chlorine dioxide) is Oxyfresh's registered name for the active, exclusive ingredient that safely and effectively neutralises bad breath molecules at the source.

The mechanism of action of Oxygene® is through an oxidation-reduction reaction. It acts by oxidising volatile sulphur compounds, the molecules responsible for bad breath.



Oxygene® is activated as the pH in the environment is lowered. When Oxygene® is introduced into the oral cavity, the acidity of the saliva activates the solution. The lower the pH of the saliva, the more activated the solution becomes. The greater the presence of bacteria, the more acidic the environment. Additionally, the longer the solution is in contact with the oral tissues, the greater the activation and effectiveness.

Zinc Acetate

A unique and patented formula of Oxygene® and zinc acetate has been included in several Oxyfresh dental hygiene products, providing an even more powerful deodorising effect. Zinc is proven pharmacologically safe and effective in oral health products. The combination of Oxygene® and zinc helps to remove more of the different kinds of molecules that cause bad breath, making it extremely effective in fighting even the worst halitosis.

INGREDIENTS MATTER



















DENTAL GEL

Ingredients: Water (Aqua), Chondrus Crispus (Carrageenan), Stabilized Chlorine Dioxide (Oxygene®), Aloe Baradensis Leaf Juice, Chamomilla Recutita (Matricaria) Extract, Methylparaben, Propylparaben

DENTAL WATER ADDITIVE

Ingredients: Water (Aqua), Oxygene® (Stabilised Chlorine Dioxide), Zinc Acetate, Sodium Citrate, Chlorophyllin-Copper Complex, Sodium Benzoate, Sodium Hydroxide, Citric Acid, Potassium Sorbate





www.im3vet.eu

CHECK OUT THESE GREAT OXYFRESH VIDEOS

Contact us for help and advice on sharing these videos with your clients



AN INTRODUCTION TO TOOTHBRUSHING



Preventative Treatment

iM3 - The Veterinary Dental Company



Oxyfresh Water Additive

Finally, pet dental homecare made easy! Don't just mask bad breath, safely eliminate it at the source. Oxyfresh non-toxic water additive and dental gel solution is a must-have when it comes to fresh breath and the overall dental health of dogs and cats.

Oxyfresh Water Additive - 250 ml Bottle (50 Servings)

Oxyfresh Water Additive - 500 ml Bottle (100 Servings) OF500



Oxyfresh Gel & Finger Brush Kit - 28 g

This homecare kit is crucial in supporting overall dental hygiene. It features the innovative Oxyfresh Pet Dental Gel and easy-to-use finger brush to gently clean away plaque and tartar while also giving pets the freshest breath.



NEW Oxyfresh Pet Dental Gel Toothpaste - 113 g

Unlike other products, Oxyfresh Pet Dental Gel is tasteless and odorless, pets love it. Oxyfresh Gel is a fantastic toothpaste that pairs nicely with our new iM3 Bamboo Tooth Brushes.



NEW iM3 Bamboo Toothbrush

100% biodegradable, organic bamboo toothbrush specifically designed for use in pets. The handle and bristles have been designed to reach all tooth surfaces whilst giving the user an ergonomic and safe grip without being large and bulky in the mouth.

The packaging is also made from 100% recyclable material, cutting down on single use plastic waste.



Oxyfresh Value Display Pack

Bulk buy to save, perfect for reception counter tops and shop shelves. Includes:

- 22x Oxyfresh client brochures
- 12x Oxyfresh Water Additive 250 ml Bottles
- 10x Oxyfresh Gel & Finger Brush Kits 28 g

OF250

OFK01

OFGEL

BTB148

OFD



Companion Animal Veterinary Dental Sealant



Dog Before Professional Dental Cleaning & SANOS®



Dog 6 Months After Professional Dental Cleaning & SANOS®

NOTE: Be sure to apply a thick film to any observed trouble spots such as the carnassial upper 4th premolar 208 and upper 3rd premolar 207. Compare gingival margin at the upper 3rd premolar 207 in photos: Before Professional Dental Cleaning & SANOS® and 6 Months After Professional Dental Cleaning & SANOS®.

SANOS® is applied after every professional dental cleaning to protect under the gum line and the 'difficult to reach' areas such as under the gums of the back (caudal) teeth. SANOS® is a gingival dental sealant for dogs and cats that seals the subgingival gum line (gingival sulcus) against the formation of plaque. Clinically proven to last for 6 months without any take-home application required.

- Acts like a liquid bandage that seals the subgingival line (gingival sulcus) against the formation of plaque
- Designed to allow water and oxygen to pass through
- Professional veterinary application, dries clear and rapid
- One easy application every six months helps to greatly extend the benefits of a professional dental cleaning
- Use in conjunction with a six month wellness program to promote better overall health
- Apply at spay or neuter to help the client get started on the path to wellness.





SANOS Veterinary Dental Sealant	-
Single Application Kit	

Cat. No \$1000

(4 applicator brushes, 1 dental workstation, 1 1/16 oz product vial and cap)

SANOS Veterinary Dental Sealant -Box of 4 Kits

S1004

SANOS Veterinary Dental Sealant - Box of 24 Kits

S1024

SANOS Veterinary Dental Sealant - Application Video

Here you can watch a simple instructional video on how to apply SANOS Dental Sealant.

Presented by Dr Peter Emily, DDS, Hon AVDC AVD



Preventative Dental Treatment

Treating dental disease prophylactically is vastly overlooked but it plays a crucial part in oral health. Sort fact from fiction and learn about the products that work; improve overall perception of dental disease; and find out how to not only treat it, but prevent it too.

Learn more in this great educational video from iM3's John Breen BSc. VN.



GingiShield™ Antibacterial Enamel Sealant



GingiShield™

Includes:

- 2 x 1.5 ml sealant syringes
- 2 x 1.2 ml etchant syringes (37% phosphoric acid)
- Disposable syringe tips
- Disposable applicator brushes
- Instructions for use

Approximately 20 treatments per pack, working out at around €6.25 per treatment!

GingiShield™ Starter Kit

GIN002

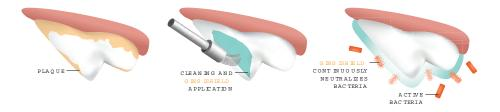
Cat. No

GIN001

Includes GingiShield (GIN001) as above plus:

- iM3 LED curing light
- Disposable dappen dishes
- Instruction graphic card

GingiShield^m clear, light-cured enamel sealant features SELDOX^m antibacterial technology to help protect teeth against the bacteria and plaque responsible for periodontal disease. Based on an FDA-cleared formulation used in human dentistry, GingiShield^m is applied to etched enamel and light-cured for long-lasting protection of at-risk tooth surfaces.



Periodontal disease (gum disease) is caused by bacteria in dental plaque and leads to bad breath; tooth loss; bone loss; and heart, kidney, and liver disease in both dogs and cats.

GingiShield™ can help prevent periodontal disease. GingiShield is a clear, long-lasting antibacterial tooth sealant that kills bacteria and inhibits plaque formation on teeth, reducing the risk of gum disease.

Based on the FDA-approved DenteShield $^{\text{m}}$ sealant for human use, GingiShield $^{\text{m}}$ Antibacterial Enamel Sealant is the only dental sealant with SELDOX $^{\text{o}}$ antibacterial activity that is available for veterinary patients.

GingiShield™ is a light-cured resin sealant available in both a starter kit and refill package. The clear sealant is applied by veterinary professionals during the dental cleaning and lasts until the next annual cleaning or longer.

Treatment of a 30lb, 9 year-old Sheltie



BEFORE GINGIS HIELD APPLICATION

A bout 12 months of tarta r

N o to othbrushing

C leaning, GingiShield applied





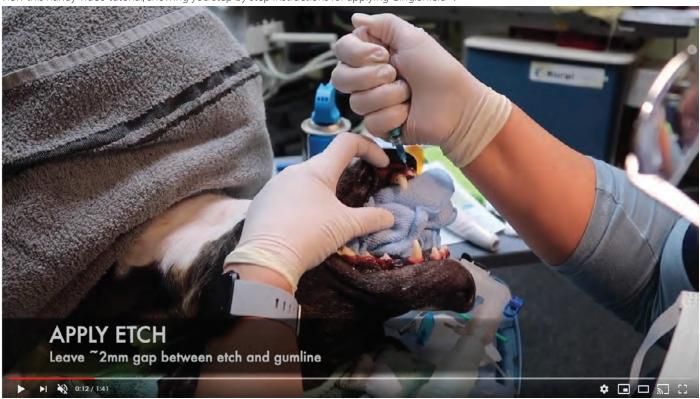
AFT ER GINGISHIELD APPLICATION

7 m onths later

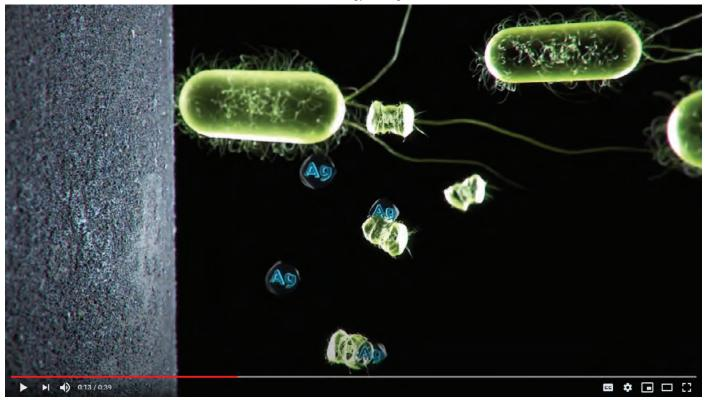
No toothbrushing
(Client unable to brush pet steeth)

Vetodontics Hawaii Inc 2019 All Rights Reserved

GingiShield™ Application VideoView this handy video tutorial, showing you step by step instructions for applying GingiShield™.



SelenBio Antimicrobial SELDOX™ - Comparison vs Silver See the difference between silver and SELDOX, the antibacterial technology in GingiShield™.



Got Questions?

Check out the FAQs on our web page by clicking here.



Introducing



HM3®
THE VETERINARY DENTAL COMPANY

electronic Veterinary Dental Scoring

The revolutionary dental scoring system that's just a

click away!

Proudly sponsored by iM3 -The Veterinary Dental Company



SIGN UP FOR A FREE 30-DAY TRIAL NOW!

Veterinary Dental Charting Software

The electronic Veterinary Dental Scoring programme, e-VDS, is an on-line dental charting software for veterinarians allowing you to chart, score, record, save and print detailed clinical findings and track patient history in one simple location.

The interactive charting software allows you to record findings with a simple click on the patient specific dental chart (created by David Crossley). You choose between feline and canine patients, deciduous and permanent dentition and the clinical findings are scored as coloured marginal markings, while treatments and missing teeth are denoted as full coloured markings.

While the basic version is mainly aimed at supporting the general practitioner in their daily work, the advanced programme, e-VDS Plus, provides a wide variety of scoring options for more advanced dentistry.

e-VDS is an invaluable tool in the communication with clients and allows you to print or email your findings with your own personal practice logo or save it as a PDF as part of the patient history.

Why e-VDS Plus?

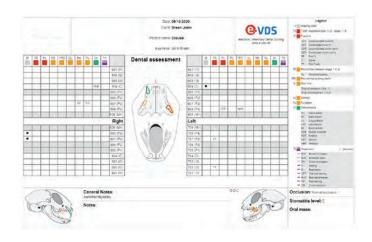
iM3 supports the development and use of the e-VDS charting software as part of the overall aim to improve the quality of veterinary dentistry and animal welfare. e-VDS was designed with the view to make work more systematic and encourage vets and staff to make a thorough oral health assessment a standard part of treatment. e-VDS is interactive and educational, allowing the general practitioner to quickly gain knowledge and understanding and raise the quality of dentistry through practical applications and iconography.

Where to find it?

You can find e-VDS Plus on the iM3 website at www.im3vet.eu/e-vds-scoring-system. Sign up today for a FREE 30-day trial, no payment required.

How does it work?

- Register as a user
- Set up your clinic details
- Select language for printouts from 5 different languages and/or an option for translation



EXPORT AS PDF!

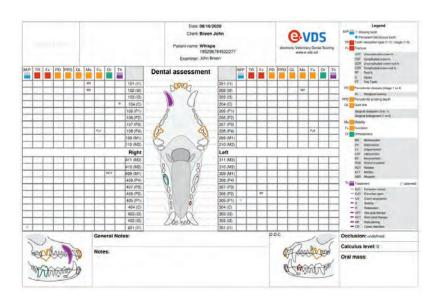
The Value of e-VDS Plus

For the Vet:

- The clinical findings are recorded on dental charts (designed by David Crossley) providing thorough documentation and history for each patient
- The patient record can be printed, downloaded as PDF or sent by email with tailored practice logo and header
- Tutorials available to assist with interpretation and progression in dentistry

For the Pet Owner:

- The owner receives full details of assessment at the end of treatment
- Allows the owner to follow the development of treatment or prophylaxis
- Encourages follow-up and compliance



Tutorials for General Practitioners

The e-VDS scoring programme is linked to an on-line tutorial platform to help and support the general practitioner progress their knowledge in dentistry. The tutorials are based on photographs, showing examples of clinical findings along with brief information on diagnosis, aetiology, differential diagnosis and treatment options.





On-line and Multilingual

e-VDS can be accessed from anywhere in the world using your web browser and is available in Dutch, English, French, German, Spanish and Portuguese.

e-VDS Plus Subscriptions

e-VDS Plus is the advanced version of the software and provides a wide variety of scoring options for a more detailed and comprehensive oral assessment, allowing the user the full use of the e-VDS interactive features and benefits.

e-VDS Plus - 1 Year Subscription	EVDS01
e-VDS Plus - 2 Year Subscription	EVDS02
e-VDS Plus - 3 Year Subscription	EVDS03





The new range of Ergo dental instruments feature an innovative handle design with soft silicon inserts to provide added grip and comfort during use.

- High quality stainless steel with sharp cutting edges
- Ergonomic designed colour coded handles
- Winged elevators also available extra short for the smallest hands
- Instruments marked for easy identification
- Lightweight yet durable
- Autoclavable to 135 degrees C
- Five-piece set supplied in autoclavable cassette
- 1. The colour of the ergonomic handle denotes the shape and function of the instrument:



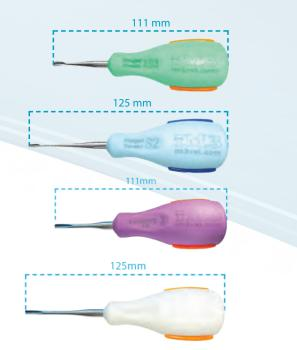
2. The soft silicon grips provide greater comfort and control and are colour coded to help you identify the size of the instrument at a glance. From the Fine Root Tip Luxator up to the larger 6 mm Winged Elevators, the silicon grips all have a consistent colour indicating the tip size as shown below:



Our Extra Short Ergo Winged Elevators and Luxators XS give Comfort and Control for even the Smallest Hands

Correct fitting hand instruments save time, improve cutting ability, increase tactile sensitivity and overall control resulting in better ergonomics, comfort, technique and safety.

If hand sizes differ greatly within the practice, the recommended solution is to buy two sets in different sizes. This is safe and ergonomically suitable for each user.



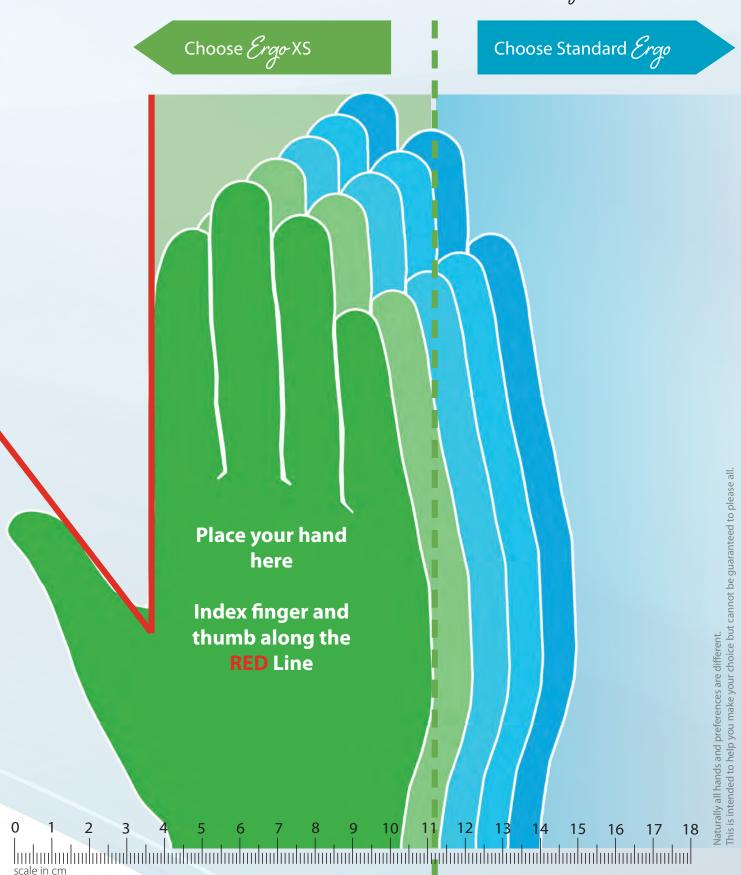
Using the convenient hand size guide, you can choose the Ergo Elevator handle that best suits the size of your hand.


Simply place your hand over the illustration below, lining up your index finger and thumb with the RED line as shown.

If the width and or length of your hand fits inside the GREEN area we recommend the Ergo XS (green handle/purple handle). If your hand extends into the BLUE area, then choose the standard Ergo Elevators (blue handle).



iM3 *Ergo* Winged Elevator XS




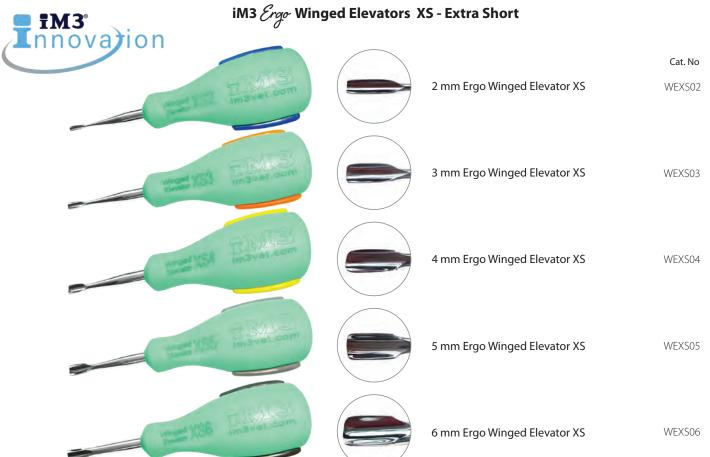




Hand Instruments

iM3 - The Veterinary Dental Company









Hand Instruments

iM3 - The Veterinary Dental Company



5 Piece iM3 Ergo Winged Elevator Set

Cat. No WES5S

Complete set of 2-6 mm Ergo Winged Elevators.

Wings enable the instrument to "hug" the tooth root, reducing the risk of slipping.



5 Piece iM3 Ergo Winged Elevator XS Set

WEXS5S

Complete set of 2-6 mm Ergo Winged Elevators XS.

The same Winged Elevator tips as above (WESSS) but with shorter length instrument shafts (green) for smaller hands.



5 Piece iM3 Ergo Straight Elevator Set

SES5S

Complete set of 2-5 mm Ergo Straight Elevators and an Ergo Fine Root Tip.



5 Piece iM3 Ergo Luxator Set

LUXS5S

Complete set of 2-5 mm Ergo Luxators and an Ergo 1.3 mm Root Luxator.



5 Piece iM3 Ergo Luxator XS Set

LUXXS5S

Complete set of 2-5 mm Ergo Luxators and an Ergo 1.3 mm Root Luxator.

The same Luxator tips as above (LUXS5S) but with shorter length instrument shafts (purple) for smaller hands.






5 Piece iM3 Ergo Perio Set

Cat. No

Five-piece complete set of iM3 Ergo Periodontal Instruments.

Supplied in Autoclavable Cassette.



iM3 Ergo Cassette

Cat. No CASL5

Holds up to five iM3 Ergo Elevators or Luxators. Autoclavable.

iM3 Ergo Perio Cassette

Holds up to five iM3 Ergo Periodontal Instruments. Autoclavable.

CASS5

iM3 Luxators and Winged Elevators

The dental instruments that meet the needs of the modern-day veterinarian

iM3 luxators are very fine and sharp. The five sizes make them ideal for both canine and feline teeth. They are used and recommended by dental specialists for cutting the periodontal ligament and expanding the alveolus (tooth socket).

iM3 winged elevators are available in six sizes and are used to elevate and extract the tooth. The winged shape of the elevator tip matches the curve of the tooth and the extra leverage aids in extraction.





Veterinary Winged Dental Elevators

iM3 winged elevators are light weight yet extremely durable. The sharp, tapered, winged tip allows easy insertion into the PDL. The winged tips have been shaped to match the size and shape of the tooth's root structure (sizes 1-6 mm). This unique winged shape increases control of the instrument and provides additional leverage to aid in extraction of the tooth.

iM3 Winged Elevators with Standard Handle





Straight Root Tip Pick

Used for assisting with extraction of retained root tips or root fragments.

Straight Root Tip Pick - stubby handle D1005S



Periosteal Elevator

Used for elevating the muco-periosteal flap during extractions on large breed dogs.

Periosteal Elevator - stubby handle

D1006S

D1006

Cat. No

D1005





6 Piece Stubby Handle Set

Includes stainless steel instrument holder/case



Instrument Ring Markers


Available in two sizes and in eight different colours plus assorted sets. Our new coloured instrument rings can help you to mark instruments by set, owner or type.

Large Size Set - 8 pieces

Small Size Set - 8 pieces



Small ring on iM3 curette



D1044

Cat. No



Cat. No

D4500

iM3 - The Veterinary Dental Company



iM3 Luxators

iM3 Luxators, sizes 1-5 mm, are very fine and sharp. The five sizes allow their use for both feline and canine teeth. They are used and recommended by dental specialists for cutting the periodontal ligament and expanding the alveolus (tooth socket) and are ideal for incisors and crowded teeth.

The stubby handle, which is shorter in length and larger in diameter, makes extraction much safer for the patient as the user's fingers can be placed at the instrument tip providing greater control.

5 Piece Luxator set with stubby handle (1-5 mm)





Straight Root Elevator - 1.3S mm

The iM3 Straight root elevator is ideal for extractions in cats and small dogs. The small handle allows for the total control and finesse required when extracting small fragile teeth.

Cat. No SRE13



Chompret Syndesmotome

The Chompret Syndesmotome is used to cut and detach the periodontal ligament from the tooth root. The curved design allows for atraumatic extractions and preservation of the gingiva and periosteum.

Cat. No D5025





Explorer/Measuring Probe

Cat. No D1010

The probe end has periodontal markings etched in black which will not fade even after many autoclave cycles. The fine but robust tip is ideal for periodontal probing in cats or dogs. The other end of the probe has a shepherd hook explorer to detect tooth defects both supra and subgingivally.



Double Ended Periosteal Elevator

D1011

The periosteal elevator is used to lift a muco-periosteal flap off the bone when performing surgical extractions. The fine double-ended 2/4 (4 mm/6 mm) periosteal elevator is great for cats and small to medium dogs.



Sickle Scaler

D1009

This scaler is used to remove plaque and calculus from the tooth surface. The sickle scaler tip can be used to remove calculus from the developmental grooves and blood grooves in canine teeth.



Jaquette Supragingival Scaler

D1008

This scaler is used to remove plaque and calculus from the tooth surface above the gum line. It works well in tight occlusal spaces.



Subgingival Curette

D1007

The curette is used to clean plaque and calculus from the tooth surface below the gum line.



Minnesota Retractor

Cat. No

This retractor is used to lift and protect the tissue and the user when performing surgical extractions whilst operating the high speed drill. One end holds the cheek back and the other holds the tongue down, a multi-purpose retractor.





Tartar Removing Forceps

The curved beak of the forceps allow for easy removal of heavy calculus from the tooth surface, decreasing the chance of fracturing the tooth.

Cat. No D1013



Extraction Forceps

Extraction forceps are used to grasp the tooth and remove from the alveolus after it is loosened. The small size and spring in the handle helps prevent excessive force and the risk of breaking the tooth. Overall length 125 mm (5").

Cat. No D1012



Root Extraction Forceps

Spring loaded root extraction forceps have grooved tips with fine curved ends ideal for root extraction or as an alternative to regular extraction forceps (D1012) as the small jaws are suitable for small teeth. 6" / 150mm.

Cat. No D3050



NEW Extraction Forceps - Cat and Small Dog Curved

The new smaller Extraction Forceps – Cat and Small Breed Dog are great for smaller mouths thanks to their smaller size and grooved tips which meet when closed. Fine curved ends make them ideal for root extraction or as an alternative to regular extraction forceps.

Cat. No D3055





Fragment Extraction Forceps

Root fragment forceps are ideal for extracting mobile broken root fragments and small, delicate teeth. The grooved and serrated jaws assist with grasping fragments. Overall length 138 mm (5 1/2").

Cat. No D3060







Instruments Specially Designed for Felines and/or **Very Small Dogs**

Straight Tip Elevators

These super slim elevators are excellent for removing teeth in cats and small dogs. They are also useful in retrieving fractured roots. Tips can be sharpened using a dental stone

Elevator 1 mm

1 mm wide straight tip elevator with stubby handle.

Cat. No D2001

Elevator 2 mm

2 mm wide straight tip elevator with stubby handle.

D2002



Probe/Explorer

The probe end has periodontal markings etched in black which will not fade even after many autoclave cycles. The fine but robust tip is ideal for periodontal probing in cats or dogs. The other end of the probe has a shepherd hook explorer to detect tooth defects both supra and subgingivally.

D2003

Very Fine Periosteal Elevator

The small delicate flat ends of this double-ended elevator make it ideal for lifting a muco-periosteal flap off the bone in cats. The rounded tip helps prevent accidental slippage and tearing of the gingival flap.

D2005

Resorptive Lesion Probe

This probe can be used to subgingivally detect resorptive lesions or residual calculus. The probe can also be used to identify furcation involvement (loss of alveolar bone between tooth roots).

D2006



Sickle Scaler

This double ended hand instrument is used for the removal of supragingival (above the gum) plaque/calculus and stains.

D2007



Curette

This slimline curette is ideal for calculus and plaque removal both supra and subgingivally (above and below the gum). The fineness of the instrument is well suited for use in cats and small dogs.

D2008

D2004

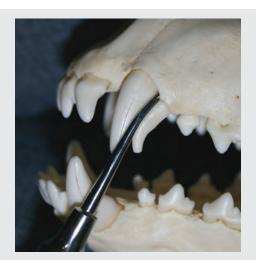


iM3 Extraction Forceps

These smaller, fine extraction forceps are designed to grasp small teeth. The spring action allows their use without excessive force being applied to the tooth crown. 125 mm



Instruments mentioned on this page are available as a set (Cat. No D2000).



Curved Deciduous Elevators

The curved deciduous elevators are ideal for the removal of retained canines (milk teeth) and are available in three sizes suitable for the different sized deciduous teeth encountered.

The sharp elevator end cuts the periodontal ligament whilst the curve of the elevator tip follows the mesial curve and the other end follows the distal curve of the root.



Curved Deciduous Elevator – Small (2 mm)

Cat. No D1016



Curved Deciduous Elevator - Medium (3 mm)

D1017



Curved Deciduous Elevator – Large (4 mm)

D1018



Molt Periosteal Elevator - No. 9

The rounded edge of the periosteal instrument minimises the tearing of tissue when lifting the gum flap. The sharp end makes the initial lifting of the flap easier. Suitable for medium to large dogs.

D1015



Extraction Forceps - Cat and Small Dog Right Angle

Designed by iM3 for easier extraction of cat, small dog and deciduous teeth. Parallel right angle jaws reduce the risk of tooth fracture during extraction. By not meeting at the end, they reduce the risk of breaking off cats teeth. Small handles provide a more tactile feel.

Cat. No D1019

Dental Instrument Sharpening

Check out this great video tutorial from one of our trained veterinary nurses.

Share this video with your staff to ensure your instruments are always performing at peak efficiency in all your dental procedures.



Sharpening Stainless Steel Elevators and Luxators

These are sharpened on the flat surface of the stone. The elevator is held in the hand with the index finger just behind the tip. Look for the cutting surface on the winged elevator end and place it flat against the stone at the same angle (indicated below). In the case of the winged elevators pictured below, the angle is about 45 degrees.



The winged elevator tip is placed flat against the sharpening stone.



The picture shows the angle of the instrument against the sharpening stone.


Hold the elevator still, in position against the stone. While maintaining the angle, move the stone upward, repeating the process 2-3 times. This will sharpen the cutting edge of the instrument. The same process applies to luxators and straight elevators.

Sharpening iM3 Ergo Elevators and Luxators

Drip a small amount of oil (MD30) onto the flat surface of your stone in the shape of a smile or a shallow "U" shape. Take the back side of the instrument, the convex surface and place onto the stone. Raise the angle of the instrument up to approximately 45 degrees, so the back of the tip of the blade touches the surface of the stone.

Draw the instrument from right to left in the shape of the "U" back and forth, pressing hard enough to see metal filings on the stone.








Honing Elevators and Luxators

After sharpening your elevators and luxators it is good practice to also hone the blade using our new sharpening cones to remove any protrusions or lips on the instrument.

Work the sharpening cone between the wings of the elevator in an upwards motion. The tapered cone caters for all sizes of luxators and elevators.





Sharpening Guide for Perio Instruments

Our sharpening guide for perio instruments can be downloaded and printed from the Sharpening Stone product page on our website.

Download & Print

Find the Perio Instrument Sharpening Guide on our web page by clicking here.



Why Sharpening?

Instruments should be kept sharp and true to their original design. Dental procedures are most effective when using sharp instruments because they reduce fatigue, improve deposit removal, save time and improve tactile sensitivity.

Repeated use of an instrument wears away minute particles of metal from the blade causing the cutting edge to take on a rounded shape resulting in a dull, ineffective blade.

When a blade is dull, the clinician loses the ability to 'feel' the sharp edge 'grabbing' onto a surface. It may then seem that the blade is 'sliding' over the surface or deposit which causes the clinician to work harder to remove deposits. For best results, instruments should be sharpened lightly after each use.

Stone Care - After each use, stones should be wiped with a clean cloth to remove metal particles.

Alternate the areas used for sharpening to prevent 'grooving' in the stone.

Stone Lubrication - Stones may be lubricated with oil, water or used dry.





iM3 Wedge Dental Sharpening Stone Size: 100 mm (4") x 40 mm (1 1/2") The wedge sharpening stone has a flat surface with

iM3 Sharpening and Honing Cone Length: 90 mm (3 1/2")

Length: 90 mm (3 1/2") Diameter: 7 mm

a radius on either side.

A3330



Instrument Sets

iM3's Instrument sets take the guess work out of choosing the correct dental instrument. iM3 instruments are used throughout the world in teaching wetlabs and have been developed with the help of veterinary dental specialists. Made from high quality stainless steel, these instruments meet the needs of the modern day veterinarian.

Cat. No

Cat. No

D1000

Cat. No

D1100



iM3 5 Piece Specialised Instrument Set

The set is intended as a supplement to ordinary tooth extraction sets.

The curved deciduous elevators are ideal for the removal of retained canines (milk teeth).

The set consists of:

Molt Periosteal Elevator - No. 9

Curved Deciduous Elevator - Small

Curved Deciduous Elevator - Medium

D1017

Curved Deciduous Elevator - Large

D1018

Extraction Forceps - Right Angled

D1019

Each instrument is available individually.



iM3 14 Piece Instrument Set, Standard Handle Elevators

The set consists of: Winged Elevators Size 1-5 mm D1005 Straight Root Tip Pick Tartar Removing Forceps D1013 D1012 Extraction Forceps Minnesota Retractor D1014 Subgingival Curette D1007 Jaquette Supragingival Scaler D1008 Sickle Scaler D1009 Explorer / Measuring Probe D1010 Double Ended Periosteal Elevator D1011

Each instrument is available individually.



iM3 14 Piece Instrument Set, Stubby Handle Elevators

The set consists of: Winged Elevators Size 1-5 mm Straight Root Tip Pick D1005S Tartar Removing Forceps D1013 Extraction Forceps D1012 Minnesota Retractor D1014 Subgingival Curette D1007 Jaquette Supragingival Scaler D1008 Sickle Scaler D1009 Explorer / Measuring Probe D1010 Double Ended Periosteal Elevator D1011

Each instrument is available individually.

Hand Instruments

iM3 - The Veterinary Dental Company



iM3 4 Piece Winged Elevator Set - Standard Handle

iM3 Winged Elevator sizes 1-4 mm in standard handle, supplied in a black pouch.

Cat. No D1038

Standard Handle Set

Each elevator is available individually.



Cat. No

D1048



iM3 4 Piece Winged Elevator Set - Stubby Handle

iM3 Winged Elevator sizes 1-4 mm in stubby handle, supplied in a black pouch.

Stubby Handle Set

Each elevator is available individually.



iM3 6 Piece Winged Elevator Set - Standard Handle

iM3 Winged Elevator sizes 1-6 mm in standard handle, supplied in a black pouch.

Each elevator is available individually.

Standard Handle Set



iM3 6 Piece Winged Elevator Set - Stubby Handle

iM3 Winged Elevator sizes 1-6 mm stubby (shorter length and larger diameter) handle. The stubby handle makes extraction so much safer as the user's finger can be placed at the instrument tip. The new handle design is ideal for small or large $\,$ hands. Supplied in a black pouch.

Stubby Handle Set

Each elevator is available individually.

Cat. No D1049



iM3 6 Piece Winged Elevator Set with Cassette

Set includes six iM3 Winged Elevators sizes 1-6 mm with stubby handles ideal for small or large hands. The stubby handle, which is shorter in length and larger in diameter, makes extraction much safer for the patient as the user's fingers can be placed at the instrument tip providing greater control. Includes a stainless steel autoclavable instrument holder.

Cat. No D1044



iM3 12 Piece Extraction Set - Updated

The complete extraction set provides the veterinarian with the instruments required to perform both simple and surgical extractions.

Cat. No D4000

D1011

D1012

T1000

T1200

T1300

T1400

D1043

D4100

Cat. No

D2000

The set consists of:
1-6 mm Stubby Handle Winged Elevators
Periosteal Elevator - Double Ended 2/4
Extraction Forceps Universal
Needle Holders – Mayo Hegar
Tissue Forceps – Adson Brown
La Grange Scissors - Curved, one serrated blade
Scalpel Blade Holder - with **round ergonomic handle**Stainless Steel Autoclavable Instrument Cassette (20.5 x 12 x 3 cm)

NEW iM3 13 Piece Extraction Set

The set consists of the same 12 instruments listed above plus T1500 Curved Blunt Suture Scissors.

The 13pc set is supplied in a large stainless steel autoclavable cassette 20.5 x 16.5 x 3 cm









iM3 8 Piece Feline Instrument Set

The feline periodontal kit has been designed exclusively for use in cats and small dogs. Its design allows the practitioner to perform a complete oral examination, detect any feline resorptive lesions, and clean supra and sub gingival tooth surfaces. All instruments are available individually.

The set consists of:	
1 mm Wide Straight Tip Elevator	D2001
2 mm Wide Straight Tip Elevator	D2002
Probe/Explorer	D2003
Extraction Forceps	D2004
Periosteal Elevator	D2005
Resorptive Lesion Probe	D2006
Sickle Scaler and Curette	D2007
Subgingival Curette - Fine	D2008

Cat. No

www.im3vet.co.uk

iM3 - The Veterinary Dental Company





NEW iM3 Springless Mouth Gags

New from iM3, the length of the mouth gag can be extended by unscrewing the gag.

Complete set - 5 pieces MG1	000
Mouth Gag 30 mm - X-Small MG3	000
Mouth Gag 40 mm - Small MG4	000
Mouth Gag 50 mm - Medium MG5	000
Mouth Gag 60 mm - Large MG6	000
Mouth Gag 80 mm - X-Large MG8	000



NEW iM3 Posterior Rubber Mouth Gags

Made of chemical resistant, autoclavable silicone. Latex free and highly durable.



Posterior Rubber Mouth Gag - Large PRMGL1 Posterior Rubber Mouth Gag - Small PRMGS2



iM3 Stainless Steel Mouth Gags

Unlike heavy duty spring-loaded mouth guards that tend to overextend the temporomandibular joint, the iM3 designed mouth guard has a unique locking system that requires little force to hold the gag at the desired open position inside the animal's mouth. The lightweight gag and spring coupled with the unique locking system reduces the risk of myalgia, neuralgia, and/or trauma to the

temporomandibular joint. iM3 Mouth Gag - 5 cm opening

iM3 Mouth Gag - 8 cm opening

iM3 Mouth Gag - 12 cm opening

iM3 Mouth Gag 3 piece set



Don't confuse our veterinary specific mouth gags for these heavy duty monsters!

D1040

D1023

D1024

D1025







Autoclavable Instrument Trays Autoclavable to 135° C. Cat. No Instrument Tray 95 mm x 195 mm (1) D1020 Instrument Tray 340 mm x 245 mm. Has 10 D1036 drilled bur holes (2) Stainless steel instrument holder/case 205 mm x D1043 120 mm x 30 mm (Excl. instruments) (3)

D1096 Large stainless steel instrument holder/cassette 205 x 165 x 30mm (Excl. instruments) (4)



Anti-Fog Safety Glasses

Your sight is one of your most precious assets and deserves the best possible protection. Anti-fog safety glasses will help protect your eyes during routine veterinary dental procedures from aerosols as well as tooth or calculus fragments.

Cat. No G0000



Dental Examination Mirror - Pear

Unique teardrop design to better fit in the oral cavity and allow for more teeth to be viewed.

Cat. No D1080

Dental Examination Mirror - Round

Size 4, diameter 22 mm



Cat. No D1081

Cat. No

D1085



Lip Retractor

The lip retractor is designed to hold the lip out of the way providing better access to the oral cavity during dentistry. The lip retractor removes the need for a second set of hands to hold the lip out of the way. Two retractors may be required for a large dog. The lip retractor is with large for all sizes of extractors and in outside the lip.



For large jowled breeds, using two lip retractors makes seeing your work site a breeze!



Oral Curettes

Oral Curette double ended small (Feline & Canine)

Oral Curette double ended medium - large (Canine)

The two sizes of Oral Curettes (spoon shaped) are ideal for debriding the alveolus socket after tooth extraction.

D1087

Cat. No D1086



DoxiProbe

Designed by AVDC diplomates, Dr Paul Mitchell and Dr Randi Brannan, the new DoxiProbe aids in detecting and treating periodontal pockets. The probe measures pocket depth and the flat, paddle-like end helps place Doxirobe in the prepared pocket.

Cat. No D1095

Hand Instruments

Cat. No

D1070

iM3 - The Veterinary Dental Company



Model size 9 cm x 4.5 cm x 5.5 cm (3 1/2" x 1 3/4" x 2.2") Card size 16.5 cm x 13 cm (6 1/2" x 5 1/4")

Leporidae Skull Model

iM3's new Leporidae Skull Model allows you to observe the tooth and root pattern of a typical rabbit and demonstrate to your clients why a procedure is necessary and what will be involved.


Also included with the model is an education card. The card is double sided and shows the location of the nasolacrimal duct. The other side shows tooth location, name and numbering for easy identification.





Feline Clear Jaw Model

Model size $7 \text{ cm x } 5 \text{ cm x } 3 \text{ cm } (2 3/4" \times 2" \times 1 1/8")$ Card size $16.5 \text{ cm x } 13 \text{ cm } (6 1/2" \times 5 1/4")$ Included with the model is a plastic educational card showing the tooth and root location as well as the triadan numbering system for easy identification. **Cat. No** D1050

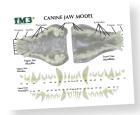




Canine Clear Jaw Model

Model size $12 \, \text{cm} \times 7 \, \text{cm} \times 5 \, \text{cm}$ (4 $3/4" \times 2 \, 3/4" \times 2"$) Card size $16.5 \, \text{cm} \times 13 \, \text{cm}$ (6 $1/2" \times 5 \, 1/4"$) Included with the model is a plastic educational card showing the tooth and root location as well as the triadan numbering system for easy identification.

Cat. No D1055







Feline and Canine Set

Set includes both the Feline and Canine models pictured above.

Cat. No D1060





Incisor Luxator

Used to aid extraction of rabbit incisors. The instrument is used to break down periodontal ligaments on the distal and mesial aspects of the incisor teeth.

Cat. No D1026

D1027



Molar Luxator

Designed for the extraction of rabbit cheek teeth. This instrument is used to break down periodontal ligaments on all four aspects of the premolar and molar teeth.

D1028

Cat. No D1035

D1030

D1031



Spatula

Enhances examination of the teeth by repositioning the tongue and cheeks. Features a light weight handle.



Cheek Dilator - X-Small

Suitable for very small mammals where the small cheek dilator is found to be too big.

Cheek Dilator - Small

Suitable for smaller mammals such as chinchillas and guinea pigs, enhancing inspection of the oral cavity.

Cheek Dilator – Large

Suitable for larger rabbits.



Cheek Dilator Long Reach Curved – Small 28 mm

Cat. No D1146

Cheek Dilator Long Reach Curved – Medium 40 mm

D1046

Cheek Dilator Long Reach Curved – Large 60 mm

D1047

Cat. No D1032

Cat. No

D1033

The long reach 40 mm cheek dilator is ideal when using long diamond burs to reduce molar teeth. The radius of the paddle provides better access and viewing as it pushes the cheeks away from the molar teeth. iM3's unique design was developed with the help of Peter Haseler B.Vet.Med. MRCVS. Past president of the British Veterinary Dental Association (BVDA) Member of BVDA and EVDS.



Rodent Wire Mouth Gag

Lightweight design with light spring action. Suitable for chinchillas, guinea pigs, rats and small rabbits. Enhances inspection of oral cavity.





D1046 and D1033 in use.

Rodent Mouth Gag

Designed by iM3 and fully autoclavable, the jaws of the new rodent mouth gag are covered in soft plastic which reduces trauma. This gag is lighter than comparable gags to reduce the weight on the animal's jaws.

The coated gags are very "kind" to the teeth and soft tissues - I definitely wouldn't go back to uncoated gags again. Your gags have a beautifully smooth screw mechanism".

Judy Rochette DVM, FAVD, Dipl AVDC





Rabbit Molar Cutters

Ideal for trimming excessively long cheek teeth before finishing with an extra long diamond bur for a smooth surface. Reducing the length with the molar cutters first decreases bur wear and possible thermal injury to the tooth. Care should be taken to avoid tooth fractures and soft tissue damage.



Cat. No D1045

www.im3vet.eu

iM3 - The Veterinary Dental Company



Cheek Teeth Extraction Forceps (Molar Teeth)

Specifically designed for the removal of premolar and molar teeth in rabbits. The forcep jaws are narrow and angled at 100 degrees to improve access to the cheek teeth.



Cat. No D1075

D1076

Cat. No D1034





D1075 in use - Lower Incisors



D1076 in use - Upper Incisors

Incisor Luxator for Labial and Lingual/Palatal Tooth Aspects

The luxators are used to cut the periodontal ligament and expand the alveolus by inserting the sharp instrument into the socket.

Both incisor luxators are needed to extract the upper and lower incisors.





8 Piece Complete Rabbit and Rodent Kit Each instrument is individually available.



Contains:	
Incisor Luxator	D1026
Molar Luxator	D1027
Spatula	D1028
Cheek Dilator - Small	D1030
Cheek Dilator - Large	D1031
Rodent Wire Mouth Gag	D1032
Rodent Mouth Gag	D1033
Cheek Teeth Extraction Forceps (Molar Teeth)	D1029

This instrument set was developed with the help of Dr David Vella BSc BVSc (Hons) Diplomate ABVP (Exotic Companion Mammals).

Cat. No

iM3 - The Veterinary Dental Company



TTMG - Table-top Mouth Gag (Rabbit/Rodent) - 28 x 16 cm

The TTMG was designed by iM3 with the help of specialists to hold the anaesthetised rabbit or rodent in the best possible position for examination and treatment of the oral cavity without assistance.

- Adjustable height stainless steel gags to suit any size rabbit or rodent.
- Adjustable table height ensures the best viewing angle of the oral cavity.
- Washable silicon pad under the patient reduces heat loss and is easy to clean.
- The complete TTMG is easy to clean and is autoclavable.
- Quality components and innovative design for ease of use.



The TTMG is also suitable for oral surgery!

The iM3 Table Top Mouth Gag can be used for a wide range of procedures, including brachycephalic airway surgery as seen on the video link below.



Dr Charles Kuntz

Specialist Surgeon

DVM, MS, MACVSc, Diplomate of the American College of Veterinary Surgeons, Registered Specialist of Small Animal Surgery, Fellow of Surgical Oncology.



Magnetic LED Light

This creative design cleverly combines a LED flexible lamp with a strong magnetic base which can be attached to tables or instrument trays using an adhesive steel disc. With a 33 cm flexible gooseneck, it can be easily adjusted to illuminate any direction or area that is needed.

The newest technology: COB LED lighting source, 3 W low power consumption, 280 lm high brightness spot lighting, nonflickering 5000 K cool white colour.

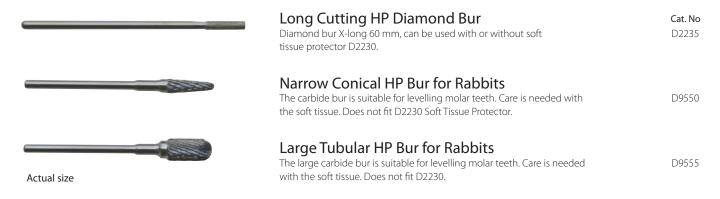
Functional power switch on the 3-metre-long USB cable with three brightness levels (OFF, 15%, 40%, 100%) and timer settings (15 minutes, 30 minutes, 1 hour). Lamp can be powered by the supplied USB power adapter (minimum 5 V 1A input), power bank or USB computer port.

TB0017



HP Burs suitable for Rabbit Dentistry

Fit any straight nose cone HP fitting.



Cat. No L7800

iM3 - The Veterinary Dental Company



Light in the mouth!

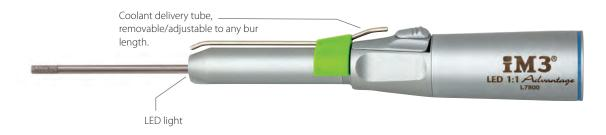
iM3 Advantage 1:1 LED Straight Nose Cone

The iM3 Advantage 1:1 LED fits any low speed motor or electric micromotor

- Self-generated LED white daylight, produced by the drive shaft of the low speed air motor or electric micromotor
- Large illumination area providing outstanding visibility
- Coolant delivery tube, supplies sterile coolant to any bur length
- Ideal for rabbit dentistry and orthopedic work
- Autoclavable
- Takes HP burs and 3/32" orthopedic drills

We purchased your LED Advantage Straight Nose Cone and the L6200 Low Speed Motor to fit our countertop dental unit. This nose cone has increased our ability to perform dental procedures on our smaller pocket pets. The LED light allows the veterinarian to easily visualize the molar teeth and the varying sizes of burs help to rapidly improve the occlusion on the cheek teeth. It has dramatically cut the time needed for these procedures. We couldn't be happier with this unit and recommend it to anyone doing pocket pet dentistry!"

Mary L. Berg BS, RLATG, RVT, VTS (Dentistry)



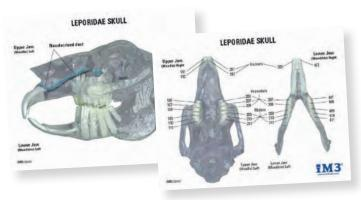
Leporidae Skull Model

iM3's new Leporidae Skull Model allows you to observe the tooth and root pattern of a typical rabbit and demonstrate to your clients why a procedure is necessary and what will be involved.

Also included with the model is an education card. The double sided card shows tooth location, names, and numbering for easy identification as well as including nasolacrimal duct location.



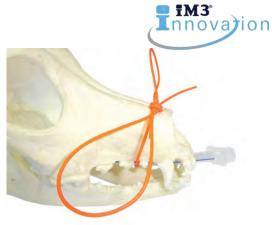




Model size 9 cm x 4.5 cm x 5.5 cm (3 1/2" x 1 3/4" x 2.2") Card size 16.5 cm x 13 cm (6 1/2" x 5 1/4")

Cat. No D1070

www.im3vet.co.uk



Tie around tube in a double loop for a firm hold:



Watch our video tutorial to learn how to tie your iM3 Endotracheal Tube Ties

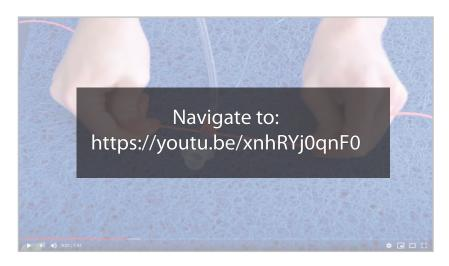
NEW iM3 Endotracheal Tube Ties

Safe for patients and dental handpieces!

Re-usable ties in 120 cm lengths for tying endotracheal tubes

- Sold in packs of 50
- Tube ties can be cut to length to suit all sizes of animals
- Vibrant, identifiable colour
- Does not bind or cling to muzzle hair
- Holds fast to the tube reducing accidental movement and potential tracheal damage
- Won't soak up blood or saliva unlike gauze, string or boot laces
- Avoids damage to the dental handpiece caused by catching gauze
- Easier to use and faster to apply and remove than gauze or other ties
- Re-usable and recyclable
- Cold sterilisation only

Always use iM3 Endotracheal Tube Ties in order to avoid accidental handpiece damage caused by gauze!







iM3 Dental Mat

The must have veterinary dental accessory, the iM3 Dental Mats have taken the world by storm.

- Drains liquids and chemicals away
- Comfort for the animal
- Surface to place instruments
- Machine washable (up to 60 °C / 120 °F)
- Re-usable and recyclable
- 40 cm x 30 cm

iM3 Dental Mat - Single iM3 Dental Mat - 5 pack Cat. No M1001 M1005

Cat. No.

SILC50

NEW iM3 Table Mat

As requested by many vets and nurses, the iM3 Dental Mat now comes in larger sizes for use on tables and as surgical underlays!

Introducing the new 60 x 60 cm mat for use on tables.







Resuscitators

- Available in small and large
- Constructed from long life PVC
- Oxygen or anaesthetic gas entry inlet
- 2 non-return valves allow you to ventilate with oxygen, anaesthetic or air
- Patient port 22 mm O.D. fits anaesthetic mask and endotracheal
- Pressure relief 20 cmH₂O ± 5 cmH₂O
- Maximum stroke rate: small 250 ml and large 900 ml

	Cat. No
Small for Dogs and Cats - 900 ml	R2001

Large for Foals and Calves - 1700 ml R2002



iM3 Anaesthetic Masks

Unbreakable, see-through low dead space anaesthetic masks. Designed in Australia by iM3. Available in five sizes with soft diaphragms.

	Cat. NO
Anaesthetic Mask - Bird/Rodent	D1940
Anaesthetic Mask - Cat	D1930
Anaesthetic Mask - Small Dog	D1920
Anaesthetic Mask - Large Dog	D1890
Anaesthetic Mask - Long Nose Dog	D1870
5 Piece Set	D1910



iM3 LED Laryngoscope

Veterinary exclusive design, specifically created for use in animals!

Cat. No LS100

Cat No.

Includes:

- iM3 LED Laryngoscope
- Feline blade
- Canine blade
- Power supply
- Charging cable

im3 innovation

iM3 Faecal Flushing Curette

Remove impacted faeces in dogs and cats using an iM3 Faecal Flushing Curette

Cat. No T3000

- Stainless steel construction, autoclavable and a proven design in practice use for over
- Reduces anaesthesia time
- 2 litre refillable fluid bag
- Gravity flow with a control valve
- Allows the optimum solution to be used
- Makes an unpleasant task easy
- Depth markings on curette

Univet HD Pro Loupes

Style

Fabio Borsani, the international award-winning designer, has created some of the most famous eyewear models for luxury brands including Luis Vuitton and Martin Margela. He designed the first sports models for Zero RH+.

All Univet glasses bear his signature.

2019 Good Design® Award winning ITA frames now supplied exclusively by iM3 in the veterinary market.

2020 Red Dot Product Design Award winner for EOS Wireless Headlight System.



Why use loupes?

Loupes facilitate detailed visualisation for improved diagnoses of dental pathologies and increased productivity in their treatment. They ergonomically improve working conditions by correcting posture, reducing eye strain and its associated problems.

Depending on the study you read, 60% to 90% of dentists have back, neck and/or shoulder pain.¹

In Ireland, people suffering from back pain take an average of 11 days off work and productivity is affected for 26 days. Good posture is a crucial work consideration to monitor and dentistry is a high risk contributing factor. ²



2.0x Galilean XS ULTRA-HD



2.5x Galilean XS ULTRA-HD



3.0x Galilean XS ULTRA-HD



3.5x Galilean XS ULTRA-HD

Protection coatings

Univet HD loupes have a built-in filter that protects your eyes from powerful glares from surgical lamps, teeth and instruments. There are also three declination angles to best suit your chosen veterinary discipline; dentistry, ophthalmology or orthopaedics.

Standard Filter Glare susceptability, affecting work field and refraction of strong light on user's eyes.



Univet Filter

Protection from powerful LED light glare on mirrors, teeth and instruments.



Field of view and depth of field

Univet Pro HD loupes are built with the highest optical quality. Every detail is carefully assessed and measured to provide perfect visual acuity and set the benchmark for high performance loupes

Univet HD loupes have a large field-of-view and depth-of-field to provide a sizeable working area that remains sharply focused, even when posture needs to be adjusted.

Their clarity refracts light accurately to the user's retina so no resolution is lost to the magnification.

Building on from this, the Pro HD lenses are chromatically and spherically aberrated. This means the distortion that occurs from magnification is minimal around the edges and the resulting colour you see when looking through the lens, is finely tuned and accurately mimics the naked eye.









Better posture

Magnification systems improve accuracy in dental and surgical procedures. Over time these systems provide ergonomic benefits because they prevent unnecessary stooping and hunching, prolonging performances in the working day as well as the whole career.



Prismatic XS ULTRA-HD



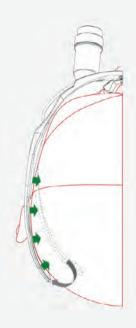
Prismatic XS ULTRA-HD

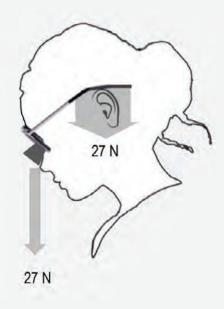


5.0x Prismatic XS ULTRA-HD

Weight distribution

Univet HD loupes have an integrated light-weight design. Every part of the loupe is designed and manufacturered by Univet for a comfortable frame that evenly distributes the weight. Unlike other loupes where most of the weight is concentrated on the nose, the weight of Univet loupes is equally balanced across the nose, head and ears thanks to a comfortable frame that hugs your head and evenly distributes the weight. This makes them extremely light to wear without discomfort on the nose during long procedures.



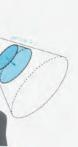


In-house prescription

More than 50% of loupe users wear glasses and to make things easier, your prescription can be built directly into your loupes so you can experience clear vision when looking through the lens and at your surroundings. Customisation is the key to good ergonomics and ordering a pair of custom loupes couldn't be easier. There are only five details we need:



- Your working distance. This the distance from your eyes, to where your hands normally lie during surgery while sitting in an upright position
- Chosen magnification
- Preferred colour
- Your eye prescription (if applicable)





Quick Loupes

Combining quality with convenience, Quick Loupes are semi-customised loupes. Available in set working distances of 350 mm or 400 mm, you can choose the range in which your pupillary distance (PD) measurement falls into. This will reduce both the cost and the wait time for your loupes to be built, and still provides the same great quality suitable PD for the ergonomic benefits of using loupes long term. All Quick Loupes come in platinum with 2.5x lenses as the recommended magnification for dentistry.



Size	PD Range Covered	Cat No.
S - 350 mm	58 - 62	QL60S35P
M - 350 mm	62 - 66	QL64M35P
L - 350 mm	66 - 70	QL68L35P
S - 400 mm	58 - 62	QL60S40P
M - 400 mm	62 - 66	QL64M40P
L - 400 mm	66 - 70	QL68L40P

Custom Loupes



Custom Loupes are available in three colours, magnification available from 2.0x – 5.0x and working distances of 300, 350, 400, 450 and 500 mm. This large range of customisation, coupled with your prescription lens if required, offers a pair of loupes for every veterinary discipline from dentistry to ophthalmology.

Please contact your local sales representative for ordering or more information.



"Larger field of view than my previous loupes which made only 0.5".

"Fitting process was the best I've ever experienced".

"Crisp detail and perfect precision".

"Very ergonomic, light frame".

"Great headlight that is superior to others I have used".

essories

iM3 - The Veterinary Dental Company

- Illumination provides a clear field.
- Eliminates shadows cast by overhead lights.
- Reduces eye strain caused when trying to focus in poorly lit spaces.
- Reduces the chances of missed pathology.
- Blue light compliance.



Headlights



EOS 2.0

Cat. No KKA006218

Compact and lightweight design combined with high performance lighting.

- 35.000 lux at 35 cm
- Battery life: > 8 hours
- Weight: 11 g
- Includes: Universal magnetic adaptor and composite filter (UV 525)



KKA138118



- 38.000 lux at 35 cm
- Battery life: 140 minutes
- Weight: 36 g
- Includes: Universal magnetic adaptor and composite filter (UV 525)





TOUCH CONTROL



SAVE BATTERY



Magnetic adaptor for model ITA

KZ41718

Please note: when ordering one of the lights with Univet HD Loupes, please add an ITA magnetic adapter

Universal Adjustable Loupes



A powerful pair of loupes that will help improve your visualization, performance and the efficacy of your work in practice.

Our universal loupes have adjustable interpupilary distance making them ideal for practices who wish to share loupes between multiple practitioners.

Includes:

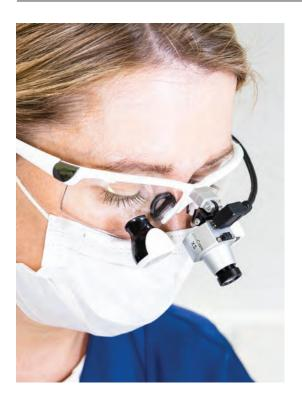
- Protective case
- Adjustable flip down loupes
- 2.5x magnification
- Lens covers to protect from dust and abrasions
- Grip-flip to flip the lenses during work
- Lens cleaning cloth
- Adjustment screwdriver
- 12 month warranty

	Cat. No
Universal Adjustable Loupes 2.5 XS Working Length - 200 mm to 300 mm	BSLXS1
Universal Adjustable Loupes 2.5 S Working Length - 280 mm to 380 mm	BSLS2
Universal Adjustable Loupes 2.5 R Working Length - 360 mm to 460 mm	BSLR3
Universal Adjustable Loupes 2.5 L Working Length - 440 mm to 540 mm	BSLL4
Universal Adjustable Loupes 2.5 XL Working Length - 500 mm to 600 mm	BSLXL5



Universal LED Head Lamp

High intensity light with battery pack 6,000K cool white light 2W LED bulb Up to 8 hours battery life Cat. No BATLT6









vetCam

vetCam - Dental Education Cameras

Videos help veterinarians provide modern, high-quality, customeroriented health and medical care to animals.

vetCam offers a fully integrated platform that includes hardware, software, and a cloud service for storing and sharing video content online.

vetCam enables an enhanced and seamless workflow for taking pictures and videos without interrupting treatment processes. It is the most comprehensive way to record, store, review, and share cases - from treatments to off clinic treatment plans. vetCam can also be used to share preventive and proactive instructions with owners of animal patients.

Video also plays an important part of veterinary education today by facilitating the presentation of cases, the sharing of ideas, and demonstration of techniques to students or colleagues in seminars, events, universities and training courses.

Cat. No SMCS251

smartCam - 4k Camera

Our first 4K auto focus camera is designed for optimal light mount performance. The fast auto focus and pristine image quality with a Sony IMX415 sensor allows for even easier operation. The smartCam is a great choice for high level documentation, communication, and live streaming for communication and educational cases.

- The only medical 4K light mounted auto focus camera
- Retrofits to most lights on the market
- Always ready to use
- Hands free operation, USB Connection
- 4K / 1080p / 720p @ 30 fps; 8.3 MP photos

microCam XS - 1080p Camera

MCCX253

So light, you can barely feel it. Futudent's tiny new entry-level loupe mounted camera for education and learning is easy to use for all day basic imaging needs.

- The smallest and lightest medical Full HD loupe camera
- Only 11 grams
- Optimized for loupe mounted POV (point of view) filming
- Optional customized light adapter
- USB connector
- 1080p / 720p @ 30 fps; 2 MP photos

proCam XS - 4k Camera

PRCX252

A miniature size camera with giant 4K features for loupe or light mounting. The proCam XS is half the size of the previous generation and boasts a Sony IMX 415 sensor for pristine video and still images, weighs only 14 grams, with manual focus to ensure 100% clarity when working loupe mounted.

- Medical 4K miniature loupe camera
- Only 14 grams
- Mounts to most loupes and lights (optional attachments)
- Optional customized light adapter
- USB connection
- 4K / 1080p / 720p @ 30 fps; 8.3 MP photos

www.im3vet.eu

iM3 - The Veterinary Dental Company





iM3 iC Plaque, 72/pk

Cat. No H1001

The iM3 iC Plaque Indicating Swabs are quick and easy to use. They show when plaque is present on teeth. Simply roll the swab gently across the teeth at the gum edge and the plaque stains pink to indicate germ-filled layers on the teeth. This is a visible sign of periodontal disease that's easy for your client to see.

- Plaque is the cause of periodontal disease
- IC Plaque highlights where plaque is present you will be surprised by how much there is!
- Helps to paint a picture of the animal's oral health for the owner
- Saves time when used during scaling, by first showing the plaque and then ensuring
 it has all been removed
- Will increase dental procedures within the clinic
- Quick and easy to use
- Excellent training tool
- Convenient dispenser box





CLS Solution 250 ml Concentrate

CLS is a uniquely formulated, spearmint scented, dental solution designed to reduce bur cutting time and mask mouth odours. CLS contains chlorhexidine and can be used in the water supply of any dental machine or ultrasonic scaler. When used at the correct dilution with distilled water, CLS is guaranteed not to block the water lines or coolant system. Easy to mix - just add distilled water to make one litre of working solution.

Important Note:

Products containing chlorhexidine may cause edema with prolonged oral use. Pack the back of the throat to minimise this risk.

CLS Solution 250 ml Concentrate - single

Cat. No C3150

CLS Solution 250 ml Concentrate - 6 pack

C3150-6



Sterile Suction Tube and Handpiece

Cat. No \$260010

iM3 has developed a unique pre-sterilised Yankauer suction set. The handpiece and 150 cm (60") long suction tubing is complete and ready to use for sterile surgical/dental procedures.

Remove the existing dental suction tube (cream in colour) from your iM3 dental machine. Open the new sterile suction pack and simply push the new sterile suction tube onto your iM3 dental machine.

Operate the suction using the suction foot pedal on your dental machine. Sold in a packs of 10 (sterile suction sets).

Consumables

iM3 - The Veterinary Dental Company



iM3 Rock & Roll Oscillating Disposable Prophy Angle 100 pieces

Cat. No L7466

The iM3 Rock and Roll (R&R) prophy angles are ready to use, complete with soft rubber prophy cups. The R&R's are pre-lubricated and iM3's unique blue colour is your guarantee of the prophy angle lasting a complete procedure. Traditional prophy angles spin 360°, wind muzzle hair and generate excessive heat. The 60° reciprocating "back and forth" action of the prophy cup prevents the animal's muzzle hair from being tangled and allows the cup to have continuous contact and pressure on the tooth surface. The reciprocating action also reduces heat and friction on the tooth.

Guaranteed not to catch hair or whiskers! Also reduces heat/friction





iM3 Twister Disposable Prophy Angle 100 pieces

The new iM3 Twister Disposable Prophy Angles are supplied with a soft ribbed and webbed latex-free cup. These premium quality, individually packed, prophy angles are designed with unique gearing for ultimate smoothness. Guaranteed not to dislodge the cup during use, the cup rotates 360° during use. Single use only.





iM3 Twister Disposable Snap-on Prophy Cups 100 pieces

iM3 replacement disposable snap-on prophy cups. The soft grey cups are latex free and designed to be single use only.

RA Mandrel for Snap-on Prophy Cups - 6 pack

MAND06



iM3 iClean Prophy Paste

iClean R&R Prophy Paste as been specially formulated for use with iM3 Rock & Roll Oscillating Disposable Prophy Angles. The oscillating action requires a slightly coarser paste than conventional polishing heads. Convenient to use, individual cups help reduce cross contamination and minimise the transfer of viruses between animals. Won't splatter and does not contain flavour oils or fluoride. Packaged in a convenient bag of 100 individual units and one finger holder supplied.

iClean R&R Prophy Paste, medium grit, no fluoride Bag of 100 x 2 g individual units and one finger holder

Additional Finger Holders available - L7701

Cat. No L7510



iM3 iClean Prophy Paste, 255 g tub

A fine grit prophy paste with fluoride and fruit flavour (smells like bubble gum) that has been specially formulated for use in animals. Suitable for all polishing cups.

Adequate dental polishing is a must!

iClean Prophy Paste with fluoride, fine grit, fruit flavour 255 g (9 oz) tub

Aspir-Guard Throat Packs

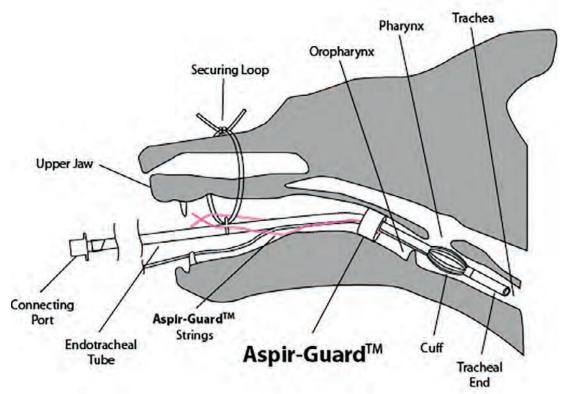


Aspir-Guard prevents fluids and dental debris from being accidentally aspirated during a routine dental procedure.

Numerous publications and textbooks state that the standard of care requires the use of a material to block the oropharynx from accidental aspiration of fluids that accumulate during every dental procedure.

Aspir-Guard is a dehydrated PVA donut-shaped guard that when rehydrated, has a soft gentle sponge-like feel. The rehydrated Aspir-Guard is placed over the distal end of the ET tube prior to intubation. The attached strings are used to fasten the Aspir-Guard to the anaesthetic tie used to secure the ET tube to the patient.

After the patient is intubated, the Aspir-Guard is moved into place to block the oropharynx from fluid aspiration. Once the procedure is finished, the Aspir-Guard is gently removed together with the ET tube.





Aspir-Guard Large - 3 Pieces Thickness: 30 mm. Diameter: 50 mm. Hole Size: 12 mm, fits tubes 9.0-10.0 mm ID

Aspir-Guard Medium - 3 Pieces
Thickness: 25 mm. Diameter: 40 mm.

Hole Size: 9 mm, fits tubes 6.5-8.0 mm ID

Aspir-Guard Small - 3 Pieces Thickness: 20 mm. Diameter: 30 mm. Hole Size: 6 mm, fits tubes 3.5-6.0 mm ID

Aspir-Guard - 9 Piece Pack Set of all 3 of the above sizes, 3 of each.

Cat. No

AGL30PK

AGM26PK

AGS23PK

AGA33PK

nsumables

iM3 - The Veterinary Dental Company



Surgical Blades

Single-use blades, sterilized using gamma radiation 25KGY Made from carbon steel

Box of 100 individually wrapped blades

For use with iM3 Scalpel Blade Holder - T1400

	Cat. No
Surgical Blades - Size 11 Box of 100	SCP11Z
Surgical Blades - Size 12 Box of 100	SCP12X
Surgical Blades - Size 15C Box of 100	SCP15C





Size 15C



Scalpel Blade Holder

T1400



CaviCide

CaviCide is a convenient, ready-to-use, intermediate-level disinfectant which is effective against TB, HBV, HCV, HIV, viruses (hydrophilic and lipophilic), bacteria (including MRSA and VRE) and fungi. It can be used in all areas of the facility including ICU, operating rooms, isolation rooms, patient care areas and laboratories. When used as directed, it will also effectively clean and decontaminate critical and semi-critical instrumentation. CaviCide does the job of three products, thus saving money by reducing repetitive inventory and time.

CaviCide is for use on hard non-porous surfaces. It is perfect for cleaning and decontamination of environmental and medical device surfaces.

Certified for Veterinary Use.

	Cat. No
CaviCide 5 Litre Tank	CAVI5L
CaviCide Pump for 5 Litre tank	CAVIPM



CaviCide 700ml incl pump (single)
CaviCide 700 ml incl pump (15 bottles)

CAVICS CAVIC7

iM3 Airgid

Airgid is a gelatin sponge containing colloidal silver that can be used to prevent wound infection and post-extraction bleeding. Unlike pure gelatin sponges, the presence of silver helps to provide antibacterial activity during the entire absorption time.

- Prompt surgical haemostasis
- Coagulum support
- Broad antibacterial effect
- Complete resorption



Indication

Haemostatic Gelatin Collagen Sponges with Silver.

Benefits

Prompt achievement and maintenance of surgical haemostasis is essential for successful wound healing. Normal healing is initiated by the formation of a coagulum that closes the wound. If the coagulum is not formed or if it is destroyed or lost, healing is disturbed.

Using Airgid promotes the formation of and reduces the risk to the blood coagulum so that productive healing can begin.

How it works

Airgid works to prevent wound infection as well as control primary, reactionary and secondary post-extraction bleeding.

When applied, an Airgid sponge can absorb more than its own weight in blood, reducing the 'dead space' of the wound and stabilising the blood coagulum. This is the first step in gaining haemostasis. Primary haemorrhage is arrested as the Airgid fits snuggly into the cavity. Reactionary haemorrhage is deterred as the close-fitting Airgid prevents gaps and secondary cavities from forming when the blood coagulum contracts.

Argid helps to prevent secondary haemorrhage which is usually caused by infection and can occur up to fourteen days post-surgery. The silver ions of the colloidal silver, which is bound to the gelatin sponge, are activated and as they are highly responsive to the moist environment, they readily reduce the presence of bacteria at the site. As the sponge is resorbed, the silver continues to be released extending the antibacterial effect, preventing infection and further promoting healing. Local delivery of the silver directly at the intended site of action means less systemic circulation and reduced risk of systemic side-effects.

How to use Airgid

Once the tooth has been extracted and the site has filled with blood, dry Airgid is applied into the wound. Airgid can be cut to size to fit snuggly but should not be compressed.

The sponge will fill with blood and at once works to encourage the formation of blood coagulum and stop bleeding. There is no need for further irrigation as the placement of Airgid stands as treatment of the alveolus. If required, the wound can now be sutured with Airgid in place.



Extraction site of tooth 209.



Extraction site filled with Airgid before suture closure.

These newly designed haemostatic sponges are the perfect size for equine dental use and over the past three months we have used them in a number of cheek tooth, incisor and canine alveoli. Placing these immediately post extraction now forms part of our standard procedure for alveolar socket management and so far we have received excellent feedback from referral clinicians re-examining sockets at a later date."

Chris Pearce,

equine dental specialist and director at EDC Ltd



Extraction site in an equine patient.

have used the 20mm³ Airgid sponges on several occasions to pack the alveolus following tooth extraction. I am very pleased with the degree of granulation and lack of unpleasant odour at follow up, compared to other packing methods. I also like the fact that they are dissolvable, so their is no concern about them being placed right at the apex where packing might be difficult to retrieve. Additionally, their size is very convenient for equine use"

> Sam Baker BVSc CertAVP(ED) MRCVS.

> > Cat. No

AIR10

AIR20



iM3 Airgid Small 10 x 10 x 10 mm - 20 pieces

Single container consisting of 20 pieces of iM3 Airgid



iM3 Airgid Large 20 x 20 x 20 mm - 20 pieces

Single container consisting of 20 pieces of iM3 Airgid



Roeko Gelatamp 14 x 7 x 7 mm - 20 pieces

Single box consisting of 20 pieces of Roeko Gelatamp

GELAMP

Synergy - Pure Synthetic Bone Graft



Effective Bone Graft Substitute

Perfect for dental applications. Ideal auto or allograft extender.

Radiodense

Clearly evident on radiographic images, allowing visualization of bone graft placement.

Affordable

The price conscious solution for periodontal or orthopedic bone void filling.

Innovative, Convenient Packaging



Synergy is an advanced biosynthetic bone graft comprised of calcium phosphates that occur naturally in real bone. It is a biphasic combination of β -Tricalcium Phosphate (β -TCP) and Hydroxyapatite (HA).

Advanced Formulation - Biphasic Synergy is composed of biocompatible β -TCP and HA 1 sintered together. The ratio is optimized for swift transformation into new bone throughout the graft.

- 85% resorbable β -TCP
- 15% structurally stable HA

Balanced Remodelling - Synergy works with the body in 2 integrated phases:

Phase 1: β-TCP simultaneously resorbs as new bone is formed², remodeling throughout the graft

Phase 2: HA microparticles slowly resorb, providing an osteoconductive scaffold

Cancellous-like, Osteoconductive Morphology - Synergy's structure is the architectural equivalent of cancellous bone.

- Interconnected porous structure encourages stem cell migration, proliferation and differentiation into osteoblasts²
- Provides for an adequate flow of nutrients to enhance new bone formation³

These intelligent bioactive materials have the proven ability to stimulate bone formation. The β -TCP quickly releases calcium ions that cause clotting and release of platelet-derived growth factors. This cascade of mineral release and blood clotting provides the perfect environment for stimulation of bone healing.

The cancellous-like porosity and surface structure encourage inward cell migration. As the β -TCP resorbs more space is created to support angiogenesis and bone formation 1. The micro particles of HA provide a more long lasting osteoconductive structure.

Indications:

- Filling, bridging and/or reconstruction of non weight-bearing bony defects.
- Void filling / Extraction sites
- Periodontal pockets / Other bone loss
- Fracture repair
- Cysts / Other osseous defects

Reference

- 1. Farina et al., In vivo behaviour of two different biphasic ceramic implanted in mandibular bone of dogs. J Mater Sci: Mater Med 19:1565-1573, 2008
- 2. Spivak JM, Hasharoni A. Use of hydroxyapatite in spine surgery. Eur Spine J. 10: S197-S204, 2001
- 3. Habibovic P, de Groot K. Osteoinductive biomaterials –properties and relevance in bone repair. J Tissue Eng Regen Med. 1: 25-32, 2007
- 4. Daculsi et al., Transformation of biphasic calcium phosphate ceramics in vivo: ultrastructural and physicochemical characterization. J Bio Mat Res 23:883-94,1989

Cat. No SD8X05CC



Osteoallograft® Periomix® 125 – 710 micron particle size

Osteoallograft Periomix consists of osteoinductive Demineralized Bone Matrix (DBM) and osteoconductive cancellous chips.

Used for:

- Tooth extractions
- Furcation defects
- Bone loss
- Mandibular fractures

Osteoallograft® Periomix® - 0.3 cc	Cat. No CBPFD03
Osteoallograft® Periomix® - 0.5 cc	CBPFD05
Osteoallograft® Periomix® - 3 cc	CBPFD30



Fortigen[™]-P Bone Graft

Augmented Allograft with Engineered Surface Modifications

Cat. No FORTPFD1

125 – 710 micron particle size

Osteoinductive ENHANCED to levels similar to BMP-2. Highest osteoinductivity of any bone-based graft material. Robust bone healing.

For use:

- In orthopaedic or dental cases
- Anywhere graft is indicated



Ossiflex

Thin, flexible, demineralised bone sheets, used for:

- Guided tissue regeneration
- Fracture wrapping
- Retaining particulate graft
- Cranio-maxillofacial repairs
- Oronasal fistulae
- Cleft palates
- Craniotomies, other neurosurgical procedures, and more

Specialty Bone Grafts can be trimmed and shaped in the operating room to fit your individual patient's needs.

	Cat. No
Ossiflex - Size 2 - 1.0 x 1.5 cm	CBOXFD2
Ossiflex - Size 3 - 1.5 x 2.0 cm	CBOXFD3
Ossiflex - Size 4 - 2.0 x 3.0 cm	CBOXFD4



1M3®STRAW

NEW Sterilizing iM3 Straw

For use in dental unit coolant bottles

The treatment you trust, the convenience you count on

Simple

- Compatible with any size dental bottle*
- Installation only takes a minute with the new Luer Lock fitting
- For use with distilled water

Powerful

- Built-in shock treatment
- Internal pre-treatment reduces impurities in water

Reliable

- Significantly reduces human error
- Continuous disinfection for 365 days
- Includes a Luer Lock fitting to prevent incorrect installations

- Non-toxic and non-corrosive
- Does not adversely affect composite bond strength
- Meets BMP compliance and does not contain oxidizers such as iodine or chlorine, which have been shown to release mercury into dental waste water

For Veterinary Use Only

Safe, Simple, Sterile

The Bacteria Problem

Biofilm is made up of odour-causing bacterial colonies that adhere to the internal plumbing walls in dental units. If not properly treated, all waterlines and valves become coated with this bacteria that grows exponentially at room temperature and contaminates the water. The result is unpleasant odours and unsafe water.



Cat. No PS001



Continuous delivery of clean, safe water for one year. A safe to use, safe to handle, self-contained system. Saves time and cost!

iM3 Straw - Maintenance Schedule

Daily

Leave full water bottle on the dental unit with water in the lines at the end of the day.
 The Straw releases residual disinfectant that is designed to be continually present in the bottle and the lines.

Weekly (or to follow the weekend)

- Remove bottle(s) and top off the water.
- Ensure the Luer Lock fitting is pushed completely into the pick-up tube and threaded tightly into the Straw. Improper removal of the bottle from the unit can unseat the Luer Lock.

Monthly

- We recommend the bottle be cleaned once a month.
- If using an ultrasonic scaler, run the ultrasonic scaler for sixty seconds. Due to the
 infrequent use of a scaler and the minute amount of water used, the water inside the
 water line may experience longer periods of stagnation.

Yearly

 Replace Straw with a new iM3 Straw and follow shock treatment protocol written in the Straw directions.





NEW iM3 Straw Ex

Now you can have all the great benefits of the iM3 Straw in a cartridge for use with external water. Introducing the new iM3 Straw Ex and Fitting Kit (each sold separately). Simply connect both ends of the fitting bracket to your water line and attach the iM3 Straw Ex cartridge.

Works great on iM3 Pro S and other dental units that have external water lines. Also works as a smart solution for non-iM3 dental units that don't use standard water bottles and therefore cannot work with the iM3 Straw (PS001).

Note: While we expect you to get long lasting protection, the longevity of the iM3 Straw Ex is affected by both the quality and volume of water that passes through it.

For Veterinary Use Only

iM3 Straw Ex Cartridge iM3 Straw Ex Fitting Kit

Cat. No PS102 PS1KT







22 mm long







Ouick Guide for iM3 Burs

Friction Grip (FG) Burs

Normally used in high speed handpieces. FG burs have a "rounded end" and fit all standard high speed handpieces. Maximum speed 400,000 rpm.

Right Angle (RA) Burs

Have a 22 mm long shank and a small notch at the end of the shank for locking the bur in place. These burs are commonly used in electric micromotors and low speed air driven handpieces. 20,000 - 30,000 RPM. Please note that these burs do not fit into iM3 high speed handpieces.

Friction Grip (FG) Surgical Length Burs

These burs are 25 mm long and suitable for use in LED Advantage high speed handpieces. The extra length provides greater access in larger mouths.

Round Burs

Round burs are used for removing bone and drilling holes.

Crosscut Taper Fissure Burs

These burs are used for sectioning teeth.

HP Burs

These burs are suitable for rabbit dentistry and orthopaedics. HP bur shanks are 44.5 mm long, providing the extra length needed for use in large companion or domestic animals and exotic animals. HP burs are used in the low speed handpiece fitted with a 1:1 straight nose cone. These large burs can drill through thick bone for surgical, orthopaedic and endodontic work.

iM3 recommends disposing of dental burs between each patient to reduce turbine wear of the high speed handpiece.










FG Crosscut Taper Fissure Bur



FG Surgical Length Bur

iM3 Dental Bur - Essentials

Friction grip (FG) burs are normally used in high speed handpieces. iM3 recommends disposing of burs between each patient to reduce turbine wear of the high speed handpiece.



FG Round Bur

Pack of 5 autoclavable burs. For removing bone and drilling holes.

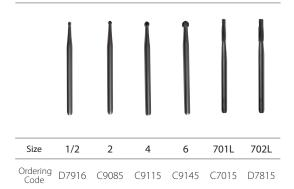
iM3 recommends size 2 & 4 for cats and small dogs and size 4 & 6 for larger dogs.



FG Crosscut Taper Fissure Bur

Pack of 5 autoclavable burs. For sectioning teeth.

iM3 recommends size 699 & 701L for cats and small dogs and size 702L for larger dogs.



FG Surgical Length Burs

Pack of 5 autoclavable burs.

The extra length provides greater access in large mouths.

Surgical length burs are 25 mm long and not suitable for all highspeed handpieces and may void the warranty.

Please check the technical data for the handpiece you use or consult iM3 on the use of Surgical burs.



iM3 FG Diamond Bur Set - 5 Pieces

iM3 medium grit (blue band) diamond bur set featuring precision European made diamond burs. Suitable for use in any high speed dental handpiece.

The set consists of one each of sizes 4, 6 and 8 plain round burs, one round end taper bur and one football bur.

All iM3 diamond burs are available individually in a pack of five. See order codes below.

Cat. No D7560

Complete Tungsten Carbide Bur Range from iM3

		Hand Circu	Continue	Friction G	irip for High Speed H	landpieces	SW Handpieces
Bur	Туре	Head Size (0.1 mm)	Cutting Length (mm)	FG Feline (16 mm)	FG Standard (19 mm)	FG Surgical (25 mm)	RA / Latch (22 mm)
	1/4	005	-	D7910	D7911	D7915	C9091
	1/2	006	-	D7909	D7912	D7916	C9092
	1	008	-		C9050		C9093
	2	010	-	D7908	C9080	C9085	C9095
Round	3	012	-				C9096
/ Rose	4	014	-	D7920	C9110	C9115	C9100
	5	016	-				C9097
	6	018		D7907	C9140	C9145	C9160
	8	023	-	D7930	C9142	D7935	C9094
	699	009	4.2		D8012		
	700	010	4.2	C9001	D8013	D8015	C9098
	701	012	4.2	C9002	C9320	D8016	C9330
Cross-cut Fissure	701L	012	6.0		C7010	C7015	
Taper	702	016	4.4		C9350		C9390
	702L	016	6.0		D7810	D7815	
	703	021	4.8		C7030	2,0.3	
	703L	021	7.5		C4450		
	556	009	4.2		C9279	C9275	
	557	010	4.2		C9280	C)2/3	C9290
Cross-cut Fissure	557L	010	6.0		C9278		C3230
Cross cat rissare	558	012	4.2		C9250	C9255	
	559	014	4.4		C9300	C)233	
	169	009	4.2		D8011		
	169L	009	5.2		D8006	D8014	
Fissure Taper	170L	010	6.0		D8009	C9089	
rissure taper	171L	012	6.0		D8009	C 900 9	
	171L	016	6.0		D8007		
Round End Xcut	1701	012	4.2		D7949		
Fissure Taper	1701	016	4.4		D7950		
Round End Xcut	1557	010	4.2		D7930	D7801	
Fissure	1558	010	4.2			D7801	
Round End Fiss.	1158	012	4.2		D7800	D/00Z	
NOUTIU ETIU FISS.	33 1/2	006	0.5	D7940	C9229	D7803	
Inverted Cone	35 1/2	010	1.1	D7940	C9230	D/603	
inverted Cone	37	014	1.4		C9231		D7830
	329	006			D8329		D/630
			1.2				
Pear	330 331	008	1.6 1.7		C9440 D8331		
	331 332L				D8331		
		012	4.2				
	333L	014	4.4		D8333		D7050
	Arkansas Flame	025	7.0		D7851		D7850
041	Metal Cutter 557E	010	4.2		D8557		
Others	Flame 7903	012	3.6		D8010		Dosso
	Lindemann 166	021	10.0		Docto		D8559
	Lindemann 162	016	9.0		D8558		



Round / Rose



Cross-cut Fissure Taper



Cross-cut Fissure Taper L



Cross-cut Fissure



Cross-cut Fissure L



Fissure Taper



Fissure Taper L



er L Flame / Fluted



Round End Xcut Fiss Taper



Round End Xcut Fissure



Round End Fissure



Inverted Cone



Pear



Metal Cutter



Arkansas Flame



Lindemann

Cat. No D7500

D7505

Cat. No D7540

iM3 - The Veterinary Dental Company



Autoclavable Bur Holders

FG Bur Holder

Autoclavable aluminium bur holder for 15 FG burs.

FG and RA Bur Holder

Autoclavable aluminium bur holder for 10 FG burs and 5 RA burs.

The iM3 bur holders are designed so that the burs will not fall out when turned upside down.

(Burs not included).





HP Bur Kit

HP bur shanks are 44.5 mm long, providing the extra length needed for use in large companion or domestic animals and exotic animals. HP burs are used in the low speed handpiece fitted with a 1:1 straight nose cone.

D7520 RA Bur Kit

These right angle burs have a 22 mm long shank and a small notch at the end of the shank for locking the bur in place.



Flame	014	018	023
Ordering Code	D7556	D7557	D7558

iM3 Gingivectomy Burs

For controlled removal of gingival tissue to restore normal sulcus depth in cases of gingival hyperplasia. Ideal for gentle contouring to reshape the gingival margin. Friction Grip for High Speed Handpiece.

iM3 Gingivectomy Burs FG - Flame Set - 3 Pack

The pointed tip gives greater access to interproximal spaces.

Cat.	No
D7:	552



Egg	014	018	023	
Ordering Code	D7553	D7554	D7555	

iM3 Gingivectomy Burs FG - Egg Set - 3 Pack

Rounded tips work best around the labial, buccal and lingual surfaces of the tooth.

D7551

TT250




This specialized bur features a ceramic tip that helps reduce bleeding during soft tissue procedures such as gingival contouring, uncovering implant sites, exposing deep cervical caries and other clinical situations that require reshaping or removal of soft tissue. Using soft tissue trimming burs allows you to work on soft tissues the same way you work on enamel and dentin, expanding your handpiece to even more clinical tasks.



Diamond Burs from iM3

Precision European-made diamond burs.



Complete Diamond Bur Range from iM3

	Bur Type	Head Size (0.1 mm)	Cutting Length (mm)	FG Standard (19 mm)	SW Handpieces RA / Latch (22 mm)
	Round 2 - Medium Grit	010	-		D702R
	Round 4 - Medium Grit	014	-	D7040	D704R
	Round 6 - Medium Grit	018	-	D7060	D706R
	Round 8 - Medium Grit	023	-	D7080	
	Taper - Medium Grit	014	8.0	D7091	
	Flat End Cylinder - Medium Grit	016	8.0	C9400	
	Flame Safe End 8861 - Fine Grit	012	6.0	D7820	
	Flame 862 014 - Fine Grit	014	8.0	D7964	
	Flame 862 012 - Ultra Fine Grit	012	8.0	D7965	
Diamond Burs	Egg 379 016 - Fine Grit	016	3.4	D7968	
Diamond burs	Egg 379 023 - Medium Grit	023	4.2	D8379	
	Egg 379 023 - Rough Grit	023	4.2	D7967	
	Football 023 - Medium Grit	023	5.0	D7095	
	Football 016 - Extra Fine Grit	016	3.5	D7960	
	Inverted Cone 805 - Medium Grit	014	1.2	D7961	
	Pear 830L - Medium Grit	014	5.0	D7962	
	Conical Round 855 - Fine Grit	014	6.0	D7963	
	Torpedo 879K - Fine Grit	016	10.0	D7966	
	Conical Pointed 859 - Medium Grit	018	10.0	D7969	
	Round End Taper 856L - Medium Grit	018	10.0	D7971	



Diamond Discs and Mandrels

Cat. No

iM3 Diamond discs come in two different sizes and are coated on both sides in a fine grit for a variety of procedures. We provide mandrels for RA Contra Angles as well as HP Straight Nose Cones.

22 mm Diamond Disc

D2204

Our larger Diamond Disc is preferred for rabbit and rodent dentistry and when used on an HP Mandrel is compatible with our Soft Tissue Safety Shield. This disc comes without a mandrel and should be paired with either the RA or HP Mandrels below.



22 mm



19 mm Diamond Disc

D2201

This new smaller Diamond Disc has a thickness of 0.4 mm giving it greater rigidity. This disc comes without a mandrel and should be paired with either the RA or HP Mandrels below.

19 mm

RA Mandrel for Diamond Disc

HP Mandrel for Diamond Disc

D2202

D2203



Conical Carbide / Acrylic Burs

Cat. No

RA Contra-angle burs. Available in 3 sizes. Sold as singles.

RA Conical Carbide - Small - Single	C7911
RA Conical Carbide - Large - Single	C7922
RA Conical Carbide - Long - Single	C7933



D7970



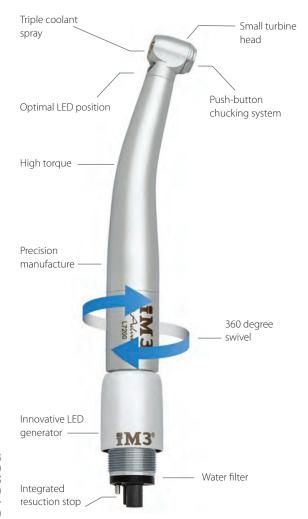
Why iM3 LED light?

With a colour temperature of 5,500 K the iM3 Advantage LED hand piece produces a radiation spectrum that corresponds to daylight. The high colour rendering index (CRI 90) of the LED enables relaxed work thanks to daylight quality light and provides exceptional reproduction of natural colours and clear colour contrasts in the mouth.

Reliable - Efficient - Precise - iM3 Advantage

Excellent ergonomics

Fatigue-free working thanks to easy 360° rotation of the turbine on the coupling, low overall weight and slender design. Unique handpiece design allows component replacement on site by the user.



iM3 Advantage Swivel LED High Speed Handpiece

Cat. No L7300

All the advantages of the iM3 LED handpieces, now with a new Mldi head to provide greater access in small mouths!

- Self-generating LED illumination, no electricity just needs air
- Daylight quality bright white light, unlike yellow fibre optic
- Largest illumination area of any dental handpiece
- Patented turbine design eliminates bacterial/viral suck back
- Autoclavable
- Triple spray coolant outlet for effective bur cooling
- One-year complete handpiece warranty including the turbine and chuck mechanism
- Swivel handpiece reduces fatigue and removes handpiece tension on the operator's wrist
- 360° swivel with quick release coupling housing the LED generator
- Fits all air driven dental machines with four hole connection

The L7300 includes the L2700 handpiece and the L7400 swivel coupling



"... it seems like such a simple concept, but one that significantly reduces the need to torque your wrist or constantly re-position the handpiece to achieve the appropriate angle of approach to a tooth. It also helps reduce the pull of the weight of the cord on your wrist..."

Lina N. Mohamed, DVM Interbay Veterinary Hospital Seattle, WA



Simple bur changing Easy operation of the push button or with the iM3 yellow iPush tool



Precision cooling The triple spray cools the treatment site from all sides



Patented hygenic head system Prevents aerosol particles from being sucked into the turbine



Replaceable water filter Prevents dirt particles from entering the turbine

iM3 Advantage Swivel LED High Speed Handpiece

Cat. No L7200

Ideal low-cost option for clinics who want multiple LED handpieces. This handpiece is powered by the L7400 LED swivel coupling (sold separately).



iM3 Advantage Swivel LED High Speed Coupling



Cat. No 17400

Self-generating LED coupling allows the use of LED handpieces on dental machines without light. No wires required just air from the dental machine

Advantage handpiece + LED coupling with generator = independent light. The integration of a generator in the swivel coupling (L7400) gives you a low-cost option of having multiple LED handpieces (L7200). Autoclavable up to 135 ℃



iM3 Advantage non-LED High Speed Handpiece

Cat. No I 7100

- Triple Coolant outlet for optimal bur cooling
- Push button bur changing
- Patented turbine design eliminates bacterial/viral suck back
- Replaceable water filter prevents dirt particles from entering turbine
- Autoclavable
- Supplied with yellow iPush tool for easy bur changing

One year complete handpiece warranty. Longest turbine and chuck warranty in the industry!



Feline LED High Speed Handpiece Small head for Feline

Cat. No L8015

L8010



- LED light
- Single coolant spray
- Works with Advantage swivel coupling L7400
- Only for use with Feline Length FG burs
- Autoclavable

45° LED High Speed Handpiece

This handpiece possesses a unique 45° angled head specially designed to access hard-to-reach areas for sectioning and extraction of the most caudal and other impacted teeth

- LED light
- Triple coolant spray
- Works with Advantage swivel coupling L7400
- Only for use with Surgical Length FG burs
- Autoclavable



www.im3vet.co.uk



iM3 Advantage Low Speed Motor

Advantage Low Speed Motor is ergonomically designed to be more user friendly. The motor is light weight and shorter than conventional low speed motors. Maximum speed 25,000 rpm.

- Complete one-year warranty, including turbine
- The LS motor will fit any four-hole connection
- Forward only
- Autoclavable







iM3 4:1 Advantage Straight Nose Cone

- Reduces the polishing speed
- Simply push on Rock & Roll Oscillating Prophy Angle, no chuck ring required
- Fits any low speed motor
- Autoclavable, one-year warranty





Internal Water Forward & Reverse Low Speed Motor

Cat. No L2010

L6980

- Standard four-hole connection
- Internal water supply when connected to a dental machine with LS water
- Suitable for running contra-angle and straight handpieces with internal water
- Forward/reverse and speed adjustable
- Autoclavable 135 ℃



External Water Forward & Reverse Low Speed Motor L2011

- Standard four-hole connection
- Provides external water supply when connected to a dental machine with LS water
- Suitable for running contra-angle and straight handpieces with external water
- Forward/reverse and speed adjustable
- Autoclavable 135 °C




iM3 Forward & Reverse Low Speed Motor

- Standard four-hole connection
- Forward/reverse and speed adjustable
- No water supply
- Autoclavable 135 °C

andpieces

www.im3vet.co.uk

iM3 - The Veterinary Dental Company



Low Speed Fibre Optic Handpieces

These high-end, low speed, fibre-optic handpieces work great with the micromotors on iM3 Pro S and iM3 Pro X dental stations. They can also be used on air-driven units using our special Forward and Reverse Fibre Optic Internal Water Low Speed Motor (L8020).



1:1 Fibre Optic Internal Water RA Contra Angle

Cat. No L8030

- Fibre optic light and internal water
- Connects to any air driven or electric low speed motor
- Single coolant spray, head size diameter 10.1 mm
- 1:1 no speed reduction, push button chuck system, accepts RA burs
- Light requires Fibre Optic Low Speed Motor (L8020)
- Autoclavable 135 ℃



1:1 nano Fibre Optic Internal Water RA Contra Angle

L8035

- Nano length handpiece 10% lighter and smaller than L8030
- Fibre optic light and internal water
- Connects to any air driven or electric low speed motor
- Single coolant spray, head size diameter 10.1 mm
- 1:1 no speed reduction, push button chuck system, accepts RA burs
- Light requires Fibre Optic Low Speed Motor (L8020)
- Autoclavable 135 ℃



1:1 Premium F/O Internal Water RA Contra Angle

L8040

- Fibre optic light and internal water
- Connects to any air driven or electric low speed motor
- Single coolant spray, head size diameter 9.6 mm
- 1:1 no speed reduction, push button chuck system, accepts RA burs
- Light requires Fibre Optic Low Speed Motor (L8020)
- Autoclavable 135 °C



1:5 Fibre Optic Internal Water FG Contra Angle

Cat. No 12019

- Fibre optic light and internal water
- Connects to any air driven or electric low speed motor
- Quattro coolant spray, head size diameter 10.1 mm
- 1:5 Speed increasing, push button chuck system
- Accepts FG Burs
- Light requires Fibre Optic Low Speed Motor (L8020)
- Autoclavable 135 ℃



1:5 nano Fibre Optic Internal Water FG Contra Angle

L8050

- Nano length handpiece 10% lighter and smaller than L8030
- Fibre optic light and internal water
- Connects to any air driven or electric low speed motor
- Quattro coolant spray, head size diameter 10.1 mm 1:5 - Speed increasing, push button chuck system
- Accepts FG Burs
- Light requires Fibre Optic Low Speed Motor (L8020)
- Autoclavable 135 ℃



1:1 Fibre Optic Internal Water RA Straight Nose Cone

Cat. No 18025

1:1 straight nose cone with twist tension chuck system, fibre optic light and internal water.

Requires motor with fibre optic for light to work Accepts all RA and HP burs 2.35mm diameter. Autoclavable 135 °C



F/O Internal Water F&R Low Speed Motor

Adjustable speed and direction

- Generates fibre optic light for compatible contra angles and nose cones
- Supplies internal coolant for contra angles
- Autoclavable
- Maximum speed 24,000 rpm
- Four-hole connection
- One year warranty

Cat. No L8020

Cat. No

iM3 - The Veterinary Dental Company



iM3 1:1 Advantage LED Surgical Straight Nose Cone

The 1:1 Advantage LED fits any low speed motor or electric micromotor

- Self-generated LED bright white daylight, produced by the drive shaft of the low speed air motor or electric micromotor
- Large illumination area providing outstanding visibility
- Coolant delivery tube, removable/adjustable sterile coolant to any bur length
- Ideal for rabbit dentistry and orthopaedic work
- Autoclavable
- Takes HP burs and 3/32" drills

Coolant delivery tube, removable/adjustable to any bur length.



"The light on the 1:1 LED handpiece is magic. I used it last week on a few wombats from Australia Zoo (we see them every 3 months) and it made our job a lot easier.

Previously as you know we tried to use things like overhead lights, otoscopes and even the light source from an endoscope. Nothing compares to this device."

Dr Aaron Forsayeth BVSc (Hons) MACVSc (Veterinary Dentistry) Australian Veterinary Dental Society President



iM3 1:1 Straight Nose Cone

- 1:1 No speed reduction
- Uses HP burs for rabbit and orthopaedic work
- Ideal for grinding molar teeth in rabbits with long HP diamond burs
- Fits any low speed air motor or electric motor
- Autoclavable 135 ℃



iM3 4:1 Reciprocating Polishing Contra Angle

- Polishing contra angle handpiece
- 60° reciprocating motion at 4:1 speed
- Push button chuck system
- Requires mandrel (MAND06) and snap-on cups (P4640), not included





iM3 Low Speed Complete Polishing Handpiece

- Complete motor and nose cone in one
- Supplied with three changeable nose shrouds for easy cleaning
- Swivel connection allows freedom of movement
- For use with disposable prophy angles, L7460 or L7466

H2060

Cat. No

16860

www.im3vet.eu

iM3 - The Veterinary Dental Company



WEH



iM3 Advantage Handpiece Oil – 30 ml

Intelligent oil and short maintenance intervals result in longer lifespan

- MD-30 is an all synthetic oil specifically designed for the increased workload of veterinary dentistry
- MD-30 contains no toxic constituents, is physiologically harmless and environmentally compatible
- MD-30 also safeguards the durability of plastic parts, coatings and seals.
- All iM3 Advantage handpieces must be lubricated with MD-30

F1 Advantage Handpiece Oil - Aerosol

Cat. No MD400

Cat. No MD30

All the great advantages of Advantage Handpiece Oil with the added convenience of a compressed aerosol. Saves time and guarantees that oil makes it through the entire handpiece in a short spray.

(Spray cap required, sold separately.)

Spray Cap

For High Speed and Low Speed Handpieces

MD4010

Spray Cap

For 1:1 SNC LED and Low Speed Attachments

MD4020







WL-clean - 500 ml

For the non-protein-fixing inner cleaning prior to disinfection/sterilization of medical and dental hollow-part instruments such as turbines, handpieces and contra-angles.

WL-clean is a medical device of Class I. The proof of suitability for cleaning has been given according to the series of standards EN ISO 15883 and according to the specifications of the German Society for Sterile Goods Supply (DGSV). (Adapters required, sold separately.)

Adapter for iM3 Swivel High Speed Handpieces

ADP3536

Cat. No

HPCI N1

Adapter for Low Speed Handpieces

ADP3532

Adapter for Four-Hole Connection Handpieces

MD4010



iPush Tool

The iPush Tool makes inserting a bur into a push button handpiece a breeze.

iPush Tool, black (fits Cat. No L5200, L5300)

Cat. No L7000

iPush Tool, yellow (fits Cat. No L5200S, L5300S, L7100, L7200 and H2050)

L7050





For L5200s, L5300s, L7100 and L7200

Designed and Manufactured by iM3. EC Patent No. 001882788 USA Patent No 29/398937

Handpieces

iM3 - The Veterinary Dental Company



iM3 HCR-100

Introducing iM3 HCR-100, Handpiece Cleaning and Lubrication Unit:

- Clean and oil up to three handpieces at once
- E-Type fittings for low speed contra angle or nose cone
- Two fittings for four- or six-hole high speed handpieces
- Adapters included for two-hole handpieces
- Easy-to-use three program system: 1-, 1.5- and 2-minute cycle options
- Powered by your dental units compressor
- Small foot print 22 cm x 27 cm
- Low volume operation
- Supplied with 500 ml of MD-500 F1 Lubricating oil (only use MD-500 oil)

Properly cleaned and oiled handpieces have an exponentially longer expected working life. Ideally, a handpiece should be cleaned and lubricated every five minutes of actual operating time. With the simple and fast HCR-100 Handpiece Cleaning Unit, it becomes practical and possible to maintain all your handpieces at peak efficiency.



Assistina 301 Plus Maintenance System

Automatic maintenance at the touch of a button. Perfectly cleaned and lubricated instrument after only 35 seconds.

Automatic rotational lubrication ensures optimum distribution of oil creating an even film of lubricant. Instrument lifespan is increased significantly, and service costs are reduced.

- Lubrication of internal components with service oil through rotation
- Optimum cleaning of the spray and air channels with cleaning fluid
- Flushing through with compressed air

Requires MD-500 Oil (ST312) and MC-1000 Cleaning Fluid (ST313)



MD-500 Oil

Lubricating handpiece oil for use in the HCR-100 and Assistina 301. Only use iM3 approved oil in iM3 handpieces. Warranties invalidated if non approved oil used. 500 ml bottle.

MC-1000 Cleaning Solution

MC-1000 is a cleaning solution for high speed handpieces, straight and contra-angle handpieces, and air motors. For use with the Assitina 301 Plus.

1 litre bottle.

Cat. No HCR101

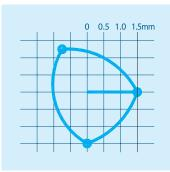
Cat. No ST301

Cat. No.

ST312

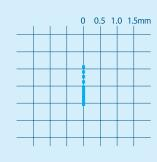
ST313

The Ultrasonic difference - Amplitude, Frequency and Tip Motion.



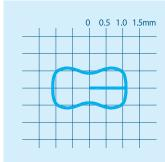
Early Technology

Sonic 0.5-1.5 mm 1,600-6,800 Hz



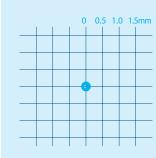
Current Technology

Piezoceramic 0.2-0.6 mm 25,000-38,000 Hz



Previous Technology

Magnetostrictive Metal Stack 0.8-1.1 mm 25,000-30,000 Hz



Current Technology

iM3 42-12 Ferro-Magnetostrictive 0.01-0.02 mm 42,000 Hz

Smaller tip motion (movement) means less enamel damage.

iM3 42-12 Ultrasonic Scaler (42,000 cycles)

Unlike the other scalers mentioned above, the iM3 42-12 Últrasonic Scaler is unique because it uses high ultrasonic frequency, not the physical scraping of the tooth, to remove plaque and calculus. The 42-12 tip is round and rotates in a circular motion (0.02 mm diameter) causing little or no enamel damage. The tip has no sharp sides like the Piezo or Cavitron style scaler. The 42-12 scaling tip is made from titanium and is fitted with a ferrite rod (not metal). The tip generates little or no heat and can be safely used subgingivally up to 13 mm.

The big advantages of the 42-12 is the speed at which a prophylaxis can be performed and the ability to be used safely subgingivally. Many users report that scaling time is reduced by half when compared to previous scalers used.



A survey of 4,737 AAHA Members in the USA - of which 667 responded completing a comparison of the 5 major ultrasonic dental scalers in 15 categories - iM3 came in first in every category, scoring a 90% overall satisfaction. TRENDS MAGAZINE



Unlike other ultrasonic tooth scalers that use a "jack hammer" approach to tooth scaling, the 42-12 adopts a more gentle technique with its revolutionary rotational tip movement, and ultrasonic removal of the plaque and calculus.

Cat. No O6979



42-12 Ultrasonic Scaler

The 42-12 rapidly removes heavy calculus deposits from all tooth surfaces and is safe to use in periodontal pockets up to 13 mm deep.

The 42-12 achieves a highly polished finish on the tooth with less enamel damage by using an exceptionally high ultrasonic frequency of 42,000 Hz, coupled with an extremely low amplitude of the titanium scaler tip's circular movement of 0.02 mm.

- Power is permanently set at a high 42,000 Hz frequency (cycles) yet is safe to use in periodontal pockets up to 13 mm deep. No other veterinary ultrasonic scaler can do this safely because they produce too much heat.
- Lightweight handpiece with finger on/off control right where you need it, eliminating need for a foot control.
- The rotational tip movement and high ultrasonic frequency create a fine coolant mist which is adjustable.
- Rapidly removes plaque and calculus from all tooth surfaces, while using a lighter touch on the enamel than required of other ultrasonic scalers.
- Unit supplied with universal and perio titanium tips and spare ferrite rod.
- Titanium tips last three to four times longer than stainless steel scaler tips.
- Handpiece and tips are autoclavable.

Faster, easier to use, quieter; less tooth damage. In a class of its own compared to anything else! 42-12 USER UTAH, USA

iM3 42-12 Ferrite Rod and Scaler Tip Insert



Ferrite Rod Cat. No For the iM3 42-12 Scaler Tip Insert O6860

Universal Tip O6840

Perio Tip O6850

Thinline straight tip is ideal for felines and small mouths. O6845



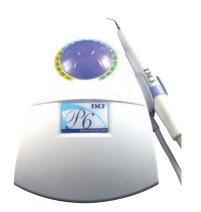
Tip Wear Guide

Use the 42-12 Ultrasonic Scaler Tip Wear Guide to check whether your ultrasonic scaler tip needs to be replaced.

- 1. Tip wear will significantly reduce scaler performance as it will alter the ultrasonic frequency.
- 2. The ferrite rod must be tight a loose or broken rod will cause poor or no vibration.
- 3. A correctly functioning tip used on a power setting of 3-4 lights will produce a coolant mist around the tip.

Piezo Ultrasonic Scaler (30 – 38,000 cycles)

Piezo ultrasonic scalers have more power and generate less heat than cavitron style scalers. The tip action is linear and the movement of the tip is used to remove plaque and calculus by physically scraping the tooth's surface. Care must be taken so that the tip is never used longer than 15 seconds at one time on each tooth or used on its point as this could damage the tooth. Safe to use subginivally up to 2 mm.



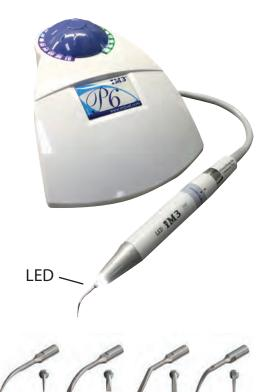
iM3 P6 Piezo Ultrasonic Scaler

Cat. No U2100

The newly designed Piezo P6 dental scaler is compact in size and high in quality. The P6 is designed and manufactured to meet the most demanding scaling environment. System is portable and lightweight weighing only 3.52 lbs. It comes with a built in power setting dial (1-20) that allow users to set power output at their desired level of operation. Both the handpiece and tips are autoclavable and Satelec® compatible.

Technical specifications are as follows:

- Available in either 115 or 230 Volts
- Working frequency 30,000 Hz (cycles)
- System includes four tips and one tip wrench
- Connects directly to the water system of any iM3 air driven dental machine
- Pump up water tank with fittings available for stand-alone use
- Dimensions are 7.68" (L) x 3.38" (W) x 3.27" (H); weights 3.52 lbs
- Warrantied, sold, and serviced by iM3



iM3 P6 LED Piezo Ultrasonic Scaler

Cat. No U2200

The P6 LED Piezo includes all of the great features on the standard P6 as well as a bright white LED ring at the end of the handpiece illuminating the scaling tip and working area.

The LED light has a built in delay keeping the LED light on after you release your foot from the control pedal keeping the working area illuminated. The system includes four scaling tips that are autoclavable.

Replacement Piezo Scaling Tips Suitable for P4, P6 and SP6 Piezo (BS)



3. BS-3 Round Tip

4. BS-P Perio Tip

U2002 U2013

U2014

U2015



Cat. No C2500

www.im3vet.co.uk

iM3 - The Veterinary Dental Company



iM3 PL3 Polisher

Cat. No L4200

The iM3 PL3 Polisher is a user-friendly, stylish, and compact system. The polisher features a built-in digital display for viewing motor rotation speed and offers speed control of 0 to 30,000 rpm. The PL3 comes equipped with an automatic feedback control and powerful torque.

The iM3 PL3 includes; Micro-motor, iM3 1:1 straight nose cone, foot pedal and 10 iM3 oscillating disposable prophy cups and paste.

- Dimensions: 19.2 cm (L) x 15.5 cm (W) x 8.5 cm (H)
- Hand piece cable length: 2.5 m
- Max polisher speed: 30,000 rpm
- Warrantied, sold, and serviced by iM3

iM3 SP6 LED Piezo Scaler and Micromotor

Cat. No L4400





- Micromotor with E fitting
- iM3 1:1 straight nose cone
- Two universal scaling tips

standalone use is available from iM3.

- Foot pedal control
- Starter polishing pack including prophy angles and paste
- Water line with male QD connector



Optional
Pump up water tank with fittings for

Cat. No U2010



iM3 Ultra ST



The new iM3 Ultra Piezo Ultrasonic Scalers with LED light technology have been designed for use in the areas of scaling, periodontology, endodontics, and micropreparation. Thanks to the iM3 Ultra Piezo Ultrasonic Scalers, you can be sure to achieve the best results in all applications.

The ergonomic design of the handpiece and the light weight make it possible for you to work for longer without becoming tired. The handpiece can be disinfected and autoclaved.



Handpiece

The iM3 Ultra handpiece is impressive due to its light weight, ergonomic design and an LED ring made up of five light-emitting diodes. The easyto-dismantle handpiece, including the LED ring, is autoclavable.

NEW iM3 Ultra S and ST Piezo Ultrasonic Scalers

Your advantages at a glance:

- Two models—stand alone or built into your iM3 dental station
- LED light allows better visualisation of contrasts
- Thin, flexible hose
- Eraonomic desian
- Perfectly coordinated tip range
- Infinitely adjustable power setting
- Handpiece is autoclavable up to 135 ℃
- Compatible with Piezo scaler tips for use with EMS-fitting handpieces including iM3 Ultra LED S, ST , EMS, Pro S and Pro \boldsymbol{X}
- Two-year warranty with unlimited iM3 support

iM3 Ultra ST

With its built-in 750 ml water tank, the iM3 Ultra ST is the perfect choice for a standalone scaling station. Whether it's the first dental equipment in a new practice, or an additional station in a busy hospital, the iM3 Ultra ST is ready to go with no additional equipment or pump-up tanks required.

Cat. No iM3 Ultra S U8200

Upgrade your dental station with the iM3 Ultra S. Compatible with all iM3 air-driven dental units, the iM3 Ultra S takes its coolant from the dental unit's outlet. Thanks to its small footprint and sleek design, the iM3 Ultra S will fit nicely with your existing iM3 dental equipment.

> I have been using the new iM3 UltraLED ultrasonic scaler for several months now. It is a very powerful and efficient scaler. I find the LED function especially helpful in the hard to see and reach areas of the mouth, the areas such as the back molar areas.

> > Frik Christensen, CVT

Arizona Veterinary Dental Specialists



LED Ring

Light-emitting diodes (LEDs) are shock resistant and result in a robust, autoclavable light that barely heats up. LEDs last much longer than traditional light sources.

Cat. No

U8300

The tip wear guide is provided free of charge and helps identify a worn tip that needs replacing.


Replacement Ultra LED Scaling Tips

U801U Universal Tip, for coarse depuration of supragingival calculus

U802U Universal Tip, for fine depuration of supravingival calculus

U803U Universal Tip, for removal of supragingival calculus, suitable for interdental cleaning

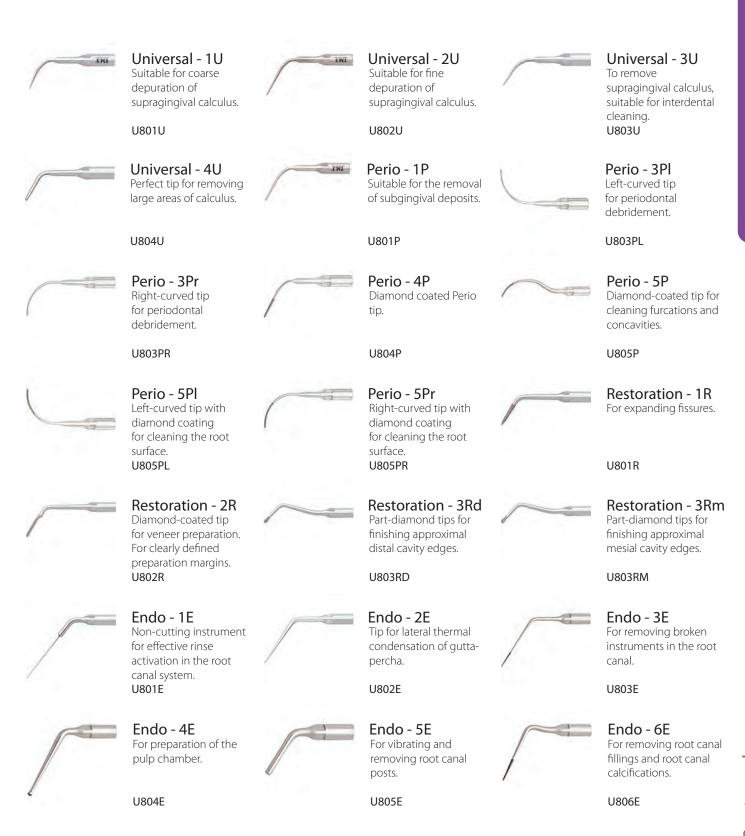
U801P Perio Tip, for removal of subgingival deposits





Advanced Piezo Tip Range for iM3 Ultra LED, iM3 Pro S and iM3 Pro X

Our comprehensive range of Piezo scaler tips for use with EMS-fitting handpieces including the iM3 Ultra LED Scaler, iM3 Pro S and iM3 Pro X Dental Stations. Used for a range of purposes including periodontics, restorations and endodontics.



A major advancement in tooth extraction brought to you by iM3!

Vet-Tome[®]

The atraumatic extraction system that greatly reduces extraction time and saves bone!



I love my Vet-Tome!

My extractions are more elegant and less stressful. With the aid of a thin blade the Vet-Tome cuts the periodontal ligament allowing me to get most teeth out with minimal trauma."

Jean Battig, DVM, DAVDC Animal Dental Clinic NW Advanced Dentistry & Oral Surgery

www.animaldentalclinicnw.com

The iM3 Vet-Tome is an automated electric periotome with foot pedal operation that offers precise tooth extraction with minimal or no alveolar bone loss and less trauma.

- Ultra-thin tips allow easy insertion into the periodontal ligament space on all canine and feline teeth.
- The flexible tip bends (unlike rigid tips) and follows the curve of the root, the tip (40 mm long) will reach the apex of most canine teeth, making it ideal for canine extraction.
- The mechanical in and out action of the tip generated by the electric handpiece advances the tip into the PDL reducing the physical work normally associated with extractions.
- The replaceable tips protrude straight out of the handpiece allowing better access to the tooth compared to other (human) systems where the tip functions at a right angle to the end of the handpiece.
- The non-twisting action of the Vet-Tome results in minimal tissue damage (see video below) compared to units that reciprocate or use gentle vibration. The Vet-Tome tip does not generate heat.
- 10 adjustable power settings and different sized veterinary specific tips for small cats to large dogs, even to lions.
- The Vet-Tome operates independently from your air driven dental unit allowing both units to function at the same time, increasing overall dental efficiencies.
- Educational extraction videos performed by Dr Anthony Caiafa BVSc BDSc MANZCVS are supplied with the system.
- Satisfaction guaranteed or your money back manufactured by iM3.



The Vet-Tome with its patented technology is unlike any other periotome or Luxator!

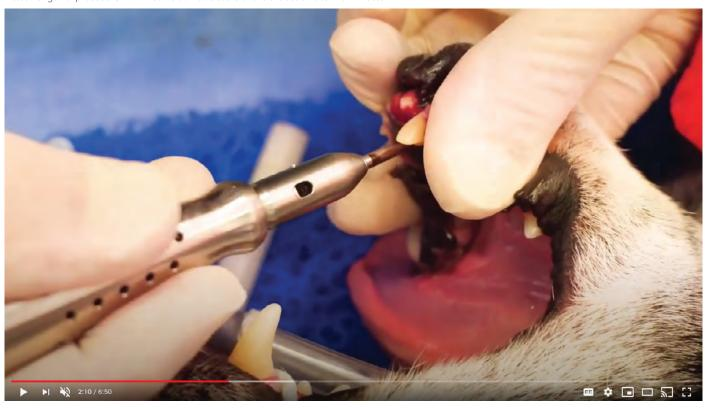
See the videos of the Vet-Tome in use!

Case 1:

12-year old de-sexed female 18 kg Queensland Heeler cross.

Complicated crown fracture of tooth 404 (right lower canine) with pulp necrosis.

Actual length of procedure from first incision to closure of the extraction site - 25 minutes.

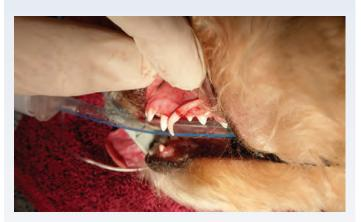


Case 2:
Minimally invasive tooth extraction of complicated crown fracture tooth 104 in Alaskan Malamute cross.
Actual length of procedure from first incision to closure of the extraction site - 12 minutes.





The iM3 Vet-Tome offers a paradigm shift in the way we, as veterinarians, extract teeth in our patients."



Today, I operated on a 4kg PoodleX with two retained upper deciduous canine teeth. Both teeth were complete with no resorption of the roots. Total time per tooth from gum incision to removal of the tooth - 4 & 1/2 minutes per tooth - I used setting 2 and went very carefully, and with practice will become more competent and confident.

The key benefits are intra-operative time saving for the surgeon and the reduction in trauma to the patient.

I would recommend this machine to every practice owner."

Greg Mahon B.V.Sc., B.Vet. iol Mountain View Veterinary Surgery www.animaldentalclinicnw.com The Vet-Tome turned up this week and I got to pull it out today for a slab fracture of the upper carnassial PM4 in a 35kg Chow Chow. With absolute L-plate learner speed and due caution, the entire extraction took 12 minutes. I felt in complete control the whole time, zero sweating, and my nurses tell me my language remained civil the entire time. There is no doubt the trauma to surrounding tissue was substantially less than I would normally create. Dr Caiafa predicts this will be a game changer for the profession- It certainly is for me!"

David Neck

Cottesloe Animal Hospital

This kit has revolutionised dentals in our busy first opinion and multi-disciplinary referral practice. Dentals, especially with multiple extractions, haven't always been top of our "I'm desperate to do" list!

The new Vet-Tome has been fantastic for us. Today, I had a severe gingivo-stomatitis cat booked in for multiple extractions. I had been dreading the procedure - but it was a dream, and so much less traumatic for the patient: full unilateral cheek-teeth extraction (upper and lower jaw) and all incisors today in under an hour; no fractured teeth, no need to create gingival flaps. All-in-all a pleasure to do. I'm looking forward to doing the other side in a couple of weeks. We are delighted.

Really reduced operating time for us, and increased therefore patient safety. A win-win".

Craig Reilly BVM&S CertSAM MRCVS AVP(SAM)
Cedarmount Veterinary Clinic, Northern Ireland

Vet-Tome®

The atraumatic extraction system that greatly reduces extraction time and saves bone!

VET-TOME BENEFITS

- Less trauma to the patient
- Speeds up the procedure
- May eliminate or reduce the need to remove buccal bone
- Allows work in tighter spaces
- Cuts paths for luxators and winged elevators
- **Decreases hand fatigue**

Vet-Tome Education

Find more Vet-Tome videos on our Online Education Section, including a great introduction webinar from Bonnie Shope, VMD, Diplomate American Veterinary Dental College.







Vet-Tome Extraction System Complete with two standard and two heavy stainless steel tips.

V2001

The Vet-Tome standard flat tip is a thin blade designed to bend and curve to follow the tooth root and cut the periodontal ligament.

Vet-Tome Heavy Tip – 40 mm - 5 pack

The Vet-Tome heavy tip is thicker and slightly longer than the standard tip (V2001) and is designed to be more robust and therefore last longer. The heavy tip does not bend and curve and should only be used on straight tooth roots.

Today, with the Vet-Tome, I had one of the most satisfying professional experiences of my career! Thank you."

> Dr Nick Taylor BVSc(Hons) GPCert(SAP) Dip. Mgt. ESVPS MRCVS (N7011)

got to use the Vet-Tome for the first-time last week. I was extracting a lower canine in a Staffy dog. The nemesis for most practitioners. Normally, to extract this tooth, I would raise flaps on both the lateral and medial sides of the tooth. I would also remove bone on both sides of the tooth, and then with the use of luxators and elevators and a fair amount of angst, I would extract the tooth with the fear of fracturing the lower jaw in the back of my mind. The dog would then be left with a fairly big hole as well as bone loss from the surgical extraction and the flap would then be sutured over this cavernous hole. I figured that hopefully in the future, something would arrive that would take away the fear, the sweat and sometimes the tears that has been associated with difficult extractions. The future has arrived.


The Vet-Tome is basically a mechanical periotome with 1-10 power settings that follows and cuts the periodontal ligament. It can be used 360 degrees around the tooth. The idea is that you normally do not need to remove alveolar bone, but the Vet-Tome creates a space around the tooth and will loosen the tooth. In my hands, I then use elevators to elevate the tooth out of the socket, finally allowing for extraction forceps to finish the job. The hole that is left is much smaller than in a surgical extraction. The Vet-Tome gives you the ability to perform a truly minimally invasive extraction, which means more rapid socket healing and less pain for the pet. In my humble opinion, the Vet-Tome will be a game changer for the veterinary profession."

> Anthony Caiafa **BVSc BDSc MANZCVS**



V2002





The START is not a cheap dental unit. It is a high quality iM3 built dental system with the same quality valves and components used in all iM3 machines. The START is designed to offer all the features needed on an entry level dental machine at the same time, providing the quality and longevity you have come to expect from iM3.

iM3 GS Deluxe START Dental Unit

The GS START is a professional dental system with endless options for the future. The START was designed as a way of getting "STARTed" in veterinary dentistry with the opportunity to upgrade the machine over time as your dental knowledge and dental treatments increase. Rather than buy a cheap dental unit or electric micro motor that won't last, buy a START and let it grow with you practice!

The START can evolve from having a simple one bottle water system to a more advanced two-bottle system with CLS at your fingertips. Then upgrade to an Advantage Swivel LED High Speed Handpiece with swivel and triple coolant spray.

The GS Deluxe START

- Air driven high speed and low speed handpieces
- 400,000 rpm Advantage highspeed handpiece with coolant control
- Low speed polisher
- Three-way syringe for air, water and mist
- Oil-free Silent Hurricane low-maintenance compressor
- Upgrade to GS Deluxe or Deluxe LED at any time



iM3 GS Deluxe START with Oil-free Compressor

Cat. No U3010

Now includes iM3 Straw! For Veterinary Use Only









The GS Deluxe dental machine has a two bottle coolant system. The clear bottle is filled with distilled water, while the brown bottle protects the UV light-sensitive CLS solution. CLS will help minimise cross contamination when used between patients. The spearmint smell will mask mouth odours.

Three-way syringe - ideal for washing away prophy paste and debris

iM3 Advantage High Speed handpiece for fast sectioning of teeth and bone removal oscillating prophy angles that won't catch muzzle hair iM3 five-year warranty with unlimited factory direct technical support

iM3 GS Deluxe Dental Unit

The GS Deluxe includes a high-quality Advantage High Speed handpiece (400,000 rpm) with triple-coolant spray for fast sectioning of teeth; a three-way syringe with the ability to select water, CLS, air, or a mist; and a low speed handpiece for polishing using iM3 Rock & Roll oscillating prophy angles that won't wind up muzzle hair.

The three-way (air, water and mist) syringe is a useful instrument for washing away debris from the mouth. The tip is removable and autoclavable and can be rotated 360 degrees. The use of CLS in the dental machine allows for easy application of chlorhexidine into the mouth during dental procedures. Stainless steel instrument tray with silicon mat provides added storage and the ideal location for your iM3 dental instruments.

The iM3 42-12 Ultrasonic Scaler or any brand of scaler can be connected to the water and power supply of the GS Deluxe dental machine. The dental machine is self-contained and only one power cord is required to power the machine and ultrasonic scaler.



iM3 GS Deluxe (non LED) with Oil-free Compressor

Cat. No U3012

Now includes iM3 Straw! For Veterinary Use Only



iM3 GS Deluxe LED Dental Unit

The iM3 GS Deluxe LED sets the standard for veterinary dental machines.

The GS Deluxe LED is a complete dental system with advanced features not found on any other dental machine.

Quality handpieces coupled with a fiveyear warranty on the dental machine and oil-free compressor provides peace of mind.



Adjustable stainless steel instrument

Advantage Swivel LED High Speed handpiece with excellent ergonomics





LED High Speed Handpiece Illumination

Light in the mouth is a must!

The new Advantage Swivel LED High Speed Handpiece is the most advanced in the world. It requires no electricity, just air to produce the brightest daylight quality LED white light in the industry with the largest illumination area. Triple-coolant spray provides necessary cooling of the tooth and bur. The patented hygiene head helps to eliminate bacterial suckback and cross contamination



iM3 GS Deluxe LED with Oil-free Compressor

Cat. No U3019

Now includes iM3 Straw! For Veterinary Use Only



Features and Benefits of the GS Deluxe LED Dental Unit

The GS Deluxe LED is a complete dental system with advanced features not found on any other dental machine. The industry's first self-generating Advantage LED Swivel High Speed Handpiece removes the need for troublesome fibre optic wiring, expensive krypton bulbs, switches and transformer. The low speed handpiece and nose cone swivels for comfort and reduces strain on the hand. The GS Deluxe is fitted with two coolant bottles. One for the CLS solution and the other for water. Maintenance instructions are printed on the back of the machine right where you need them.

The GS Deluxe LED is supplied with the following high quality handpieces:

• Advantage Swivel LED High Speed Handpiece • Three-way syringe (air, water and mist) • Low speed handpiece



NEW GS Deluxe LED SW (Slow Speed Water) Range

In addition to the standard features found on the GS Deluxe LED, the new SW range includes water on the low speed handpiece.

The SW machine is supplied with an Internal Water Forward & Reverse Low Speed Motor and 1:1 LED Internal Water Low Speed Contra Angle handpiece. Recommended by some European specialists for removing bone.

The SW machine also includes the 4:1 Advantage Straight Nose Cone for polishing.



Stainless steel instrument tray provides added storage in the ideal location. It is height adjustable and removable.

The iM3 designed magnetic bur holder prevents burs from falling on the ground; they are held in place right where you need them. The Corian® surface is impervious to bacteria and easy to clean unlike fibreglass and plastics.

The machine features an adjustable coolant flow valve allowing the user to regulate the amount of coolant from the high speed handpiece.

All iM3 toggles, buttons and auto handpiece valves can be changed in seconds due to the cartridge valve system used by iM3. This advanced feature allows for the quick cleaning and replacement of valves reducing machine down time and loss of revenue.



iM3 developed the first oil-free compressor fitted to a dental machine with suction. Oil-free technology eliminates the risk of oil contaminates entering the air supply of the dental machine. It also greatly reduces the maintenance regime. The compressor footprint is 51 x 53 cm (20 x 21"). The oil-free motor generates less heat and is therefore more reliable than conventional oil compressors.

The covered compressor makes cleaning a breeze. iM3's unique technology means the compressor air is cooled on the way to the dental machine. The side of the compressor is left open to allow adequate ventilation, no continuous running fans are required.

Large diameter hospital grade casters make moving the dental machine simple and easy.

The three-way syringe (air, water and mist) is a useful instrument for washing away debris from the mouth. The tip is removable and autoclavable and can be rotated 360 degrees. The use of CLS in the dental machine allows easy application of chlorhexidine into the mouth during dental procedures.



iM3 GS Deluxe LED with Oil-free Compressor

Cat. No U3019

iM3 GS Deluxe LED SW

(Slow speed with water cooling)

U3019SW

Now includes iM3 Straw! For Veterinary Use Only





iM3 Advantage Low Speed Motor and iM3 4:1 Advantage Swivel Straight Nose Cone with R&R Oscillating Prophy Cups

> iM3 Advantage Swivel LED High Speed Handpiece. Excellent ergonomics



The iM3 42-12 Ultrasonic Scaler (O6979) or any brand of scaler can be connected to the water and power supply of an iM3 dental machine. The dental machine is self contained and only one power cord is required to power the machine and ultrasonic scaler.



iM3 elite LED with Oil-free Compressor

Cat. No U3500

Now includes iM3 Straw! For Veterinary Use Only

Dental Units

iM3 - The Veterinary Dental Company









Features and Benefits of the iM3 elite Dental Unit

iM3 has developed an air-driven dental suction unit that is fully autoclavable. The suction tips, handpiece and smooth bore suction tubing can be easily removed and autoclaved.

The suction waste is collected in an easily accessible one litre container with a replaceable filter. A separate foot pedal operates the suction, allowing its use in conjunction with the high speed drill or three-way air, water, and mist syringe. Because it's fully autoclavable, it can also be used in surgery.

The quality of the handpieces and iM3's unique features ensure the iM3 elite Dental Unit is regarded as the number one in the industry.

The iM3 elite comes with:

- Suction
- Three-way syringe (air, water and mist)
- Advantage Low Speed handpiece
- Advantage Swivel LED High Speed Handpiece

The iM3 designed magnetic bur holder prevents burs from falling on the ground. The burs are held in place right where you need them. The Corian® surface is impervious to bacteria and easy to clean unlike fibreglass and plastics.

The dental machine chassis is made from aluminium and hospital-grade powder coating. The unit's control box and components are covered by a full five-year warranty. The iM3 elite, with its built-in IEC power board and coolant outlet, allows for the easy integration of an ultrasonic scaler.

The iM3 elite dental unit can be supplied with a height adjustable (50 cm) long reach (150 cm) pneumatic wall arm. The arm allows the machine to be stored against the wall and extended to the end of the wet table for use.

The air line and electricity for the dental machine are contained in the arm, removing unnecessary cables from the ground.

All iM3 dental units are fitted with an an iM3 Advantage Low Speed Motor and iM3 4:1 Advantage Swivel Straight Nose Cone for polishing. An array of low speed attachments for rabbit dentistry, orthopaedics and restorative dentistry are available.

Not all automatic handpiece switches are the same! iM3 has developed a pneumatic switch with no electric parts. The switch removes the need to manually select the high or low speed handpiece. If it ever needs to be replaced, it can be done in seconds by the user, which gives peace of mind.

iM3 elite LED with Oil-free Compressor

Cat. No U3500

iM3 elite LED SW

(Slow speed with water cooling)

U3500SW

Now includes iM3 Straw! For Veterinary Use Only



iM3 Pro 2000 LED Dental Unit

The iM3 Pro 2000 combines all the features iM3 have to offer in a compact self-contained dental system. The added storage under the Corian® top and the option of having two LED high speed handpieces make this system a must for the busy veterinary practice.

ED technology



Autoclavable, adjustable speed suction

Shown with optional second high speed handpiece

Large air tank to prevent the

compressor motor over-

heating

Corian® top, impervious to bacteria, easy to clean and maintain with storage underneath

The Pro 2000 is supplied with an iM3 Advantage Swivel LED High Speed Handpiece. The 360-degree swivel allows greater control of the handpiece and reduces hand fatigue.

Height adjustable, stainless steel stand

Quiet, low maintenance oil-free compressor with CE approval

Our technicians fought over who got to use the iM3 so we had to buy a second one!

PRO2000 User, Oxford, OH, USA

iM3 Pro 2000 LED with Oilfree Compressor **Cat. No** U3080


Large hospital grade castors

Now includes iM3 Straw!

For Veterinary Use Only

Dental Units

iM3 - The Veterinary Dental Company



Shown with optional second high speed hand piece







Features and Benefits of the iM3 Pro 2000 Dental Unit

The Pro 2000 is fitted with an iM3 Advantage Swivel LED High Speed Handpiece that features 360 degree swivel reducing unnecessary hand fatigue and allowing greater control of the handpiece.

The Pro 2000 comes with the following quality handpieces:
Variable suction – Three-way syringe (air, water and mist) – Advantage Low Speed
Handpiece – Advantage Swivel LED High Speed Handpiece – LED light wand – 4:1
Advantage Swivel Straight Nose Cone for polishing – 1:1 Advantage Straight Nose Cone for polishing – 1:1 Straight Nose Cone for restorative dental attachments as well as rabbit and orthopaedic surgery using HP burs.

All iM3 low and high speed handpieces are autoclavable.

Furthermore, the Pro 2000 dental unit is supplied with an additional handpiece cable which gives you the option of having two LED high speed handpieces or an additional low speed handpiece with water cooling.

This high end dental unit is recommended for the busy veterinary practice and it gives the practice all the features iM3 have to offer in a compact self-contained dental system.

The Pro 2000 offers a large useable storage space. The smart hinge system means the Corian® top stays flat when its top is opened. Unlike other dental machines with tops that open up from a hinge at the back, the iM3 hinge system means the items on top do not fall on the floor.

The built-in magnetic bur holder prevents the burs from falling on the floor.

The Pro 2000 includes an LED light wand for oral illumination. The light allows you to explore the mouth and see cracks in teeth, while providing additional light in the mouth.

The Pro 2000 is fitted with a two bottle water system with auto pressure release. This allows the user to choose between CLS (chlorhexidine based solution) and distilled water depending on the procedure.

It's difficult and expensive to send a large dental machine away for servicing. The Pro 2000 is built to last. The cartridge and water valves designed by iM3 will keep working well beyond the life of an ordinary valve. Our systems are unique, and our engineering is so functional, that you will be impressed by the minimal amount of maintenance required to keep your system in top working order.

iM3 Pro 2000 LED with Oil-free Compressor

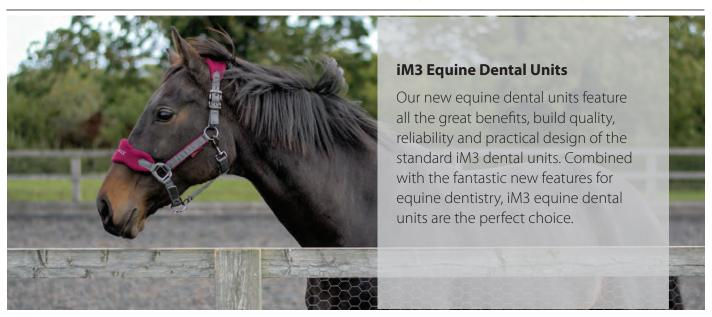
Cat. No U3080

iM3 Pro 2000 LED SW

(Slow speed with water cooling)

U3080SW

Now includes iM3 Straw! For Veterinary Use Only









iM3 Pro 2000 Equine

NEW iM3 dental units, specially adapted for equine dentistry.

Dental Units

iM3 - The Veterinary Dental Company









Features and Benefits of the iM3 Equine Dental Units

We've taken all the usual features and benefits of our small animal dental units and created our brand new equine specific dental units. The sturdy, reliable design of iM3 dental units makes them the perfect choice for work in stables and other equine environments. The hard wearing components we use in all iM3 units are great for the added strains of intense equine dental treatments.

We have two models of equine units to choose from, the iM3 elite Equine and the iM3 Pro 2000 Equine. Both units are available with and without the compressor in order to match every need.

Standard features of both elite and Pro 2000 Equine units include:

- High speed handpiece with coolant
- Low speed motor and contra angle with coolant and adjustable speed
- Air abrasion handpiece
- Extended three-way syringe nozzle 200 mm
- Autoclavable suction
- Handpiece extensions
- Extended handpiece cables
- Robust and wear-resistant wheels for stable use
- IEC power strip for powering additional equipment
- Silent Hurricane compressor (optional)

The iM3 Pro 2000 Equine further includes:

- Powder cylinder for advanced air abrasion work
- Additional handpiece cable (no coolant)

We want to make sure we cover all the features needed for equine dentistry, furthermore we want to provide an ergonomic solution. iM3 dental units come with stainless steel, height adjustable stands that can extend to 110 cm tall. The long handpiece cables are 150 cm and the handpieces themselves attach to 30 cm stainless steel extensions. Maximum reach with complete comfort and control.





iM3 elite Equine with Oil-free Compressor

Cat. No U3500E


iM3 Pro 2000 Equine with Oil-free Compressor

U3080E

Now includes iM3 Straw! For Veterinary Use Only







Features and Benefits of the iM3 Dental Units

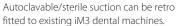
It's the iM3 features that make all the difference. Our attention to detail and hands-on experience in veterinary dentistry mean our machines are designed to meet the needs of today's veterinarian. From the general practitioner to the advanced veterinary dental specialist, iM3 equipment is the machine of choice for veterinary clinics, universities, zoos, and teaching hospitals throughout the world.

All iM3 air-driven dental machines use the same high quality components developed by iM3 and are backed by a five-year warranty on the dental machine and one year on the handpiece.

The built-in IEC power board and pressurised coolant (water or CLS) outlet allows direct connection to any brand of ultrasonic scaler. All maintenance instructions are printed on the back of the dental machine, right where you need them.

Thanks to the cartridge valve system used by iM3, all toggles, buttons and auto handpiece valves can be cleaned or replaced quickly and easily. Internal air and water lines are colour coded for easy identification and straightforward repair by you should it ever become necessary. These advanced features reduce machine down time and loss of revenue.

Water filters (65 micron) minimise contaminants entering the dental system. iM3 developed the first oil-free compressor fitted to a dental machine with suction. Oil-free technology eliminates the risk of oil contaminates entering the air supply of the dental machine. It also greatly reduces the maintenance regime. The compressor footprint is 51 x 53 cm (20 x 21"). The oil-free motor generates less heat making it more reliable than conventional oil compressors. Moving the dental machine is simple and easy thanks to large hospital-grade casters.





Sterile Yankauer Suction sets. Cat. No S260010





* All iM3 dental machines can be wall or floor stand mounted with an external air source, using iM3's quiet oil free compressor.

Features and Options It's the iM3 features that make all the difference.

	GS Deluxe Start	GS Deluxe	GS Deluxe LED	elite LED	Pro 2000 LED	SW Range Includes
Features of iM3 dental control tops			LED	LED	LED	
No-tangle cabling for high and low speed handpieces	Yes	Yes	Yes	Yes	Yes	
Water supply circuit with filter, regulator, auto pressure release	Yes	Yes	Yes	Yes	Yes	
Two-bottle water system – CLS and water selector	1 Bottle	Yes	Yes	Yes	Yes	
Three-way air, water and mist syringe with autoclavable tip	Yes	Yes	Yes	Yes	Yes	
Quick reference maintenance instructions printed on the machine	Yes	Yes	Yes	Yes	Yes	
Pressurised water outlet for ultrasonic scaler	Yes	Yes	Yes	Yes	Yes	
Suction unit – autoclavable variable suction and bacterial filter, supplied with five small and five large suction tips	Optional	Optional	Optional	Yes	Yes	
LED light wand					Yes	
Low speed cabling with internal water supply	Optional	Optional	Optional	Optional	Yes	Yes
Second high speed or low speed cabling with coolant flow control					Yes	
Four-socket IEC power strip with circuit breaker	Yes	Yes	Yes	Yes	Yes	
Spare IEC male / female power cord for ultrasonic scaler	Yes	Yes	Yes	Yes	Yes	
Storage compartment						
Stainless steel instrument tray	Optional	Yes	Yes	Optional		
Corian® control top	Yes	Yes	Yes	Yes	Yes	
Corian® control top with built-in magnetic bur holder	Optional	Yes	Yes	Yes	Yes	
Collection bottle with bacterial filter for handpiece exhaust lines	Optional	Yes	Yes	Yes	Yes	
Colour-coded delivery system for ease of service	Yes	Yes	Yes	Yes	Yes	
Cartridge valves to minimise downtime	Yes	Yes	Yes	Yes	Yes	
Powder-coated aluminium and stainless steel construction	Yes	Yes	Yes	Yes	Yes	
Warranty on dental control tops including components	2 years	5 years	5 years	5 years	5 years	
Handpieces and operation						
Toggle to select high or low speed handpieces	Yes	Yes	Yes			
Automatic handpiece activators				Yes	Yes	
Advantage High Speed handpiece with push button - L7100	Yes	Yes				
iM3 Advantage Swivel LED High Speed Handpiece – L7300	103	103	Yes	Yes	Yes	
Polisher – Advantage Low Speed Motor and 4:1 Advantage Straight Nose Cone – L6200 ad L6250	H2060	Yes	Yes	Yes	Yes	No
Internal Water Forward & Reverse Low Speed Motor, 1:1 LED Internal Water Low Speed RA Contra Angle, 4:1 Advantage Straight Nose Cone – L2010, L2004 & L6250	Optional	Optional	Optional	Optional	Optional	Yes
1:1 HP Straight Nose Cone for the low speed motor. Used for rabbit/rodent dentals and orthopaedic work – L6860	Optional	Optional	Optional	Optional	Yes	
1:1 Advantage LED Surgical HP Straight Nose Cone – L7800	Optional	Optional	Optional	Optional	Optional	
Warranty on all iM3 handpieces	6 months	1 year	1 year	1 year	1 year	
Mountings and air compressor						
Height adjustable stainless steel floor stand with castors	Yes	Yes	Yes	Yes	Yes	
Silent Hurricane oil-free compressor and stainless steel floor stand	Yes	Yes	Yes	Yes	Yes	
Wall-mounted long-reach arm, air operated (150 cm reach with 50 cm travel up and down) $$	Optional	Optional	Optional	Optional	Optional	
Warranty on mountings and air compressor	2 years	5 years	5 years	5 years	5 years	
Ultrasonic scaler options						
iM3 Piezo ultrasonic scaler with four tips	Optional	Optional	Optional	Optional	Optional	
iM3 42-12 ultrasonic scaler with two titanium tips	Optional	Optional	Optional	Optional	Optional	
iM3 Ultra LED ultrasonic scaler with two tips	Optional	Optional	Optional	Optional	Optional	

The SW range includes internal water on the low speed handpiece.

iM3 dental machines are made by iM3!

We are happy to customize a dental machine to suit your needs.

iM3 Pro S Dental Unit

The iM3 Pro S Dental Unit can be constructed to your own precise requirements when you select from the options listed.

The Pro S is available trolly, wall, or floor mounted to provide the perfect setup for your level of dentistry.

No matter what your needs are, the iM3 Pro S has you covered.



fM3° (nnova)ion Optional peristaltic pump Flectric micromotor with internal water Precision control foot pedal

iM3 Pro S

The Pro S comes in three variations, mobile floor unit, wall mounted fixed unit and as a large multi-functional floor mounted unit. All three can be built to the user's own specifications and requirements.

As standard, all three units come with the following:

- Electric micromotor with internal coolant and adjustable torque
- Air-driven high speed with six-hole connection
- LED Piezo ultrasonic scaler
- Three-function syringe
- Precision control foot pedal

All three units have a precision control foot pedal, enabling the user to control both speed and water during work. Individual, tailored adjustments to each hand piece can be made on the unit's control panel. Both torque and speed can be pre-set and adjusted and the scaler settings adjusted with simple push buttons on the control panel. This feature eliminates the need for multiple low-speed hand pieces as a 4:1 can easily be adjusted to perform at 20:1.

All three units require connection to a power supply, mains water and a compressed air source. Each unit is fitted with a bottle for distilled water and external saline can be added to the floor units.

iM3 Pro S Mobile Floor Unit

In addition to the standard features of micromotor, high speed, scaler and three-way syringe there is the option of adding:

- LED curing light
- Dental suction (continuous or bottle)
- Peristaltic pump for external saline

Unit pictured (left) includes peristaltic pump and continuous suction. Air compressor and suction motor required.



iM3 Pro S Wall Mount

The Pro S Wall Mount features high-quality, low-tension whips as preferred by many dental specialists. The Pro S whips don't use springs, so they don't drag and pull against the user, unlike other units on the market.

The arm allows the machine to be stored against the wall or extended to the end of the wet table for use.

The air line and electricity for the dental machine are contained in the arm, removing unnecessary cables from the ground.

Additional options include:

- LED curing light
- Dental suction (continuous only)

Unit pictured (left) includes LED curing light. Air compressor required.

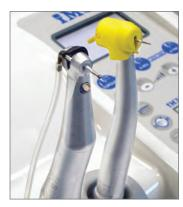
iM3 Pro S Floor Mount

This unit can be adapted to a busy clinic's needs by adding a variety of optional features:

- High power curing light
- Dental suction
- Peristaltic pump for sterile water
- Operating lamp
- Video monitor

A second station for scaling, as well as instrument trays can also be added as pictured (right). Air compressor and suction motor required.





Air-driven, six-hole high speed and electric micromotor



High-power LED curing light



Digital display and precision control



Multifunction, precision electric foot pedal

Now includes iM3 Straw Ex and fitting kit! For Veterinary Use Only

Pro X





Your Dental Partner for life.



42-12 Ultrasonic Scaler

The 42-12 tip is round and rotates in a 0.02 mm circular motion causing little or no enamel damage. The tip has no sharp sides like the Piezo or Cavitron style scaler. The 42-12 scaling tip is made from titanium and is fitted with a ferrite rod (not metal). The tip generates little or no heat and can be safely used subgingivally up to 13 mm.

The big advantage of the 42-12 is the speed at which a prophylaxis can be preformed. Many users report that scaling time is reduced by half when compared to previous scalers used.



Hi-Power LED Curing Lamp

The Lysta LCD 89 HI-POWER is an LED lamp (with autoclavable light guide) that has an extremely powerful output between 450 and 490 nm. The technology in the LCD 89 prevents the formation of gaps between the composite and the dentine/enamel during and after the curing process.



Osseo Surgical Motor

iM3 Osseo is a two-phase brushless motor with a high torque for bone surgery and preparation for implants. The motor can be used continuously without overheating. It never blocks and requires no maintenance.



Optimal Workflow

The Pro X is the perfect multi-user solution that, when connected to a PC, allows users to individually program and configure their own preferred settings and unit functions.

To perform the perfect treatment, you will need a treatment centre that enables you to use the perfect settings. This starts with configuring the foot pedal to your exact needs. Your treatments can be specified and configured as you want them to be. With only two clicks on the foot pedal, you can start another procedure and this maximises your workflow and speeds up treatment.



Peristaltic Pump

iM3 Peristaltic Pump supplies irrigation liquid, an option if you want to work with sterile saline or antimicrobials. The peristaltic pump enables you to bring any liquid to your instruments. It is designed to bring sterile saline to your implant motor, but it can also be used for external irrigation to your scaler or micro motors.



Reliable

To assure that you get the best experience with your Pro X, certified test inspectors test all units before they are shipped.

Pro X is covered by a three-year warranty. This is your guarantee for maximum reliability and predictable service costs.

iM3 is your Dental Partner for Life, from your first hand instrument to the ultimate dental machine.



Integrated X-Ray

The Revolution 4DC features the latest technology. The full-swivel ball joint is revolutionary in every sense. The tube head revolves freely around the sphere, so that practically any position can be achieved. An automatic touch-sensitive lock-on/lock-off device enables effortless placement.







Pro X HD Display

Pro X HD Display is available with a long, double-articulated arm providing full and convenient access to all your dental x-rays while you work. Available with single arm or articulated and balanced double arm with handles.



Safe

Hands-free user interface, autoclavable handles, easy to clean smooth surfaces and antibacterial paint help you avoid cross contamination. Integrated suction and water line disinfection systems available.

Attractive

Available in four striking colours, designed and manufactured in Europe, the Pro X has a timeless and award-winning design that you and your staff will never get tired of looking at or working with.



Ergonomic Lighting

See all surfaces of all teeth while sitting well. Choose working position from 9 through 12 o'clock. The Pro X Daylight LED operating lamp offers shadow-free light that is always parallel to your viewing direction.



Pro X Solution

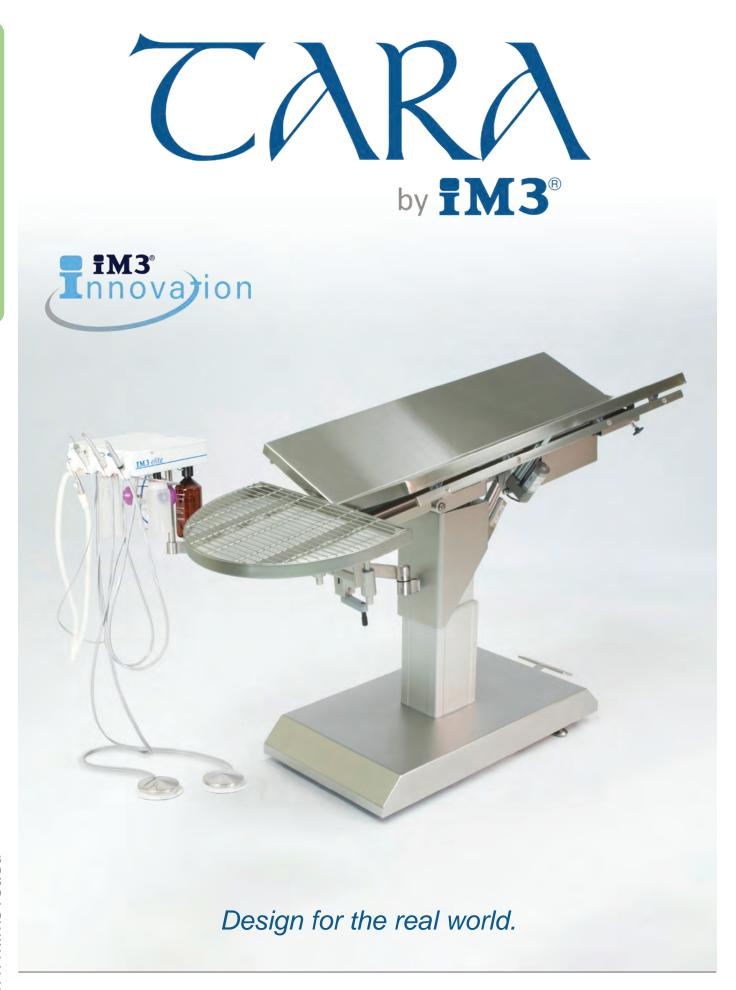
Simple to use, with individual instrument programs, multiple users and a broad range of individualization options. Select up to six unit instruments, peristaltic pump and other accessories according to your preferences.



Focus

Operate all unit and instrument functions hands free and maintain full focus on the oral cavity. You do not need to look away from the work area to grab instruments as they are centrally placed over the patient and each time an instrument with spray stops the work area is automatically dried.





After looking and listening for many years, we believe with Tara by iM3 we have designed the ultimate dental table for the real world.



Integrated iM3 Control Top

Any of our world renowned iM3 dental units can be integrated into the Tara using our double hinged arm that allows the control top to swing into any position for your convenience. Plus, if you have an existing iM3 dental unit it can be easily attached to Tara's arm.

Alternatively Tara is available without the dental unit and makes a perfect companion piece for the iM3 Pro X Dental Station. It can be used as a standalone with any of our cart solutions.




Round Dental Tray

Our roundhead dental tray gives greater comfort for the veterinary staff than the traditional square tray. Rather than a mesh or holes, a grid that goes all the way to the edge of the tray allows for more effective draining of liquids away from the animal's head no matter where on the tray you like to work.



Our adjustable bracket lets you lower the tray and the head of the animal by 5 cm. Or you can raise the tray up by 5 cm above the table to be level with the top of blankets or heated pads.



Draining and Cleaning

Based on the feedback from dental specialists, it is better to have a tray that can be removed and drained, than one that drains into a bucket. With Tara, there is less to clean and no annoying hoses or buckets where you want to put your knees. Thanks to our ingenious wave breakers, it is easy to carry the tray without spilling.

Removing the tray for draining and cleaning could not be easier. The tray detaches and reattaches with ease and yet remains amazingly stable when attached.



V Top Table

The stainless steel V top table is driven by four low-voltage motors and is designed to be as a silent as possible. Besides allowing the table to be used as a surgery table, the V top makes it easier to turn the animal over, gives better positioning ability and provides greater comfort for the animal during dentals.



Each plate on the V top has its own individual motor allowing them to move independently of each other, so whatever your needs, Tara can adapt effortlessly.



Tara from iM3 is a stable, durable, high end dental table, with a lot of innovative solutions. For the veterinary dentist, the Tara table will be a best friend for life.

Jens Ruhnau, TandDyreklinikken DVM, Specialdyrlaege, Dipl.EVDC, EBVS European Veterinary Specialist in Dentistry

Motorised Lifting Column

A motorized column provides effortless lifting and tilting of the table top. The pristine V top and bottom frame design enables easy cleaning and comfortable use. Furthermore, there are mains power sockets built into the table for possible accessories such as lights.



The operation of the lifting column and the tilt of the V top table is controlled by a wireless foot remote which means no additional wires on the ground.



Stable and Ergonomic


Tara has been designed to work with you and provide the most ergonomic veterinary dental experience available. From its maximum height of 115 cm to its lowest at 59 cm, Tara remains stable, even with heavy loads.

So, whether you like to stand up or sit down when using your hand instruments or working with your handpieces, Tara can be set to a perfect height.



Stainless Steel with Warming

We use only the highest quality materials in Tara, the main V top is made from stainless steel with optional warming available. We use infra red to heat our warming plates which transfers heat evenly across the surface of the table with no hot spots.



The dental tray itself is electro polished stainless steel. Electro polishing results in smooth polished surfaces which are almost inert, increasing resistance to oxidation, ensuring longer life and a high resistance to corrosive properties of antibacterial products.



Real World Design

Tara is ready for every patient and every eventuality. The table top dimensions are 160 x 60 cm with an optional 30 cm extension available, either for larger animals, or as a convenient place for monitoring equipment or surgical instruments.



For any liquids that might leak onto the V top there is a convenient pull out drain giving you







Neat and Tidy

To help keep your working space as organised and as tidy as possible, you can take advantage of the Tara's additional electric supply for up to four devices depending on the configuration of your Tara. So, whether it's lights, monitoring equipment, or warming mats; you will have fewer wires and cables running across the floor.

Furthermore, the Tara has standard mounting rails under the edges of the work surface on both sides, letting you mount accessories out of the way and saving valuable floor and table space.



Instrument Tray and Monitor Arm

To make it even more convenient, you can now also have up to two double-hinged arms on your Tara. You can choose to have a stainless steel instrument tray, made from the same high quality materials as the rest of the table.



Also available is our new monitor arm with a standard VESA connection allowing you to attach any type of screen or multi parameter equipment.

(screen not included)



Practical and Mobile

Everything about the Tara is designed for the real world. When in place, the foot break is applied and the heavy duty wheels are retracted into the base giving robust stability to the table even at full height.



When the foot brake is released, the wheels drop down and the table becomes mobile once again. This also allows ease of access when cleaning.




iM3 Dental Mat

Purposefully designed to fit, the popular iM3 Dental Mats are the perfect size and shape for the Tara dental tray. The mat fills the maximum area of the tray while still leaving the sides clear for veterinary staff to discard debris and extracted materials into the tray.



The iM3 Dental Mat provides comfort to patients and veterinary staff and at the same time allows liquids to drain away from the patient's head. Made from recyclable plastic and machine washable up to 60° C.



I cannot tell you how delighted we are with our two Tara tables! Originally it was one table for our new dental area but the design convinced us we needed a second in our surgical suite. The ease of use, ergonomics they provide us during surgery and the wonderful warmth they generate our patients, nurses and vets all very happy. I cannot image going back to a static dental table now.

See \mathbb{CARA} in action on our show room demonstration:





A-vet Smådyrklinikk, Norway



Martin Hedin, Ulvsby Smådjursklinik, Sweden



Sten Kokholm, Slagelse Dyrehospital A/S, Denmark



Tara in use as a surgery table, Busselton Vet Hospital

This table is excellent for veterinary dentistry. All of the table's positions are electronically controlled. It can tilt up or down, it is height adjustable which helps the operator get into a good ergonomic position (and saves your back), and it has a water collection area, so that the patient's head is always kept dry. The sides of the table can be tilted inwards which holds any size pet securely, as well as assisting with positioning for dental x-rays. I would recommend the Tara table to any clinician who is offering a complete dental service.

BVSc BDSc MACVSc (SA Surgery and Veterinary Dentistry)

Design for the real world. Choose the setup that fits your dental lifestyle.



Cat. No.



iM3 Pro 2000 on a Tara in iM3 ACE Europe



Tara with V top Extension for Surgery



iM3 ACE "Wet Pods", using Tara's unique dental tray with arm mounted dental units and instrument trays. Perfect for university and training centres, contact us for more information.

iM3 Tara	TB0001
Dontal Tray and Pracket	TB0002
Dental Tray and Bracket	
Table Mounted Arm for Dental Unit	TB0004
Table Extension - Flat - 30 cm	TB0005
V Top Extension - 40 cm	TB0012
Infra Red Warming	TB0006
Instrument Tray on Arm	TB0008
Monitor Arm with VESA Connection	TB0009
iM3 GS Deluxe Dental Unit Control Top	U3301T
iM3 GS Deluxe LED Dental Unit Control Top	U3302T
iM3 elite Dental Unit Control Top	U3400T
iM3 Pro 2000 Dental Unit Control Top	U3069T
iM3 Silent Hurricane Compressor	162000

Technical Data

Length (V-top only) – 120 cm Length (V-top + dental tray) – 160 cm Height adjustment – 59 - 115 cm Width (V-top) – 60 cm Table extension (optional) – 30 cm

Total weight – 95 kg Safe load – 160 kg Tilting -10 to +10 degrees. Motors – 4 pcs, 24V; IP 54

The Tara table is a dream. With the controls at your feet, it can move up, down, slant towards you or away, and the mobile sides mean you can position a patient on their back for x-rays with ease. The front is removable for ease of cleaning. Comfort is everything when you are facing into an extended procedure, and I could not recommend this table enough.

> Laura Finnegan, Veterinary Surgeon MVE O'Dowd Veterinary









iM3 Shona

Introducing the iM3 Shona, our new dental table that can double as a consult table with all the quality and reliability you expect from iM3. Compatible with the unique iM3 Dental Tray, with edge to edge drainage, anti-spill wave breakers and easy cleaning.

- Stainless steel
- Electropolished
- Motorised lifting column
- Wired hand control
- Heavy-duty, Tente® hospital-grade, lockable castors
- Tabletop: 1200 x 600 mm (without iM3 Dental Tray)
- Six tie down hooks to secure the patient
- Height: 580-1140 mm
- Safe workload: 150 kg
- Two-year warranty

iM3 Shona iM3 Dental Tray (sold separately) Cat. No SHN001

TB0007



iM3 Lia Dental Cart

Cat. No TL0001

Make any table a dental table with the iM3 Lia Dental Cart. Lia is a height adjustable, stainless steel cart that be placed against any prep table allowing you to take advantage of our unique curved dental tray and grid.

Comes complete with instrument tray, medical-grade lockable casters and ergonomic foot rest

Max height - 1025 mm Min height - 725 mm



iM3 Lia uses the same unique dental tray as iM3 Tara and iM3 Shona. Easily removed for cleaning and draining.



iM3 Lia features hospital grade, lockable casters

Accessories for iM3 Dental Tables

Additional iM3 Dental Tray - 40 cm

Cat. No TB0007

For busy practices you can use with either the iM3 Lia, iM3 Shona or iM3 Tara, giving you an extra iM3 Dental Tray to use while your other tray is being cleaned.

The iM3 Dental Tray has a curved design which gives greater comfort for the veterinary staff than the traditional 'square' tray. Rather than a mesh or holes, a grid that goes all the way to the edge of the tray allows for more effective draining of liquids away from the animal's head no matter where on the tray you like to work. The tray detaches and reattaches with ease and yet remains amazingly stable when attached.



NEW iM3 Feline Dental Tray - 20 cm

TB0015

All the great benefits of the iM3 Dental Tray in a new smaller tray for cats and small dogs.



Magnetic LED Light

TB0017

This creative design cleverly combines a LED flexible lamp with a strong magnetic base which can be attached to tables or instrument trays using an adhesive steel disc. With a 33 cm flexible gooseneck, it can be easily adjusted to illuminate any direction or area that is needed.

The newest technology: COB LED lighting source, 3 W low power consumption, 280 lm high brightness spot lighting, nonflickering 5000 K cool white colour.

Functional power switch on the 3-metre-long USB cable with three brightness levels (OFF, 15%, 40%, 100%) and timer settings (15 minutes, 30 minutes, 1 hour). Lamp can be powered by the supplied USB power adapter (minimum $5\,V$ 1A input), power bank or USB computer port.







Tables, Chairs and Lights

iM3 - The Veterinary Dental Company



iM3 Altra

With iM3 Altra we wanted to introduce the ultimate consult table for veterinary practices. Our beautiful new table is designed to look smart and professional, while maintaining all the practicality of iM3's expanding range of veterinary specific tables. We want iM3 Altra to be part of a great consult experience for you, your clients and your patients.

Our top priorities with iM3 Altra are ergonomics, quality and patient comfort. We believe these attributes shine through the innovative design. The hand-crafted acrylic surface is smoothly shaped, with no sharp edges or hard corners.

The motorised scissor lift runs on a powerful, integrated battery giving you free movement of iM3 Altra all day long from a single charge. The large battery capacity, combined with the heavy duty hospital grade castors and convenient, comfortable handles give amazing mobility and flexibility to the table.

The Irish word 'altra' means 'nurse' and with the sleek design, steady manoeuvrability and smart functionality of iM3 Altra we want our table to be just as essential to you as the best veterinary nurses.

IM3 Altra can raise or lower through a wide height adjustment, ranging from as low as 35 cm off the floor, all the way up to 110 cm tall. To keep it practical and simple, we have 360° access to the foot control buttons.

The smooth surfaces make cleaning the table quick and easy, meaning your iM3 Altra will continue to look as good as new for many years to come, impressing your clients and adding to the professional environment of your consult room.

iM3 Altra is available in three different and attractive colours: a lovely soft blue; a pretty pink and a striking green.









iM3 Altra - Blue

Cat. No ALTR01B

iM3 Altra - Pink

ALTR01P

iM3 Altra - Green

ALTR01G

Salli Saddle Chairs



The two-part Salli Saddle Chair gives you a strong sitting position.

Salli Saddle Chair offers you all the benefits of standing without any of the disadvantages. You sit in an active, balanced position which gives you countless health benefits and makes you alert and creative.



Having the correct height chair and having your feet under the hips positions you so that there is a vertical line from the ear to the heel, when seen from the side. In this position we are at our strongest, both physically and mentally.

The unique two-part seat makes the pelvis tilt into the upright position which enables the natural position of the spine; the neck and shoulder muscles can remain relaxed.

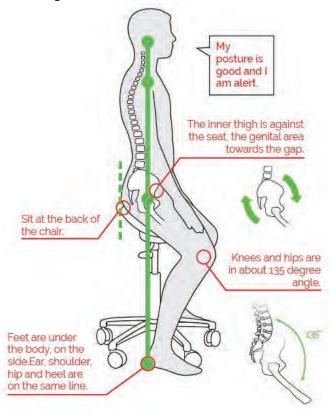
There is neither excessive warmth or harmful pressure in the genital area, so there is no need to lean away from that. You can have good posture and circulation for the whole day.

Salli – the modern sitting of today



- Movement
- Healthy back
- Deeper breathing
- Higher energy level
- Good posture
- Good circulation
- Mental strength
- Thought power

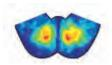




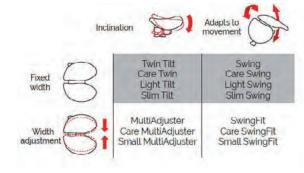
Sitting Pressure

The two-part seat with optimal ergonomic design is the prerequisite for sitting in good posture, with undisturbed circulation.





Expect to have an adaptation period of 2–3 weeks when the area around sitting bones may feel a little sore and you may have slight pains in the body and back muscles. After this period, your Salli Chair becomes a life-long friend!





Tables, Chairs and Lights

iM3 - The Veterinary Dental Company



Salli SwingFit

Cat. No SLSWFT

The swing mechanism of Salli SwingFit enables the seat to be tilted into every direction without a separate adjustment lever. Thus, you can exercise while sitting, which adds to the mobility and metabolism of the lower back, and activates the whole body.

- Two-part seat with or without inclination adjustment
- Artificial leather
- Hand controlled height adjustment with gas spring
- Maximum load 120 kg. Weight 11 kg
- Warranty 10 years



Salli SwingFit Small

SLSWFTS

Salli SwingFit Small is liked especially by people shorter than 170 cm. The same features and benefits of the Salli SwingFit but for those people with a smaller pelvis or tight muscles around the hips.

- Two-part seat with or without inclination adjustment
- Artificial leather
- Hand controlled height adjustment with gas spring
- Maximum load 120 kg. Weight 11 kg
- Warranty 10 years



Salli Small MultiAdjuster

SLMULTS

SLTWIN

SLSLI

SLSS

For those who want a narrower, two-part saddle chair where you can adjust the width and the angle of the seat. Salli Small MultiAdjuster is liked especially by people shorter than 170 cm.

- Ergonomically shaped, two-part seat
- Seat width adjustment and tilt adjustment
- Artificial leather
- Hand controlled height adjustment with gas spring
- Maximum load 120 kg. Weight 11 kg
- Warranty 10 years



Salli Twin

An excellent and ergonomic saddle chair for both genders, cool and healthy.

- Two-part seat with or without inclination adjustment
- Artificial leather
- Hand controlled height adjustment with gas spring
- Maximum load 120 kg. Weight 10.5 kg
- Warranty 10 years



Salli LightThe chair is light and provides great ergonomics at an affordable price.

- Single black polyurethane piece with a groove in the middle
- Height adjustment
- Black gas spring and plastic base, aluminum base available
- Maximum load 100 kg
- Chair weight 5.9 kg
- Finnish design
- Warranty 5 years. The chair must not be used or stored in temperatures lower than + 5 °C.



Salli Slim

Salli Slim has all the good qualities of a two-part saddle seat. Excellent for children and petite women.

- The ergonomic seat is black polyurethane with a groove in the middle
- Black gas spring and plastic base (Ø 480 mm)
- Maximum load 100 kg. Weight 5.6 kg
- Finnish design
- Warranty 5 years. The chair must not be used or stored in temperatures lower than + 5 °C.

www.im3vet.co.uk

www.im3vet.eu

iM3 - The Veterinary Dental Company

iM3 Veterinary Dental Lights

Larger spot for a true veterinary dental light.

The iM3 Veterinary Dental Lights use advanced LED technology, designed specifically for veterinary. Unlike human dental lights with small focus areas, our veterinary exclusive lights offer a lighted field of 300 x 200 mm at a distance of 1 meter.





Specifications

Power supply voltage - 24 Vac - 50/60Hz - 24 Vdc Power consumption - max 9 VA Lux - from 3,000 to 35,000* Light spot dimension - 300 x 200 mm* Cooling system - Static heat sink (no fan required) Handles - Removable and autoclavable * at a distance of 1 m



Field uniformity.

Thanks to the exclusive reflected light optical project, through the 258 small reflecting facets of the two parables, the iM3 Veterinary Dental Light avoids direct vision of the 2 LED from the light source. The lamp, at a distance of 1 meter, achieves a uniform lighted field of 300×200 mm.

Scialytic effect.

The scialytic effect of the iM3 Veterinary Dental Light generates an ellipse of only 9×6 mm. One of the main functions is to limit any shadows so that the doctor can count on an operating area that is clear and uniform. Its configuration is designed to produce a uniform beam from multiple spots. This reduces the presence of shadows to a minimum, the "scialytic" term comes Greek and stands for "dissolved shadows".

3D Rotation

Perfect balancing, combined with the exclusive 3D rotation system of the head on its optical axis, ensures optimal precision for light beam orientation, reducing the risk of glare to a minimum.

Spot 300 x 200 mm

 $\overline{\text{The}}$ 300 x 200 mm spot dimension and 35,000 LUX intensity, make the iM3 Veterinary Dental Light the ideal for multiple uses, ensuring a great versatility of use.

iM3 Veterinary Dental Light - Wall Mount	VDLWM1
iM3 Veterinary Dental Light - Floor Mount	VDLFM2
iM3 Veterinary Dental Light - Ceiling Mount 130 cm	VDLCM3
iM3 Veterinary Dental Light - Ceiling Mount 170 cm	VDLCM4

Cat. No VDRL13



iM3 LED Room Light - Sunlight

The first smart system solar spectrum LED ceiling light.

iM3 LED Room Light - Sunlight represents a new goal and benchmark in the room LED light field. The first ceiling light that is able to reproduce the same quality of natural sun light.

Direct and indirect lighting.

Multi-directional light to achieve an illumination that is always homogeneous and proportional to the environment, avoiding both shadow areas as well as a "cave" effect.

Custom illumination.

Adjustable light intensity based on the surgery conditions and the operating time thanks to:

- Remote control: 5 light scenarios pre-configured and also rewritable by the user.
- Mobile App: light scenarios that can be regulated via mobile phone, free of charge and compatible with iOS and Android operating systems.



6500 K of direct illumination and 4000 K of indirect illumination, in order to create the most suitable environment.



Specifications

Power absorbed - max 200 W Dimensions - 1,030 x 645 mm

Weight - 14.5 Kg

Lighting - up to 2,200 LUX (at a distance of 1.45 m) Colour temperature - Indirect 4,000 K / Direct 6,500 K

TM30 - Rf 97.3 | Rg 100.3

UGR - < 10



iM3 LED Room Light

The essential quality for operational and aesthetic needs.

Developed through the constant research for innovative and performing solutions for any veterinary clinic, iM3 LED Room Light is the ceiling light designed to satisfy operative and aesthetic requirements of a modern working environment.

Homogeneous lighting without shadow areas.

The iM3 LED Room Light uses the latest generation technologies to provide homogeneous lighting that is proportional to the work environment, reducing both the shadow areas as well as operator stress and visual fatigue. The ideal solution for those searching for a ceiling light with high level performance at a competitive price.

The colour rendition index > 90 and the colour temperature of 5,500 K, enable a realistic determination of colour and greater definition of details.

2.0 Use

A dedicated App available for iOS and Android allows the operator to select the optimal light level and create custom scenarios that can be stored and recalled at any time.

Cat. No VDRL12

Specifications

Power supply voltage - 220/240 Va - 50/60 Hz

Power absorbed - max 240 W Dimensions - 835 x 603 x 48 mm

Weight - 8 Kg

Lighting - up to 3,100 LUX (at a distance of 1.45 m)

Colour temperature - 5,500 K Colour rendering - >90



iM3 CR7 Vet

Dental X-Ray Scanner



Unsurpassed high resolution 25 lp/mm, Laser spot 12,5um, 1270dpi

- Scans a range of intra-oral plates from 0 5
- Specially designed rabbit image plates available
- Fast processing times (12 seconds size 2)
- Vet dental specific software
- Ten network licenses
- Two-year warranty
- iM3 factory direct technical support

It's the range of plate sizes and image quality that make the difference!

The iM3 CR7 Vet has the largest range of high-resolution image plates including sizes 0, 1, 2, 3, 4, 5 and specially shaped intra-oral plates for rabbits!

With DR systems you are often limited to size 2 only! Unlike CR plates that are thin and flexible the size 2 DR sensor is bulky, often too large for cats' or small dogs' mouths and not large enough for medium to large dogs, resulting in multiple radiographs being required to achieve a full mouth series as well as canine teeth.

The iM3 CR7 vet is the No.1choice!

iM3 CR 7 VET Dental X-Ray Scanner complete with software

Cat. No. X7001

The iM3 CR 7 Vet system includes:

- iM3 CR 7 image plate scanner and Vet-Exam software
- Ten network licences and PACS functionality
- Two year warranty with ongoing iM3 Technical Support
- Protective dust cover

The only scanner currently available worldwide with intra-oral plates for rabbits



Plate No.	SIZE	Cat. No
0	2 cm x 3 cm	X7100
1	2 cm x 4 cm	X7110
2	3 cm x 4 cm	X7120
3	2.7 cm x 5.4 cm	X7130
4	5.7 cm x 7.5 cm	X7140
5	5.7 cm x 9.4 cm	X7150
R3	2.2 cm x 5.4 cm	X7170







I have used a number of DR systems in the past, both in veterinary and human practice (Schick, Sirona, Kodak and Genoray), but I would have to say that the results and image quality that I am getting with the iM3 CR7 Vet is the best so far.

The advantages of the CR7 Vet over other DR systems when used in the veterinary environment include a unique range of plate sizes from size 0 up to size 5, which covers all pets from small to large. There is even an intraoral plate for rabbits."

Dr. Anthony Caiafa

BVSc BDSc MACVSc (SA Surgery and Veterinary Dentistry)

"You'd be hard pressed to find another piece of equipment that ticks those elusive three boxes of good investment more effectively."

Dramatically improves patient care and decision making

Delivers solid profit

Does not need a specialist level of training to deploy

Dr Dave Nicol, MRCVS.



Size 0 Lower mandible of small breed dog



Size 2 Feline lower incisors and canines



R3 - Rabbit molars



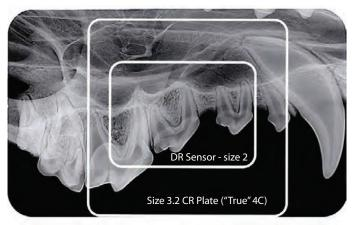
Dental Radiographs reveal underlying pathology

Intra-oral radiographs have revealed underlying pathology in: 1

- 27.8% of dogs where no abnormal findings were found on oral examination
- 41.7% of cats where no abnormal findings were found on oral examination

iM3 CR 7 Vet - The benchmark in digital X-ray imaging for veterinary dentistry

- Excellent quality, superior resolution images via Vet-Exam software
- Can be networked across ten PCs in the practice
- Full DICOM compliance ensures easy export of data
- Incredibly compact at 23 cm x 24 cm. Only 6 kg.
- Unique design protects unit and radiographs from dust, hair and particles that can reduce image quality
- Easily removed plate feeder for cleaning
- Plate feeder accepts all image plate sizes without the need to change loading cradles - unlike other systems
- Largest range of plate shapes
- Precision German manufacturing with full two-year warranty
- iM3 technical support



Size 5 Image Plate - only for the iM3 CR 7 VET

The CR7's image quality is unmatched. Having size 4 phosphor plates in addition to smaller plates makes this product superior to any digital computed dental radiography system."

Dr. Alexander M. Reiter Dipl. Tzt., Dr med.vet., Dipl. AVDC, EVDC Assoc Professor of Dentistry and Oral Surgery University of Pennsylvania School of Veterinary Medicine



Intuitive software for quick and easy operation

The synegistically designed and developed iM3 Vet-Exam Plus software offers a simple, easy to use interface.

The practice-friendly, vet-specific software allows easy identification of owner and animal specifics, evaluation of image, diagnosis and patient reports complete with radiographs.

Using the self-explanatory pictograms, the correct examination parameters can be quickly chosen. Thanks to the flexibility of the image plates, their application is easy and within seconds after the exposure, detailed images can be interpreted onscreen. Full DICOM compliance allows easy export of data to remote applications. DICOM send - optional.

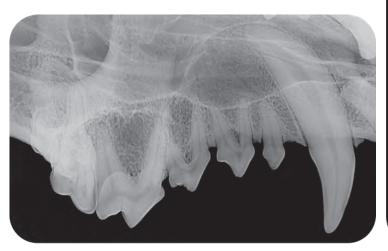
www.im3vet.eu

Size Matters – iM3 Dental X-Ray Canine, Feline & Rabbit Positioning Guides

iM3 CR7 VET SIZE 5 CANINE OVERVIEW

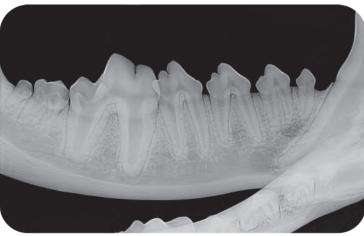
Full mouth overview in a large dog in only 6 images using a Size 5 CR image plate. Only available for iM3 CR 7 VET.















iM3 has designed a new technique to achieve a full mouth series of dental radiographs for every patient. The new technique called "Magic 6" allows you to achieve a full mouth series on small to large dogs and cats in less than five minutes with just six X-rays. It's that simple!

With this new technique, there are only three angles you need to use, 30°, 45°, and 55° and the iM3 Dental X-Ray Positioning Kit includes these angled guides and plate holders.

Forget trying to use a size 2 DR sensor to X-ray a full mouth in a dog. DR technology has limitations in veterinary dentistry, most notably the small size of the #2 sensor compared to the large size 5 as illustrated. DR sensors are also fragile and expensive to replace. CR plates have a long life and are low cost. The large format CR size 4 and 5 dental plates combined with the positioning guide make it possible to substantially reduce the number of x-rays required for a full mouth series in any animal.

IMPROVED iM3 X-RAY POSITIONING KIT

Complete set of accessories for easy dental X-ray positioning with minimal training!

Requires size 5 image plates and iM3 CR 7 VET Dental X-Ray Scanner. Works best with iM3 Revolution 4 DC.

7

iM3 - The Veterinary Dental Company

Cat. No

X8500

iM3 X-Ray Positioning Kit

Includes compete set of iM3 Positioning Angles, iM3 Bite Protectors and our iM3 Dental X-Ray Positioning Posters for canine, feline and now also rabbits.

NEW CANINE PROJECTIONS

New 70° angles provide the option of an alternate canine and incisor projection, useful for some breeds.

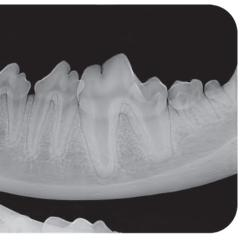


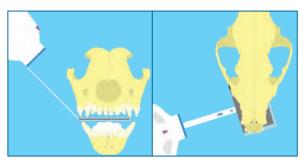




ALL NEW OVERVIEW POSITIONING POSTERS

New, larger illustrations make it easier to see at a glance. Canine, feline and rabbit posters included in the kit.





NEW RABBIT DENTAL X-RAY POSTER

Full-Mouth Intraoral Radiographic Survey in Rabbits Adriana Regalado, MVZ, DAVDC Loïc Legendre, DVM, FAVD, DAVDC, DEVDC



iM3 Bite Protectors

Safeguard your size 2, 4 and 5 image plates with these polycarbonate bite protectors.

iM3 Positioning Angles

Canine and feline length X-ray angle guides to give perfect distance and angle for full mouth dental X-ray overviews.

www.im3vet.eu

iM3 - The Veterinary Dental Company

CR 7 VET Image Plates and Sheaths

For the safety of the animal and the operator, as well as the longevity of the CR 7 developer and image plates, all sheaths must be treated as **single use only**. Cost of sheaths should be factored into all procedures.



Size 5+ CR 7 Image Plate

Cat. No X7150

- High resolution + image plates allow for full 25 lp/mm, only on iM3 CR 7 VET
- Size 5 is exclusive to iM3 CR 7 VET
- Largest veterinary intra-oral plates available
- 94 mm x 57 mm
- Sold as single

Size 5 Sheaths - 100 pieces

X7155D



Size 4+ CR 7 Image Plate

X7140

- High resolution + image plates allow for full 25 lp/mm, only on iM3 CR 7 VET
- Proper Size 4, don't mistake for smaller 4C
- 75 mm x 57 mm
- Sold as single

Size 4 Sheaths - 100 pieces

X7144D



NEW Size 4C+ CR 7 Image Plate

XC140

- High resolution + image plates allow for full 25 lp/mm, only on iM3 CR 7 VET
- Smaller than a proper Size 4, only useful in small dogs.
- 54 mm x 48 mm
- Sold as single

Size 4C Sheaths - 100 pieces

XC144D



Size 3+ CR 7 Image Plate

X7130

- High resolution + image plates allow for full 25 lp/mm, only on iM3 CR 7 VET
- 54 mm x 27 mm
- Sold in pack of 2

Size 3 Sheaths - 100 pieces

X7133D



Size 2+ CR 7 Image Plate

X7120

- High resolution + image plates allow for full 25 lp/mm, only on iM3 CR 7 VET
- 40 mm x 30 mm
- Sold in pack of 4

Size 2 Sheaths - 300 pieces

X7122D



Size 1+ CR 7 Image Plate

X7110

- High resolution + image plates allow for full 25 lp/mm, only on iM3 CR 7 VET
- 40 mm x 20 mm
- Sold in pack of 2

Size 1 Sheaths - 100 pieces

X7111D




Size 0+ CR 7 Image Plate

X7100

- High resolution + image plates allow for full 25 lp/mm, only on iM3 CR 7 VET
- 30 mm x 20 mm
- Sold in pack of 2

Size 0 Sheaths - 100 pieces

X7101D



NEW R3+ Rabbit CR 7 Image Plate

Cat. No X7170

- High resolution + image plates allow for full 25 lp/mm, only on iM3 CR 7 VET
- Exclusive to iM3 CR 7 VET
- Created based on the research of Adriana Regalado, MVZ, DAVDC and Loïc Legendre, DVM, FAVD, DAVDC, DEVDC
- Includes Rabbit Positioning Poster, "Full-Mouth Intraoral Radiographic Survey in Rabbits"
- 54 mm x 22 mm
- Use with Size 3 sheaths
- Sold in pack of 2

Sheaths - 100 pieces

IM3°

X7133D



Image Plate Cleaning Wipes

Safe to use on iM3 CR 7 Image Plates

- Removes blood and dirt
- Do not use any other products to clean iM3 Image Plates
- Sold in pack of 10 individually sealed wipes

Cat. No X7191



NEW Dental X-Ray Mat

Cat. No XM040

- A 40 cm x 40 cm mat for use under the patient's head
- Low lead type, made up of a layer of lead and a layer of antimony:
 - 0.5 mm thickness is equivalent to the protection given by 0.5 mm of lead
 - 0.50 mm LE (Lead Equivalence), Bilayer attenuate approx. 99.5% of radiation at 60-70 kvp
- Lighter and easier to look after than true lead mats
- Absorbs radiation, reducing scatter during dental X-ray when not using lead lined tables
- Safer for the patient and practitioner
- Sealed and waterproof, making it easy to disinfect
- Reducing scatter in X-ray images also improves contrast



Veterinary Dental X-Ray Education

We have a range of great videos on our on-line education section to help you with veterinary dental X-ray, including this great guide on how to achieve full mouth X-rays using our exclusive positioning kit (X8500).

Want more?

In our on-line education section at www.im3vet.eu you'll find videos on interpretation, advanced X-ray techniques, software tutorials and webinars including how to market dentistry and X-ray to your clients!





The iM3 Revolution 4DC X-Ray Generator features the latest technology. The full-swivel ball-joint is revolutionary in every sense. The tube head revolves freely around the sphere so that practically any position can be achieved, including vertical. An automatic touch-sensitive lock-on/lock-off device enables effortless repositioning of the tube head between exposures.

Comfortable grip

Ergonomically shaped areas on either side of the tube head make rapid positioning easy and effortless to achieve. Right at your finger tips.

Touch-sensitive zones

Two conveniently placed touch sensitive zones unlock the tube head for quick and easy positioning. As soon as the operator lets go, the tube head locks into place with great precision.

Lightweight and compact

Revolution 4DC is equipped with a 12"X-ray collimator almost entirely integrated into the tube head body. This makes the tube head itself a more compact lightweight component than would otherwise be possible. The unique tube head design, together with the stable aluminium arms, make this unit effortless to manoeuvre.

Simple wireless control

One handheld wireless digital control device allows you to program the unit from wherever you are in the surgery. There are no other wall-mounted or wired control panels to worry about. Easy to use and easy to handle, the control device offers a full range of intuitive exposure scenarios designed to make correct X-ray acquisition a straightforward process. No more complex programming or button-crowded panels. The Revolution 4DC automatically defines the correct exposure by selecting the region of interest.

Revolution 4DC floor stand





Precision Imaging

Specifically conceived for digital X-ray imaging, the constant potential tube head combined with the smallest focal spot available for intra-oral imaging (0.4 mm) guarantees consistently sharp images.

iM3 Revolution 4DC Multi-Mode

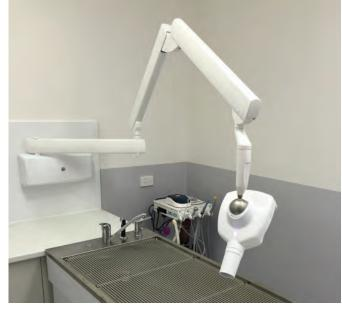
Totally automatic choice of the most appropriate combination of technical factors. KV, mA and exposure time are determined according to patient size and anatomical region of interest.

Health and Safety

Revolution 4DC, with its constant potential, high frequency X-ray generator, significantly reduces radiation dosage compared to traditional X-ray units. Not only is the most harmful, low energy radiation almost completely eliminated thanks to high-efficiency generator, but the embedded 12" collimator minimizes the exposed bodily surface and increases the X-ray parallelism. This leads to better image quality and higher regard for patient's health.

Technical data

Generator	Constant potential, microprocessor controlled
Operating frequency	145 - 230 KHz (175 KHz typical)
Focal spot	0.4 mm, (IEC 336)
Anode current	4, 8 mA
Voltage (kV setting)	60, 65, 70 kV
Exposure time	0.010 - 1.000 sec, R10 and R20 scale
Irradiated field	Ø 60 mm round
Total filtration	2.5 mm Al



Line voltage	50/60 Hz, 115V ± 10% or 230V ± 15%
Duty cycle	Self regulating, continuous operation up to
	1s/60s
Stability	Automatic touch-sensitive lock-on/lock-off
	(HyperSphere)
Arm extension	Available in 3 lengths: 40 cm - 60 cm - 90 cm
Max arm extension	230 cm, from wall
Certification	CE 0051, cCSAus, FDA approved



NEW iM3 MyRay

The new iM3 MyRay Dental X-Ray Generator joins our range, with all the same precision and quality of the iM3 Revolution but with a traditional human double-hinge system in place of the Revolution's full-swivel ball-joint.

Trolley and wall mount options available.

Cat. No X4000

Cat. No

X1500

1.5 kg 254 mm

PORT-XIV[™] Technical Specifications & Dimensions

X-ray Generator	Tube Voltage	70 kV
	Tube Current	2 mA
X-ray Control	Focal Spot	0.4 mm
	Exposure Time Set	56 Steps (0.05 – 1.6 sec)
Weight	Main Body	1.5 kg
Dimensions	Main Body	140 x 173 x 254 (mm)

PORT-X IV Portable Dental X-Ray

The new PORT-X IV provides total portability combined with the latest digital technology.

- Light and small, enabling total portability and use in any location
- Small dose of radiation, ensuring patient and operator safety
 - High performance tube and HFG, providing sharp and clear images
 - Designed for use with both digital sensors and CR image plates
- Supplied with remote operating switch and scatter shield
- Fixed kV (70) and mA (2) means the only variable is the exposure time
- X-ray tube manufactured by Toshiba
- Includes back scatter shield

National radiology guidelines vary on the use of handheld generators. Please contact us for availability in your country.

ww.im3vet.eu

Veterinary Cone Beam CT that's small and portable, ideal for any veterinary clinic!



CT technology is ideal for providing high-quality 3D images, but full-sized CT scanners are expensive and impractical in a veterinary clinic setting. Outsourcing your patients for CT scans to remote imaging providers delays diagnosis and treatment, and causes stress to your patient and the owner. VetCAT gives you control over the timing and quality of your scans—at your patient's point of care.

VetCAT equips you with an easy-to-use, fast, non-invasive tool to accurately assess your patient's condition in real time during exams.

Discover the disease you may have otherwise missed. While 2D X-ray systems give you a basic, planar view of the anatomy, they do not allow you to see what lies behind and around the region of interest. VetCAT enables you to view the anatomy in all three planes, giving you a more complete picture of your patient's condition, and enabling you to better understand the anatomy you are about to approach clinically. Armed with high-quality 3D images, you can avoid delays and uncertainty and work more efficiently and effectively.

Once you have a diagnosis and treatment plan in mind, VetCAT makes it easy for you to share images of your patient's condition with the owner, so they can better understand the nature of their pet's injury or disease. This empowers them to authorise treatment and knowledgeably and proactively assist with post-treatment compliance.

VetCAT Cone Beam CT Scanner

Cat. No CNBVET

High-quality 3D imaging is invaluable for accurate diagnosis and treatment. VetCAT is a cone beam CT scanner designed to be used by veterinarians and staff in the clinic.

VetCAT is small and portable—ideal for a veterinary clinic setting. Its compact size makes it easy to store and access when you need it. With four-wheel steering that turns on a dime, VetCAT rolls easily into position for scans on demand. VetCAT is easy to use and generates scans in less than one minute. Because VetCAT is self shielded, there is often no need for a dedicated scanning room or expensive room shielding.

VetCAT generates high-quality, fully 3D images with submillimeter resolution and geometrical accuracy superior to multi-slice, full-body CT scanners.

Since VetCAT can be used intraoperatively, it enables you to precisely visualize your surgical margins and ensure the completeness of your surgical intervention before closing.

Medical head and neck surgeons have reported that, when they use Xoran's CT technology, they have altered their original surgical plan and intraoperative decision making in 25-30% of their cases.





Radia	tion Shielding	Self-shielded
Field-	of-view, Axial	~14 cm
Field-	of-view, Cross-sectional	~24 cm
Slice	Thickness	≥ 0.1 mm
Recor	nstruction Time	<60 sec. / 600 frames
Comp	patibility	DICOM, PACS, WORKLIST
Electr	rical	120v/220v standard outlet
Patier	nt Holder Composition	Carbon Fiber
Syste	m Dimensions	32" x 47" x 60"
Weigh	ht	482 lbs
Gantr	y Opening Dimensions	16" x 21.5" x 17"
Gantr	y Rotation	360°
Mobil	ity	Battery-operated during movement
Data I	Backup	Automatic via XoranConnect

VetCAT On-line

4

Click here to find VetCAT webinars and view the full VetCAT brochure on our website.

Xoran have introduced a full-body system, the vTRON.

vTRON - Full Body CBCT

Cat. No CNBTRON

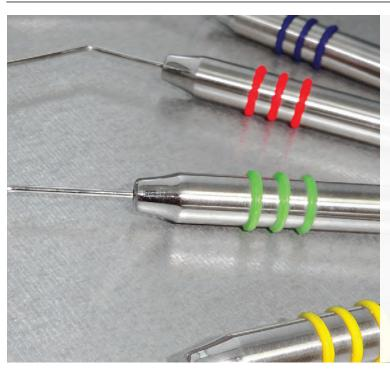


115.6 cm

Dir We Efff Ga Po Lin Lin Pea Prr Sta Rey

Space	
Dimensions	11.5 cm W, 74.2 cm L and 166.4 cm H
Weight	225 kg
Effective Bore Size	73.7 cm diameter
Gantry Rotation	360 degrees
Power	
Line Voltage	~120V
Line Frequency	50-60 Hz
Line Current	5 A Standby
Peak Current	10 A Max
Protocols	
Standard Resolution	0.3 mm
Region of Interest	≥ 0.07 mm





Endodontic and Restoration Hand Instruments

New range of endodontic and restoration instruments from iM3 made from quality stainless steel.

Our colour-coded silicon bands provide ergonomic grip on the instrument and at the same time they denote size and help identify the different working ends.

iM3 hand instruments are developed with the guidance of veterinary dental specialists and are backed by a lifetime warranty.





iM3 Holmstrom Plugger and Spreader Instruments

Spreaders are round, smooth tapered instruments with a point. Used for laterally condensing filling materials by spreading it against the canal wall. Pluggers are flat ended with smooth, round tapered sides. Used to condense filling materials apically into the canal.

Holmstrom Plugger and Spreader No 20

Cat. No EHPS20



Holmstrom Plugger and Spreader No 35

EHPS35



Holmstrom Plugger and Spreader No 50

EHPS50



Holmstrom Plugger and Spreader No 65

EHPS65

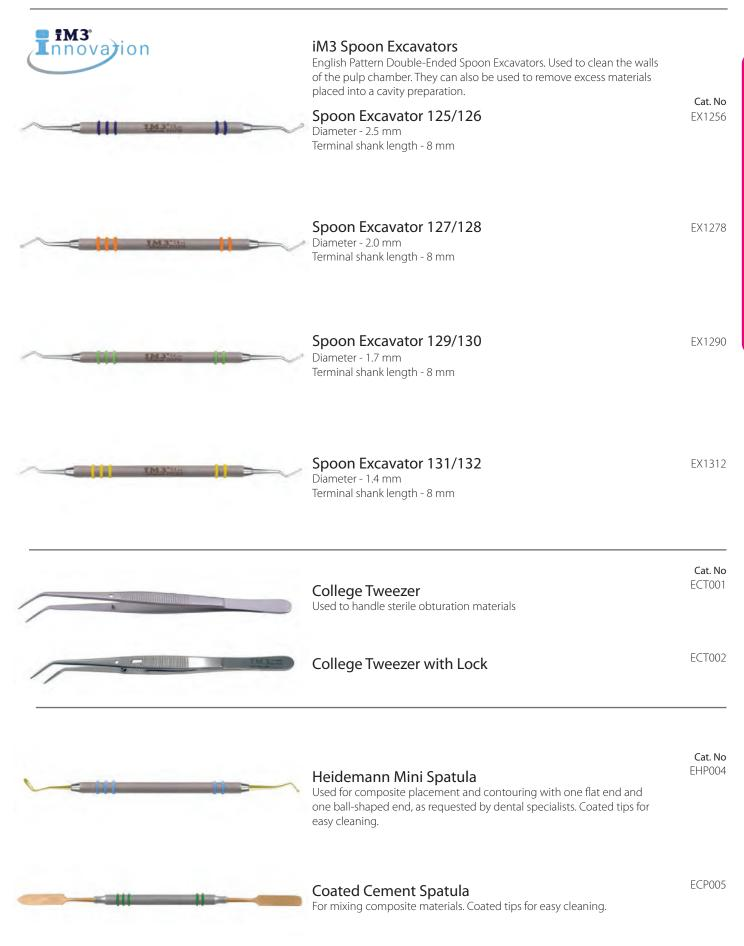


Holmstrom Plugger and Spreader No 90

EHPS90

Advanced Dentistry

iM3 - The Veterinary Dental Company





iM3 Amalgam Carriers

Double-Ended Amalgam Carrier, used to collect, transport and dispense amalgam or mineral trioxide aggregate (MTA) into prepared cavities. Coated for easy cleaning.



Double-Ended Amalgam Carrier - Mini & Regular

Mini Carrier - 1.5 mm Regular Carrier - 2.0 mm Cat. No EAC001



Double-Ended Amalgam Carrier - Regular & Large

Regular Carrier - 2.0 mm Large Carrier - 2.8 mm EAC002



Double-Ended Amalgam Carrier - Large & Jumbo

Large Carrier - 2.8 mm Jumbo Carrier - 3.2 mm EAC003



iM3 Plastic Filling Instruments

Used in the application of restorative materials. Coated tips for easy cleaning.



Plastic Filling Instrument 1T

Double-Ended Plastic Filling Instrument 1T - Small Beaver Tail

Cat. No EPF001



Plastic Filling Instrument 2T

Double-Ended Plastic Filling Instrument 2T - Small and Large Size Barrel Shape Ends

EPF002



Plastic Filling Instrument 3T

Double-Ended Plastic Filling Instrument 3T - Large Beaver Tail

EPF003



Plastic Filling Instrument 4T

Double-Ended Plastic Filling Instrument 4T - Small and Large Size Ball Shape Ends

EPF004

ENDSTA2

iM3 - The Veterinary Dental Company

iM3 Complete Endodontic and Restoration Instrument Kit - 19 Pieces



Contains:

Spoon Excavator 125/126 Spoon Excavator 127/128

Spoon Excavator 129/130

Spoon Excavator 131/132

Holmstrom Plugger & Spreader 20

Holmstrom Plugger & Spreader 35

Holmstrom Plugger & Spreader 50

Holmstrom Plugger & Spreader 65

Holmstrom Plugger & Spreader 90

College Tweezer

Plastic Filling Instrument 1T

Plastic Filling Instrument 2T

Plastic Filling Instrument 3T

Plastic Filling Instrument 4T

Amalgam Carrier Mini

Amalgam Carrier Regular

Amalgam Carrier X Large

Heidemann Mini Spatula with coated tips

Cement Spatula

Supplied with an iM3 stainless steel instrument tray



iM3 Finger Pluggers and Spreaders

Finger Plugger (Steel) - Set of Six

Cat. No. PLU1540

Pluggers are used to vertically condense gutta percha during root canal procedures

ISO 0.15 to 0.40 - 25 mm length One of each size supplied in this six-piece set



Finger Spreader (Steel) - Set of Six

SP1540

Spreaders are used to laterally spread gutta percha in root canal procedures

ISO 0.15 to 0.40 - 25 mm length One of each size supplied in this six-piece set



Rubber Dam Punch

Ainsworth Rubber Dam Punch For punching precise holes into rubber dams. Five sizes accessible by simple rotating element.

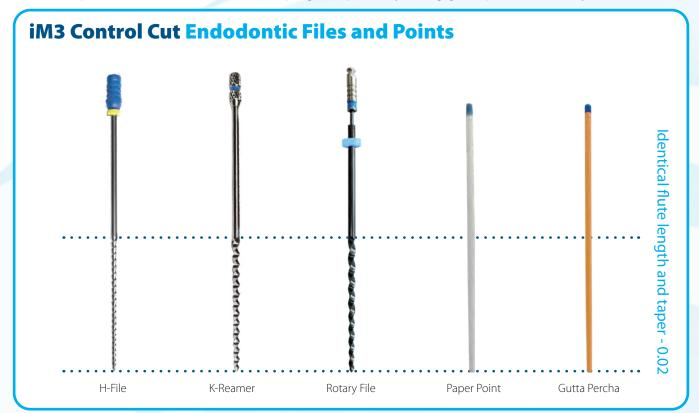
Cat. No RDP001

iM3 Control Cut Endodontic Range



iM3 Control Cut brings a universal approach to veterinary endodontics.

We use the same taper across our entire endo range including hand files, rotary files, gutta percha and paper points. So whether you use a manual, rotary, or hybrid approach to your endo procedures, the iM3 Control Cut delivers precise and controlled canal shaping and perfectly fitting gutta percha for every treatment.



The taper on all iM3 Control Cut manual files and rotary files is 0.02. We also use an identical flute length on all files (16 mm flute on 31 mm files, 30 mm flute on 60 mm files and above). iM3 Control Cut Gutta Percha and Paper Points will always match perfectly with their corresponding manual and rotary files. There is no need to stock multiple tapers of GP or PP, reducing costs, saving space and making it as simple as possible.

With iM3 Control Cut, it's possible to move from manual approach to rotary and back again, while still maintaining a consistent canal shape. Thanks to the Nickel Titanium (Ni-Ti) material used in our rotary files and our Ni-Ti option for manual files, you can even hybrid your approach when working in curved canals.

iM3 Control Cut was designed for veterinary use with the guidance of some of the top veterinary dentists in the world. "The iM3 Control Cut Rotary Endo is amazing. A previous endo in the canine of a 13-year-old Husky did not satisfy my standards, so I decided to re-do the root canal. As the canals of elderly teeth are narrow and hard to shape by hand, this time I used the iM3 Endo Rotary to see the difference. Well, I was amazed by the results as seen in the attached x-rays.

You cannot achieve good performance in veterinary dentistry without quality equipment and knowledge. iM3 provides all the equipment needed for acquiring excellence in veterinary dentistry. If you want to achieve proficiency in veterinary dentistry, you should start from the very beginning with iM3. Love you guys!"

Dr. Raluca Ioana Nedelea DMD

iM3 Control Cut—another original iM3 idea.







H-Files

K-Reamers

Rotary Files








Lentulo Spirals

Gutta Percha Points

Paper Points







Barbed Broaches

Gates Glidden

Microbrushes







File Holders

Condensers

Pathfinder Files

iM3 Control Cut Manual Files

K-Reamers

Used in a clockwise turning movement. K-Reamers are designed to follow the canal and minimise ledging. K-Reamers have less turns on the active part than K-files.



H-Files

H-Files or Hedstrom Files, are used in a filing up and down action to file and shape the root canal. Some specialists prefer H-Files on straight canals. H-Files are very efficient at removing dentine on the out-stroke, with poor fracture resistance in rotation.



Steel Files

H-Files and K-Reams that are made from steel have high durability and reliability. While they have an element of flexibility, it is not as much when compared with



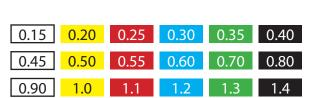
Ni-Ti Files

H-Files and K-Reamers made from nickel titanium or Ni-Ti give them increased strength and significantly greater flexibility compared with steel.

ISO Sizes and Lengths

H-Files and K-Reamers from iM3 are available in four different lengths, meaning we have files suitable for all sizes of animals from feline to equine and even large zoo animals. The lengths listed refer to the overall file length and the working lengths are 30 mm, apart from 31 mm files which have a working length of 16 mm.

H-Files and K-Reamers are produced in coloured coded ISO sizes from 0.15 to 1.4 as follows:




Gutta Percha Points and Paper Points share the same ISO Size Colour coding.

Files and Reamers are intended to be single use and the cost factored in to each procedure.





80 mm



120 mm

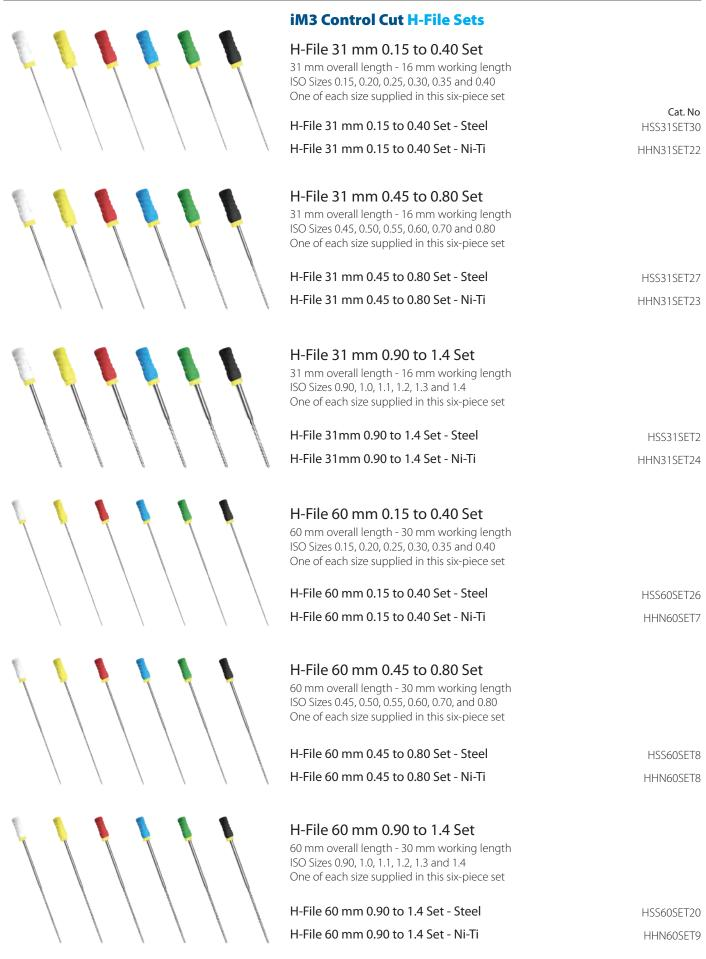
Advanced Dentistry

iM3 - The Veterinary Dental Company

ISO	31 mm	60 mm	80 mm	120 mm	31 mm	60 mm	80 mm
Sto		eel			Ni-Ti		
0.15	HSS31156	HSS60154	HSS80154	HSS12154	HHN31156	HHN60154	HHN80156
0.20	HSS31206	HSS60204	HSS80204	HSS12204	HHN31206	HHN60204	HHN80206
0.25	HSS31256	HSS60256	HSS80254	HSS12254	HHN31256	HHN60254	HHN80256
0.30	HSS31306	HSS60306	HSS80304	HSS12304	HHN31306	HHN60304	HHN80306
0.35	HSS31356	HSS60356	HSS80354	HSS12354	HHN31356	HHN60354	HHN80356
0.40	HSS31406	HSS60406	HSS80404	HSS12404	HHN31406	HHN60404	HHN80406
0.45	HSS31456	HSS60456	HSS80454	HSS12454	HHN31456	HHN60454	HHN80456
0.50	HSS31506	HSS60506	HSS80504	HSS12504	HHN31506	HHN60504	HHN80506
0.55	HSS31556	HSS60556	HSS80554	HSS12554	HHN31556	HHN60554	HHN80556
0.60	HSS31606	HSS60606	HSS80604	HSS12604	HHN31606	HHN60604	HHN80606
0.70	HSS31706	HSS60706	HSS80704	HSS12704	HHN31706	HHN60704	HHN80706
0.80	HSS31806	HSS60806	HSS80804	HSS12804	HHN31806	HHN60804	HHN80806
0.90	HSS31906	HSS60906	HSS80906	HSS12906	HHN31906	HHN60906	HHN80906
1.0	HSS3116	HSS60106	HSS8016	HSS1216	HHN3116	HHN6016	HHN8016
1.1	HSS31116	HSS60116	HSS80116	HSS12116	HHN31116	HHN60116	HHN80116
1.2	HSS31126	HSS60126	HSS80126	HSS12126	HHN31126	HHN60126	HHN80126
1.3	HSS31136	HSS60136	HSS80136	HSS12136	HHN31136	HHN60136	HHN80136
1.4	HSS31146	HSS60146	HSS80146	HSS12146	HHN31146	HHN60146	HHN80146
0.15	KRS31156	KRS60154	KRS80154	KRS12154	KRN31156	KRN60154	KRN80156
0.20	KRS31206	KRS60204	KRS80204	KRS12204	KRN31206	KRN60204	KRN80206
0.25	KRS31256	KRS60256	KRS80254	KRS12254	KRN31256	KRN60254	KRN80256
0.30	KRS31306	KRS60306	KRS80304	KRS12304	KRN31306	KRN60304	KRN80306
0.35	KRS31356	KRS60356	KRS80354	KRS12354	KRN31356	KRN60354	KRN80356
0.40	KRS31406	KRS60406	KRS80404	KRS12404	KRN31406	KRN60404	KRN80406
0.45	KRS31456	KRS60456	KRS80454	KRS12454	KRN31456	KRN60454	KRN80456
0.50	KRS31506	KRS60506	KRS80504	KRS12504	KRN31506	KRN60504	KRN80506
0.55	KRS31556	KRS60556	KRS80554	KRS12554	KRN31556	KRN60554	KRN80556
0.60	KRS31606	KRS60606	KRS80604	KRS12604	KRN31606	KRN60604	KRN80606
0.70	KRS31706	KRS60706	KRS80704	KRS12704	KRN31706	KRN60704	KRN80706
0.80	KRS31806	KRS60806	KRS80804	KRS12804	KRN31806	KRN60804	KRN80806
0.90	KRS31906	KRS60906	KRS80906	KRS12906	KRN31906	KRN60906	KRN80906
1.0	KRS3116	KRS60916	KRS8016	KRS1216	KRN3116	KRN6016	KRN8016
1.1	KRS31116	KRS609116	KRS80116	KRS12116	KRN31116	KRN60116	KRN80116
1.2	KRS31126	KRS609126	KRS80126	KRS12126	KRN31126	KRN60126	KRN80126
1.3	KRS31136	KRS609136	KRS80136	KRS12136	KRN31136	KRN60136	KRN80136
1.4	KRS31146	KRS609146	KRS80146	KRS12146	KRN31146	KRN60146	KRN80146
table you can fin	d the ordering co	odes for all the di	fferent H-Files an	nd K-Reamers in c	our range. These a	re sold in packs o	of either four

In this table you can find the ordering codes for all the different H-Files and K-Reamers in our range. These are sold in packs of either four or six pieces and the quantity is denoted by the last number of the ordering code.

On the following pages you can find our files available to order as sets. Whether you are starting out, or you are replenishing your file sets, we've got you covered.



Cat. No.

iM3 - The Veterinary Dental Company



H-File 80 mm 0.15 to 0.40 Set

80 mm overall length - 30 mm working length ISO Sizes 0.15, 0.20, 0.25, 0.30, 0.35, and 0.40 One of each size supplied in this six-piece set

 H-File 80 mm 0.15 to 0.40 Set - Steel
 HSS80SET4

 H-File 80 mm 0.15 to 0.40 Set - Ni-Ti
 HHN80SET19

H-File 80 mm 0.45 to 0.80 Set

80 mm overall length - 30 mm working length ISO Sizes 0.45, 0.50, 0.55, 0.60, 0.70, and 0.80 One of each size supplied in this six-piece set


 H-File 80 mm 0.45 to 0.80 Set - Steel
 HSS80SET5

 H-File 80 mm 0.45 to 0.80 Set - Ni-Ti
 HHN80SET20

H-File 80 mm 0.90 to 1.4 Set

80 mm overall length - 30 mm working length ISO Sizes 0.90, 1.0, 1.1, 1.2, 1.3 and 1.4 One of each size supplied in this six-piece set

H-File 80 mm 0.90 to 1.4 Set - Steel HSS80SET6
H-File 80 mm 0.90 to 1.4 Set - Ni-Ti HHN80SET21



H-File Complete Starter Set

Includes one each of:

31 mm overall length - 16 mm working length ISO Sizes 0.15, 0.20, 0.25, 0.30, 0.35, 0.40, 0.45, 0.50, 0.55, 0.60, 0.70, 0.80, 0.90, 1.0, 1.1, 1.2, 1.3 and 1.4

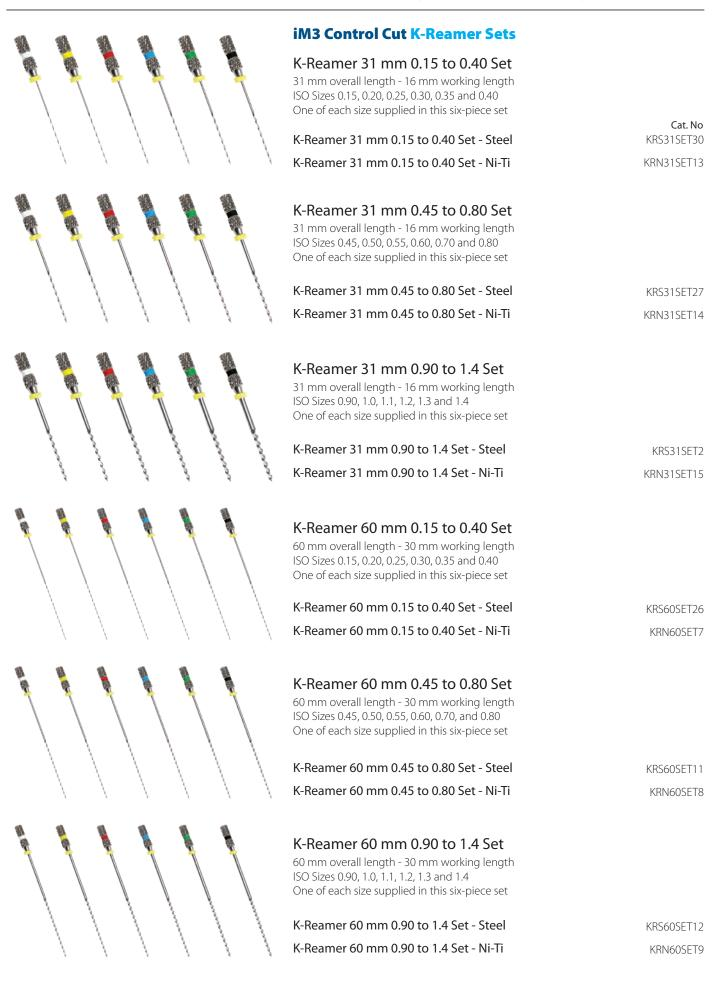
60 mm overall length - 30 mm working length ISO Sizes 0.15, 0.20, 0.25, 0.30, 0.35, 0.40, 0.45, 0.50, 0.55, 0.60, 0.70, 0.80, 0.90, 1.0, 1.1, 1.2, 1.3 and 1.4

80 mm overall length - 30 mm working length ISO Sizes 0.15, 0.20, 0.25, 0.30, 0.35, 0.40, 0.45, 0.50, 0.55, 0.60, 0.70, 0.80, 0.90, 1.0, 1.1, 1.2, 1.3 and 1.4

H-Files or Hedstrom Files, are used in a reciprocating movement to file and shape the root canal.

Files and reamers are intended to be single use and the cost factored into each procedure.

H-File Complete Starter Set - Steel H-File Complete Starter Set - NiTi HSSSTA5 HRNSTA6





K-Reamer 80 mm 0.15 to 0.40 Set

80 mm overall length - 30 mm working length ISO Sizes 0.15, 0.20, 0.25, 0.30, 0.35, and 0.40 One of each size supplied in this six-piece set

Cat. No K-Reamer 80 mm 0.15 to 0.40 Set - Steel KRS80SET4 K-Reamer 80 mm 0.15 to 0.40 Set - Ni-Ti KRN80SET16

K-Reamer 80 mm 0.45 to 0.80 Set


80 mm overall length - 30 mm working length ISO Sizes 0.45, 0.50, 0.55, 0.60, 0.70, and 0.80 One of each size supplied in this six-piece set

K-Reamer 80 mm 0.45 to 0.80 Set - Steel KRS80SET5 K-Reamer 80 mm 0.45 to 0.80 Set - Ni-Ti KRN80SET17

K-Reamer 80 mm 0.90 to 1.4 Set

80 mm overall length - 30 mm working length ISO Sizes 0.90, 1.0, 1.1, 1.2, 1.3 and 1.4 One of each size supplied in this six-piece set

K-Reamer 80 mm 0.90 to 1.4 Set - Steel KRS80SET6 K-Reamer 80 mm 0.90 to 1.4 Set - Ni-Ti KRN80SET18



K-Reamer Complete Starter Set

Includes one each of:

31 mm overall length - 16 mm working length ISO Sizes 0.15, 0.20, 0.25, 0.30, 0.35, 0.40, 0.45, 0.50, 0.55, 0.60, 0.70, 0.80, 0.90, 1.0, 1.1, 1.2, 1.3 and 1.4

60 mm overall length - 30 mm working length ISO Sizes 0.15, 0.20, 0.25, 0.30, 0.35, 0.40, 0.45, 0.50, 0.55, 0.60, 0.70, 0.80, 0.90, 1.0, 1.1, 1.2, 1.3 and 1.4

80 mm overall length - 30 mm working length ISO Sizes 0.15, 0.20, 0.25, 0.30, 0.35, 0.40, 0.45, 0.50, 0.55, 0.60, 0.70, 0.80, 0.90, 1.0, 1.1, 1.2, 1.3 and 1.4

Used in a clockwise turning movement, K-Reamers have less turns on the active part than K-Files.

Files and reamers are intended to be single use and the cost factored into each procedure.

K-Reamer Complete Starter Set - Steel K-Reamer Complete Starter Set - Ni-Ti

KRSSTA3 KRNSTA4

iM3 Control Cut Rotary Files

Introducing the new veterinary-specific rotary endodontic system from iM3, featuring a low-breakage design, and perfectly matched with our manual files to allow seamless flow between manual, rotary and hybrid approaches.

A specifically constructed breakpoint means that if a file does break, it happens outside of the canal and it can easily be removed. You can have complete confidence working with iM3 Control Cut.

Each file has a specific threshold so that the stress required to break at the breakpoint is proportional to the file's ISO. The stronger the file, the stronger the breakpoint.

Flexible Nickel Titanium (Ni-Ti) rotary files bend to the curvature of the canal reducing the need to create a secondary access.

Available in 31 mm and 60 mm lengths and perfectly designed for small animal dentistry, they provide the same tactile feel as our Ni-Ti manual files.

The iM3 Control Cut product range features a consistent taper of 0.02 across our entire endo range including hand files, rotary files, gutta percha and paper points.

So, whether you use a manual, rotary, or hybrid approach to your endo procedures, the iM3 Control Cut delivers precise and controlled canal shaping and perfectly fitting gutta percha for every treatment.





iM3 Control Cut Rotary Files come in a full range of ISO sizes, from the smallest to the largest with no missing sizes—just like our manual files.

Colour-coded bands identify the ISO, and notches denote which ISO phase they belong to making them uniquely quick and easy to visually identify.

Pre-fitted endodontic stop is colour coded to the file's ISO, further helping with quick identification.

Unlike other rotary systems that cut the entire length of the file, iM3 Control Cut Rotary Files have a flute length in line with manual files making them popular for being nonaggressive and reducing the risk of common debridement complications such as ledges and zipping.

The iM3 Rotary Endo system is fantastic and a real game changer. This machine makes shaping canals a lot easier with well-measured files that looked good for use even after two procedures.

I had no problems identifying the sizes I needed, especially with their colour coordination and size markers. I would be surprised if a machine like this does not lead to more vets doing root canals in future.

It took me ages to get a feel for how the canal is on the inside and if I had created a ledge or transported the walls etc. Your machine did it all for me but without my manual mistakes. The post-op images of my cleaned and shaped canal were compelling.

Nora Schwitzer, Nora Vet Dentistry

Rather than the common 30° cutting tip, iM3 Control Cut Rotary Files have a wider, 85° angled non-cutting tip that does not risk cutting through the tooth apex when shaping near the base of the canal. iM3 Control Cut lives up to its name!

iM3 Control Cut Rotary Files

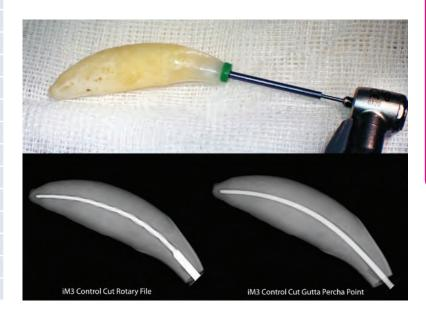
Control Cut Rotary Files

31 mm 60 mm ISO Cat. No RE60256 RE31256 0.25 RE31306 RE60306 0.30 RE31356 RE60356 0.35 0.40 RE31406 RE60406 RE31456 RE60456 0.45 0.50 RE31506 RE60506 RE31556 RE60556 0.55 0.60 RE31606 RE60606 0.70 RE31706 RE60706 0.80 RE31806 RE60806 RE31906 RE60906 0.90 1.0 RE31106 RE60106 RE60116 RE31116 1.1 1.2 RE31126 RE60126 1.3 RE31136 RE60136

RE31146

iM3 Control Cut Files are sold in packs of six. Available sets are listed below. Whether you are starting out, or you are replenishing your file sets, we have you covered.

All our iM3 Control Cut Rotary Files have a 0.02 taper, exactly matching Gutta Percha and Paper Points, as well as our H-Files and K-Reamers.





1.4

iM3 Control Cut Rotary Files ISO 0.25 to 0.60 - 8 pack

ISO Sizes 0.25, 0.30, 0.35, 0.40, 0.45, 0.50, 0.55, 0.60 One of each size supplied in this eight-piece set Taper 0.02

iM3 Control Cut Rotary Files 31 mm 0.25 to 0.60 Set iM3 Control Cut Rotary Files 60 mm 0.25 to 0.60 Set

Cat. No RE31SET1 RE60SET1





iM3 Control Cut Rotary Files ISO 0.70 to 1.40 - 8 pack

ISO Sizes 0.70, 0.80, 0.90, 1.0, 1.1, 1.2, 1.3, 1.4 One of each size supplied in this eight-piece set Taper 0.02

iM3 Control Cut Rotary Files 31 mm 0.70 to 1.40 Set iM3 Control Cut Rotary Files 60 mm 0.70 to 1.40 Set

RE31SET2 RE60SET2



The new iM3 Control Cut Rotary Endodontic System is a big step forward in veterinary endodontics. It facilitates the proper shaping of the root canal system, especially in narrow canals, and it saves time during the treatment.

Dr. med. vet Jan Schreyer Diplomate of the European Veterinary Dental College (EVDC)

RE60146

iM3 Endo-A-Class Vet LED

The iM3 Endo-A-Class Vet LED is the most versatile rotary endodontic motor specifically designed for use by veterinarians. Thanks to its eight pre-set programs, it couldn't be easier to use. Whether you want to use the revolutionary iM3 Control Cut File System, Lightspeed®, or any of the human systems, our motor can do them all.



The easy-to-use on-board display lets you quickly change between programs with options for Forward, Reverse and Reciprocating. It has variable speed up to 1000 rpm and variable torque up to 3 Ncm. The intelligent torque control is displayed on the screen and auto-reverse prevents any risk of breaking files.

The iM3 Endo-A-Class Vet LED provides the best value for money for veterinarians. With its versatility, its lightweight, ergonomic design and its precision, there is no unit better suited to the demands of veterinary endodontics. The micro-motor has been specially developed to provide both the power and the reliability needed for veterinary use compared with the lighter human dental requirements.

Features:

- Robust push-button chuck for RA fitting files
- Built-in LED light that can be switched on or off
- Induction charging and long battery life
- Audio alerts to denote torque control and auto-reverse







iM3 Endo-A-Class Vet LED



Cat. No EAC123





KaVo Kerr introduces a new endo motor for better endodontic treatments. It features a modern design and comes equipped with a KaVo contraangle, an intuitive touch-screen surface and outstanding "adaptive motion" movement.

 $100\%\,\mathrm{Made}$ in Germany - Reliability you expect and the performance you demand.

- Optimised workflow: The intuitive, coloured touchscreen allows easy access to your preferred pre-sets.
- Ergonomic design: Four handpiece attachment options for righthanded or left-handed use.
- Intelligent technology: Allows higher cutting performance, more protection against breakage and deformation.
- Better visibility and access: Small head for better visibility and easy access in the molar area.

Cat. No ELEMO

www.im3vet.eu

iM3 - The Veterinary Dental Company









iM3 Control Cut Paper Point Sets

Absorbent Paper Points, used to dry the root canal. Colour coded ISO sizes to match file and reamer sizes.

Paper Points 28 mm Length

Sold in packs of 200 pieces
Six different sizes of points per pack
Paper Points 28 mm Length - ISO 15-40
Paper Points 28 mm Length - ISO 45-80
Paper Points 28 mm Length - ISO 90-140 (100 pcs)
Pp289014

Paper Points 60 mm Length

Sold in packs of 60 pieces
Three different sizes of points per pack

Paper Points 60 mm Length - ISO 15-25	PP601525
Paper Points 60 mm Length - ISO 30-40	PP603040
Paper Points 60 mm Length - ISO 45-55	PP604555
Paper Points 60 mm Length - ISO 60-80	PP606080
Paper Points 60 mm Length - ISO 90-110	PP609011
Paper Points 60 mm Length - ISO 120-140	PP601214

Paper Points 80 mm Length

Sold in packs of 30 pieces Three different sizes of points per pack

Paper Points 80 mm Length - ISO 15-25	PP801525
Paper Points 80 mm Length - ISO 30-40	PP803040
Paper Points 80 mm Length - ISO 45-55	PP804555
Paper Points 80 mm Length - ISO 60-80	PP806080
Paper Points 80 mm Length - ISO 90-110	PP809011
Paper Points 80 mm Length - ISO 120-140	PP801214

Paper Points 120 mm Length

Sold in packs of 30 pieces Three different sizes of points per pack

Paper Points 120 mm Length - ISO 15-25	PP121525
Paper Points 120 mm Length - ISO 30-40	PP123040
Paper Points 120 mm Length - ISO 45-55	PP124555
Paper Points 120 mm Length - ISO 60-80	PP126080
Paper Points 120 mm Length - ISO 90-110	PP129011
Paper Points 120 mm Length - ISO 120-140	PP121214

25 30 35 40 IM3° IM3° GP2815412

iM3 Control Cut Gutta Percha Sets

Colour coded ISO sizes to match file and reamer sizes.

Gutta Percha Points 28 mm Length


Sold in packs of 120 pieces	
Six different sizes of points per pack	Cat. No
Gutta Percha Points 28 mm Length - ISO 15-40	GP2815412
Gutta Percha Points 28 mm Length - ISO 45-80	GP2845812
Gutta Percha Points 28 mm Length - ISO 90-140 (60 pcs)	GP28901412



Gutta Percha Points 60 mm Length

Sold in packs of 60 pieces Three different sizes of points per pack

Gutta Percha Points 60 mm Length - ISO 15-25	GP615256
Gutta Percha Points 60 mm Length - ISO 30-40	GP630406
Gutta Percha Points 60 mm Length - ISO 45-55	GP645556
Gutta Percha Points 60 mm Length - ISO 60-80	GP660806
Gutta Percha Points 60 mm Length - ISO 90-110	GP690116
Gutta Percha Points 60 mm Length - ISO 120-140	GP612140



Gutta Percha Points 80 mm Length

Sold in packs of 30 pieces Three different sizes of points per pack

Gutta Percha Points 80 mm Length - ISO 15-25	GP801525
Gutta Percha Points 80 mm Length - ISO 30-40	GP803040
Gutta Percha Points 80 mm Length - ISO 45-55	GP804555
Gutta Percha Points 80 mm Length - ISO 60-80	GP806080
Gutta Percha Points 80 mm Length - ISO 90-110	GP809011
Gutta Percha Points 80 mm Length - ISO 120-140	GP801214



Gutta Percha Points 120 mm Length

Sold in packs of 30 pieces Three different sizes of points per pack

Gutta Percha Points 120 mm Length - ISO 15-25	GP121525
Gutta Percha Points 120 mm Length - ISO 30-40	GP123040
Gutta Percha Points 120 mm Length - ISO 45-55	GP124555
Gutta Percha Points 120 mm Length - ISO 60-80	GP126080
Gutta Percha Points 120 mm Length - ISO 90-110	GP120011
Gutta Percha Points 120 mm Length - ISO 120-140	GP121214



iM3 Control Cut Pathfinder K-Files- 4 Piece Set

Cat. No PF256815

Steel Pathfinder K-Files 25 mm overall length ISO Sizes 0.06, 0.08, 0.10 and 0.15 One of each size supplied in this four-piece set

Pathfinder files feature a minimal taper and are used for negotiating difficult or calcified (sclerosed) canals.



iM3 Control Cut Gates Glidden Drills

Used to shape the straight part of the coronal canal. Side cutting and cuts on the outstroke. Do not force the instrument. Has a non-cutting safety tip. Recommended speed 750-1500 rpm. Used in RA low speed contra-angle.

Cat. No GG1628

Gates Glidden Drills - 6 Piece Set - 28 mm

Gates Glidden Drills - 6 Piece Set - 32 mm

Set of six pieces, sizes 1-6 Length 28 mm

GG1632

Set of six pieces, sizes 1-6 Length 32 mm



iM3 Control Cut Barbed Broaches

Barbed Broaches, available in standard and veterinary lengths, are used to remove root canal contents. Place the largest size broach which will fit freely and loosely in the canal (do not allow to bind in the canal). Turn clockwise to engage the intact pulp and remove it. ISO Sizes 1 - 5

Cat. No BB2515

Barbed Broaches - 25 mm - 10 Piece Set

Barbed Broaches - 47 mm - 5 Piece Set

Set of ten pieces, two each of ISO sizes 1-5 25 mm overall length – 9 mm working length

BB4715

Set of five pieces, ISO sizes 1-5 47 mm overall length, 9 mm working length

iM3 Control Cut Lentulo Spirals



Used in RA low speed handpiece to insert sealer into the canal. Atypical left-handed screw threading allows the application of sealer to flow down the tip of the spiral when the slow-speed is in forward mode. Recommended to be used at 300-600 rpm.

Do not go to the apex of the tooth with spiral filler.

Lentulo Spiral - 25 mm No 40 (4 pack)	Cat. No LS25404
Lentulo Spiral - 60 mm No 25 (4 pack)	LS60254
Lentulo Spiral - 60 mm No 30 (4 pack)	LS60304
Lentulo Spiral - 60 mm No 35 (4 pack)	LS60354
Lentulo Spiral - 60 mm No 40 (4 pack)	LS60404
Lentulo Spiral - Set of five pieces as listed above	LSSET1

Cat. No



Nickel Titanium Condenser Set – 25 mm length

RA fitting for use in low speed handpieces to simultaneously introduce and condense gutta percha into the canal system.

Set of six pieces, ISO 0.25 to 0.60



Advanced Dentistry

iM3 - The Veterinary Dental Company



iM3 Control Cut Microbrushes

iM3 Control Cut Microbrushes are used in endodontics to help clean the canal walls of even the widest canine teeth. In younger animals with broad, banana-shaped canals, it can be very difficult to clean away all the smear layer with endodontic files alone, especially near the access point. iM3 Control Cut Microbrushes make it much easier to clean those hard-to-reach areas. They are flexible, autoclavable and have special "no drop" bristles ensuring no fragments will be left behind in the canal.

Control Cut Microbrush XS - 10 Pack

Pink - working part 25 mm, dia. 2 mm, overall length 60 mm

Control Cut Microbrush S - 10 Pack

Blue - working part 25 mm, dia. 3 mm, overall length 60 mm

Control Cut Microbrush M - 10 Pack

Green - working part 30 mm, dia. 4 mm, overall length 60 mm

MICPIN

Cat. No

MICBLU

MICGRE

Cat. No



Endodontic File Holder with Sponge

The Endodontic File Holder is made from stainless steel and comes with an autoclavable sponge for both cleaning and holding endodontic files. It features a veterinary length measuring guide that allows positioning of the endo stop at a length of up to 80 mm. A washable, reusable adhesive pad is included and allows the file holder to stick firmly on any smooth surface enabling one-handed cleaning and storing of endodontic files during the procedure.

SP80150



Endodontic File Sponge - 50 Pack

Replacement sponge for endodontic file holder. Autoclavable sponge for both cleaning and holding endodontic files.



iM3 Abacus Endodontic File Holders



The iM3 Abacus Endodontic File Holder was developed in cooperation with veterinary dental diplomates, Dr Jerzy Gawor and Dr Jan Schreyer, to serve as both a robust veterinary length file holder and as a convenient, simple tracker for file usage.

Capable of holding k-reamers, h-files and rotary files, the iM3 Abacus fits perfectly in the iM3 Control Cut range while beautifully illustrating the iM3 approach to simple and functional veterinary exclusive solutions.

The numbered rows in the iM3 Abacus provide a simple and easy visual way for the veterinarian to track how many uses each file has had.



- Made from stainless steel and autoclavable.
- Veterinary length endodontic ruler 80 mm
- Fits files upto 80 mm in length



Abacus Endodontic File Holder - 025 to 060

Holds files from ISO 25 - 60

Abacus Endodontic File Holder - 070 to 140

Holds files from ISO 70 - 140

Cat. No IM31181

IM31182



Roeko GuttaFlow 2 Applicator Refill - 5 ml

Cat. No GUT2AP

GuttaFlow 2 is a novel filling system for root canals that combines two products in one: gutta-percha in powder form with a particle size of less than 30 μ m, and sealer. This new filling system works with cold free-flow gutta-percha.

ROEKO GuttaFlow 2 shows a slight expansion and it adheres very well to the guttapercha point (masterpoint) as well as to the dentin. Therefore, no time-consuming condensation is necessary.

Roeko GuttaFlow Bioseal Applicator Refill - 5 ml

GUTBIO

Bioseal can do more than seal and fill the root canal. Upon contact with fluids, the bioactive material provides natural repair constituents such as calcium and silicates. It also activates biochemical processes that provide additional support for regeneration in the root canal. The idea is remarkably simple: after curing, the new GuttaFlow Bioseal forms hydroxylapatite crystals on the surface. The crystals significantly improve adhesion and also stimulate natural triggers, especially the regeneration of bone and dentine tissue.

Roeko GuttaFlow 2 Mixing Tips

GUTGVT

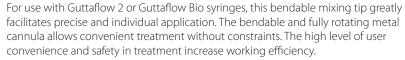
Roeko GuttaFlow Bioseal Mixing Tips

GUTBVT

Long tips can be cut to size (20 pieces)

Guttaflow Bendable Mixing Tip - 20 pieces

Cat. No MPT360



The metal cannula is made of medical stainless steel. Therefore there is no need to attach any application tip. It can be shaped by hand into any desired form and fully rotated. Bending the cannula does not alter the inner diameter. The ends of the metal cannulas are rounded and thus minimize the risk of injury.



Syringe Plate Enlarger - 5 pieces

Cat. No MPPF5M

The Syringe Plate Enlarger, also known as a Butterfly Plate Enlargement, provides improved control and helps increase power when dispensing materials from syringes. The clever design means the Syringe Plate Extender fits a large range of syringes between 2.5 ml and 5 ml.

Syringe Plate Enlarger fits the syringes of:

TCCG1G: iM3 Colourflow - Green TCCP1G: iM3 Colourflow - Pink FCA16G: iM3 Silkflow A1 GLP325G: Ionoseal CALYD1: Calcium Hydroxide - 2g GUT2AP: Roeko GuttaFlow 2 - 5ml GUTBIO: Roeko GuttaFlow bioseal COLSOD: SoloCem - 5 ml GFP2001: Glyde File Prep SAPX12 Sealapex Xpress IV8607: Ivoclar Apexcal



Ivoclar Cavifil Injector

IV7882

Cat. No

For the application of Ivoclar Tetric PowerFlow and PowerFill Capsules.



Ivoclar Tetric PowerFill

Tetric PowerFill is a sculptable composite with light-curing times starting from 3 seconds.

Aesthetic

- True-to-nature aesthetics for posterior restorations
- Ivocerin and the Aessencio technology allow you to achieve the same high aesthetics as with conventional composites



- Time-tested quality and durability due to more than 220 million restorations placed worldwide¹ and a survival rate of 95%²
- Increased process reliability due to fewer layers
- Excellent handling properties to suit every situation
- Fewer errors thanks to short curing times starting from 3 seconds

Efficiency

- Time savings up to 57% in the posterior region compared to the conventional technique³
- 3 instead of 2 patients can be treated in the same amount of time without compromises in quality⁴



Tetric-Line forms a part of the "Direct Restoratives" product category. The products of this category cover the procedure involved in the direct restoration of teeth – from preparation to restoration care. The products are optimally coordinated with each other and enable successful processing and application.

Experience the difference with 3s PowerCure

When direct Class I and II restorations are placed in permanent posterior teeth, 3-second exposures from the occlusal aspect are sufficient for all curing steps with the Bluephase PowerCure in the 3s Cure mode. Simply expose Adhese Universal, Tetric PowerFill and Tetric PowerFlow to the light-intensity of 3,000 mW/cm2 produced by the curing light. You will notice right away that the curing time you require is considerably reduced. At the same time, you will continue to achieve the customary high-quality aesthetic results.

Ivoclar Tetric PowerFill Syringe - 3x 3 g
Ivoclar Tetric PowerFill Capsules - 20 x 0.2 g

Cat. No IV8117

IV8107



Tetric PowerFlow is a flowable posterior 4mm composite with light-curing times starting from 3 seconds

Aesthetic

- Chameleon effect ensures a natural shade blend
- True-to-nature aesthetics for posterior restorations
- Ivocerin and the Aessencio technology allow you to achieve the same high aesthetics as with conventional composites

Quality

- Time-tested quality and durability due to more than 220 million restorations placed worldwide¹ and a survival rate of 95%²
- Increased process reliability due to fewer layers
- Excellent handling properties to suit every situation
- Fewer errors thanks to short curing times starting from 3 seconds



- The solution for all cavities
- Time savings up to 57% in the posterior region compared to the conventional technique³
- 3 instead of 2 patients can be treated in the same amount of time without compromises in quality⁴



Ivoclar Tetric PowerFlow Syringe - 2 g Ivoclar Tetric PowerFlow Capsules - 20 x 0.2 g Cat. No IV2409

IV2413

¹ Based on sales figures. 2 A total of 890 fillings were monitored worldwide in seven clinical studies over observation periods ranging from 5 to 10 years. The overall survival rate calculated for Tetric EvoCeram was 95.1%. 3 Tetric PowerFill and Tetric PowerFlow compared to Tetric EvoCeram and Tetric EvoFlow; data available upon request. 4 Source: Special Feature "A fast and comfortable way of restoring teeth", Ivoclar Vivadent

www.im3vet.eu

iM3 - The Veterinary Dental Company



iM3 Etchgel - 3x 5 ml Syringe

o-Phosphoric acid 37% dental etching system

Cat. No E3665G

Based on water, purified and ozonated to international pharmacological standards, which ensures an easy and complete rinsing of the product. Formulated using natural raw materials, which do not stain teeth.

iM3 Additional Etchgel Mixing Tips - 5 pieces

ETCTIP1

iM3 Bond - 5th Generation

BOND4B

Universal, one-bottle dental adhesive system. Ensures adhesive strength on the level of 20 ± 3 MPa to enamel and approximately 12 ± 2 MPa to dentine. 4 ml bottle.

iM3 Glaze - 3 ml Bottle

GLAZ3B

Increases glossiness of composite fillings, composite restorations and glass ionomers.



iM3 MTA Powder

Fast-setting root canal repair material. Used as a direct pulp capping material in vital pulp therapy.

MTA Powder - 20 Vials

MTA Powder - 10 Vials

Cat. No MTA003

MTA002

Disposable MTA Carrier

VISTAVP

For a broad range of applications, from internal perforation repairs to root end fillings

- For one-time use (autoclave before first use)
- Delivers MTA directly to the apex of the root canal
- Eliminates the time-consuming clean up and cost associated with other metal carriers
- Bendable cannula

Variety Pack (5/Pack) Includes: (2) 1.6 mm; (1) 0.80 mm; (2) 0.99 mm



iM3 Silkflow A1

Cat. No FCA16G

Light-cured, flowable dental composite

Silkflow is a universal, light-cured composite with a broad range of applications. 2 g syringe.



iM3 Colourflow

Coloured flowable composite for temporary composite work. Mainly used for maxillomandibular fixation of jaw fractures or for temporary crown extensions for dental malocclusions. Intentionally creates a strong visual contrast between the tooth enamel and the composite material. 1 g syringe.

Available in two colours:

Green Pink TCCG1G TCCP1G

iM3 Additional Silkflow Mixing Tips - 5 pieces

SLKTIP1



iM3 Create A1

Cat. No CCA16G

Light-cured dental composite for restoration of tooth structure lost through trauma as well as for cementing crowns and splints. The high filler content and small hybrid particles contribute to improved physical and mechanical properties resulting in increased tensile strength, abrasive resistance, greater aesthetics and improved handling.

Supplied as a single paste. Does not require mixing, resulting in controllable working time and improved performance. 6 g syringe.



iM3 Glass Ionomer Cement

Cat. No GL1020G

High-strength, glass-ionomer, restorative cement.

Powder 8 g bottle, liquid 4 g bottle.

Use as a cavity lining for fillings, fissure sealing, filling of small noncarious defects of hard dental tissues and for temporary fillings.



Ionoseal

GLP325G

- Ready-to-use, one-component material
- Time-saving, light-curing in seconds
- Quick and hygienic application
- High compressive strength (226 MPa)
- Fluoride release against secondary caries
- High biocompatibility
- Radiopaque



Ivoclar SpeedCEM Plus - 9 g

Cat. No IV1712

SpeedCEM Plus is a self-adhesive, self-curing resin cement with optional light-curing.

SpeedCEM Plus offers an ideal combination of performance and user-friendliness. Its formulation has been optimised to make it particularly suitable for use in conjunction with restorations made of zirconium oxide and metal-ceramics and for the cementation of restorations on implant abutments.

- 1x SpeedCEM Plus Syringe 9g
- 15x Mixing Tips



iM3 Self Cure

iM3 Self Cure is a temporary composite material for temporary crowns, jaw fracture repairs, etc.

iM3 Self Cure - Auto Mixing Cartridge

Cat. No TEPCOM1

- Includes:
- One auto mixing cartridge
- Five mixing tips
- Five fine applicators

This is a 1:1 mixing cartridge and therefore requires a 1:1 applicator gun such as the iM3 Applicator Gun

iM3 Applicator Gun 1:1 iM3 Mixing Tips (pack of 50) APP101

TIP101

Cat. No IV7092



Intelligent LED light – carefree curing

Patented Polyvision technology is your personal assistant when it comes to curing dental materials.

This automatic assistance system helps you achieve reliable curing results. The curing light automatically detects movement of the handpiece during the light-curing procedure. It alerts the user of the improper operation by vibrating and automatically extends the exposure time by 10 per cent, if necessary. If the movement may prevent the material from curing properly, the light will automatically interrupt the exposure cycle so that it can be repeated. Bluephase PowerCure comes with active anti-glare protection to prevent the light from being activated in open space.

Advantages

- Reliable curing performance for all light-curing materials due to polywave LED
- Short curing times starting from 3 seconds due to a high intensity up to 3.000 mW/Cm2
- Wide 10>9-mm light guide for time-saving single-exposure curing procedures
- Additional Pre-Cure program

Experience the difference with 3s PowerCure

When direct Class I and II restorations are placed in permanent posterior teeth, 3-second exposures from the occlusal aspect are sufficient for all curing steps with the Bluephase PowerCure in the 3sCure mode. Simply expose Adhese Universal, Tetric PowerFill[1-4] and Tetric PowerFlow to the light-intensity of 3,000 mW/cm2 produced by the curing light. You will notice right away that the curing time you require is considerably reduced. At the same time, you will continue to achieve the customary high-quality esthetic results.



Ivoclar Bluephase Powercure System Kit - Syringe

Ivoclar Bluephase Powercure System Kit - Syringe includes:

- Bluephase PowerCure 100-240 V x1
- Tetric PowerFill 3g x1
- Tetric PowerFlow 2 g x1
- Adhese Universal VivaPen 2 ml x1





Ivoclar Bluephase Powercure System Kit - Mixed

Ivoclar Bluephase Powercure Kit - Mixed includes:

- Bluephase PowerCure 100-240 V x1
- Tetric PowerFill 0.2 g x20
- Tetric PowerFlow 2 g x1
- Adhese Universal VivaPen 2 ml x1

IV1918



Wireless LED Curing Light

Cordless, pen-shaped LED curing light.

As these are high-intensity curing lights, we suggest testing composite outside of the mouth before using. Five to ten seconds should cure approximately 3 mm of composite.

- Complete with protective light shield and light sleeves (100 pieces)
- Radiant intensity: 1100-1200 mw/ cm²
- Range of wavelength: 440~480 nm
- Automatic compensation circuit for constant power output
- Six modes of working time: 5, 10, 15, 20, 25, 30 seconds
- Three working modes: Full, Ramping and Pulse
- When set at 10 seconds, can be used more than 100 times on one battery charge
- Direct charging option from transformer for easy transportation and mobility
- Autoclavable light guide 8 mm
- Size: length 24 cm x dia 2.7 cm
- Weight: 160 g

(Colour may vary)



Built-in Curing Lights

Both the iM3 Pro X and the iM3 Pro S dental stations have the option of built-in curing lights.

See their individual product pages for more information.



Cat. No L6000



iM3 Calcium Hydroxide Paste

Root canal disinfection paste that can be applied as a temporary disinfectant dressing during root canal treatment or used for indirect and direct pulp capping.

Supplied in a 2 g syringe. Includes 20 applicator tips.

Cat. No





Ivoclar Apexit Plus - 6 g

Calcium hydroxide root canal sealer for the permanent obturation of root canals.

- Excellent tissue tolerance
- Durable sealing of the root canal due to the slight setting expansion
- Its easy flowing composition allows the material to adapt well even to morphologically complicated canals
- Fast, easy application (automix syringe and Intra Canal Tip enable easy direct application)
- Extended working time (mixed Apexit Plus can be used over 3 hours at room temperature)

Ivoclar ApexCal - 2.5 g

Creamy calcium hydroxide paste suitable for use as a temporary disinfectant dressing during endodontic treatment.

- Time-saving direct application utilizing specially designed delivery tips (8 tips included)
- Easy removal, as the material does not set when in place
- High radiopacity (400% Al)

IV8607

Cat. No

GFP2001



Glyde File Prep

Glyde File Prep gel is used to facilitate the cleaning and shaping of the root canal by lifting debris coronally while it simultaneously lubricates the file. The gel effervesces when it reacts with sodium hypochlorite. This "bubbling" action lifts dentinal mud and necrotic tissue for easy removal. In addition, the EDTA in the Glyde File Prep gel assists to remove bacteria and leave the dentinal tubes and lateral canals ready for obturation.

The Glyde Syringe Kit contains three syringes of 3 ml each.

Cat. No

SAP12G



Sealapex

Sealapex[™] is the original eugenol-free root canal sealant based on calcium hydroxide, which promotes rapid healing and the formation of hard tissue.

Includes 12 g base and 18 g catalyst, as well as mixing pads and documentation.

Sealapex Xpress

An application system is available for Sealapex to help simplify set up, delivery and clean up. Sealapex is now available in automix syringes. These syringes offer easy mixing at a perfect 1:1 ratio. This application system adds efficiency, convenience and simplicity to proven, well-established products.

SAPX12



EDTA File Lubricant Cream

Cat. No EN6G2C

iM3 EDTA File Lubricant Cream is an 18% EDTA for lubricant and chelating in root canals. It smooths binding and helps prevent the breaking of files and reamers. Thanks to its water soluble base, iM3 EDTA File Lubricant Cream leaves no residue and easily removes calcifications.

- 2x 6g syringe
- 5x disposable applicator tips



Canal Pro CHX 2%

Chlorhexidine digluconate 2% solution

- Recommended for additional rinsing and during revisions
- Very effective against E. faecalis and fungi
- Do not use directly after NaOCl, rinse with saline prior to use

Canal Pro CHX 2% 100 ml Bottle Canal Pro CHX 2% 500 ml Bottle Cat. No CAN1002 CAN5002

Canal Pro EDTA 17%

EDTA 17% solution (pH 8.5) Removes smear layer and dentin mud. Opens dentin tubules for:

- Disinfection solutions (e.g. alcohol) to work better
- Better adhesion of sealers and obturation materials



Canal Pro EDTA 17% 100 ml Bottle

CAN1007

Canal Pro EDTA 17% 500 ml Bottle

CAN5007

Canal Pro NaOCI 3%

For irrigation and debridement of root canals during and after instrumentation.

Canal Pro NaOCI 3% 500 ml Bottle

CANNA01



Canal Pro Colour Syringes 10 ml

- Increase safety and minimize the chance of syringe swap
- Latex-free, colour-coded syringes offer a fast, easy way to organize and identify syringes for irrigants and solutions
- Standard luer lock style

Colour Syringes in Blue - 50 pieces

Colour Syringes in White - 50 pieces

Colour Syringes in Red - 50 pieces

Colour Syringes in Yellow - 50 pieces

CANSYNY

Colour Syringes in Yellow - 50 pieces

CANSYNY



Irrigation Needles

Available in standard 31 mm length and 60 mm veterinary length

Irrigation Needles 23G Side Vent - 31 mm - 25 pieces	IGN523
Irrigation Needles 27G Side Vent - 31 mm - 25 pieces	IGN527
Irrigation Needles 23G Bevelled - 60 mm - 25 pieces	IGN560
Irrigation Needles 27G Bevelled - 60 mm - 25 pieces	IGN567

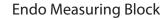
ww.im3vet.eu

iM3 - The Veterinary Dental Company



12 Vial Autoclavable Endo Stand

Smart and flexible for customized set ups Fully autoclavable up to 135° C 52 mm x 115 mm x 40 mm Cat. No ENV001



ENM001



Easy to use, accurate settings, durable construction Fully autoclavable up to 120° C $100 \text{ mm} \times 24 \text{ mm} \times 32 \text{ mm}$



Endo Measuring Ruler

ENDRUL

Precision ruler for measuring working lengths on endodontic files and instruments. Measures 0 – 150 mm with 0.5 mm increments up to 50 mm.



Endo Measuring Stops - 100 Pieces

ENDSTOP

For use with endodontic files




Endo File Finger Holder

ENC001

- Autoclavable ring and holder.
- Comes with large and small rings
- Ruler on holder
- Comes with one disposable file cushion

Endo File Cushions - 10 Pieces Replacement cushions for Endo File Finger Holder

ENC003



Surgitip Endo - 20 pieces

Cat. No SURGENO

Endodontic aspirating tip for root canal. Surgitip Endo is an aspirating tip specially designed to dry root canals. The innovative design of the suction tip allows for a multi-directional flexibility, so it can easily be introduced into hard-to-reach root canals without having to bend the canal tip. Aspiration is highly effective at all angles and visibility is not constricted.

Surgitip Endo is delivered with a double adapter for adapting the tips (ø 6.5 mm) to ø 11 mm and ø 16 mm aspirating equipment.



Surgitip Micro - 20 pieces

SURGMC

Surgitip-micro is specially designed for use with microscopes and loupes. The extra fine tip-opening of 1.2 mm ensures precise aspiration without blocking the field of vision. Surgitip-micro is sterile and ready for use in peel packs.

Includes 1 Double Adapter for ø 11 mm and ø 16 mm equipment.

Advanced Dentistry

iM3 - The Veterinary Dental Company



Glass Dappen Dish

Sold individually.

Cat. No END040

Disposable Dappen Dishes

Used for prophy, etchant and bonding. Fully disposable to save time and prevent cross-contamination.

50 pieces per pack





Micro Applicators

Economical and disposable, saving up to 80% by reduction of excess materials used. Bends into any angle for the placement of small controlled amounts of material in limited access areas.

100 pieces per pack.

Micro Applicators - Regular Blue - 2.5 mm dia.

Cat. No ENM901

Micro Applicators - Fine Green - 2.0 mm dia.

ENM902

Micro Applicators - Ultra Fine Pink - 1.5 mm dia.

ENM903



Mixing Pads

3 pads per pack, 100 sheets per pad

Cat. No ENPL01

Mixing Pads Small - 35 mm x 45 mm

Mixing Pads Large - 70 mm x 80 mm

ENPS01

Disposable Plastic Mixing Sticks

100 pieces per pack

MMS25



Rubber Dam Frame

Proven design, better grip Enhanced patient comfort Autoclavable Cat. No ENF001



Rubber Dams

30 pieces per pack

RD0030



File Cleaning Brush

Wire brush for cleaning endodontic files and specialist burs

Cat. No EDWR01



Flexible Polishing Discs - Complete Set Used to polish composite restorations or when performing

and

odontoplasty. Set of 100, 25 each of very coarse, coarse, medium and fine discs. Complete with RA mandrel. Also available separately.

Flexible Polishing Discs - Very Coarse (100 pieces)

Flexible Polishing Discs - Coarse (100 pieces)

Flexible Polishing Discs - Medium (100 pieces)

EV14MF

Flexible Polishing Discs - Fine (100 pieces)

EV14DX

Individual Mandrel - RA

EV14DX EVMAN1

Cat. No

EV14KT

Cat. No



Polishing Rubbers RA – Complete Set

POL010

Used to polish composite materials. Set of nine RA polishing rubbers. Also sold separately.

(Single use)

Polishing Rubber - Disc - Coarse (white) POL001 Polishing Rubber - Disc - Medium (pink) POI 002 Polishing Rubber - Disc - Fine (blue) POL003 Polishing Rubber - Pointed - Coarse (white) POL004 Polishing Rubber - Pointed - Medium (pink) POL005 Polishing Rubber - Pointed - Fine (blue) POL006 Polishing Rubber - Inverted Cone - Coarse (white) POL007 Polishing Rubber - Inverted Cone - Medium (pink) POL008 Polishing Rubber - Inverted Cone - Fine (blue) POL009

Cat. No IV1870



Ivoclar OptraGloss Polishing System

One polishing system for all popular indications

OptraGloss is a universal polishing system for extraoral and intraoral use. It is suitable for the high-gloss polishing dental restorations made of composite resin and ceramics.

- Particularly smooth and shiny restoration surfaces
- No additional polishing paste needed
- Two-step high-gloss polishing of ceramic restorations

Ivoclar OptraSculpt Pad Kit

Cat. No IV9791

OptraSculpt Pad is a contouring instrument suitable for the non-stick shaping and contouring of surfaces. It is especially designed to shape unpolymerized sculptable composites in direct restorative treatments and to contour and smoothen paste-like laboratory composites.

The Ivoclar OptraSculpt Pad Kit includes:

- Ivoclar OptraSculpt Pad Instrument x1
- OptraSculpt Pad Modelling tips 4 mm x60
- OptraSculpt Pad Modelling tips 6 mm x60



Ivoclar OptraSculpt - Double-ended Instrument

IV3154

The Ivoclar OptraSculpt - Double-ended Instrument is designed to be used with OptraSculpt pads and has working angles that are adjusted to the anterior and posterior regions.



iM3 control cut Endodontic Starter Kit

Cat. No ENDSTA1

Our Endodontic Starter Kit gives you all the additional accessories and materials you need to start performing root canal therapies.

To be combined with our Endodontic Instrument Kit, Composite Kit and your choice of starter file sets.

The iM3 Endodontic Starter Kit includes:

- GP Points 28 mm ISO 15-80
- GP Points 60 mm ISO 15-140
- GP Points 80 mm ISO 15-140
- Paper Points 28 mm ISO 15-80
- Paper Points 60 mm ISO 15-140
- Paper Points 80 mm ISO 15-140
- Gates Drills 28 mm Sizes 1-6
- Gates Drills 32 mm Sizes 1-6
- Endo Ruler 15 cm
- Endo File Finger Holder
- Replacement Cushions
- 12 Vial Endo Holder
- Endo Measure Block
- Spreader (steel) 25 mm ISO 15-40
- Plugger (steel) 25 mm ISO 15-40
- Condenser (N-Ti) 25-60 mm
- Barbed Braoches 47 mm Sizes 1-5
- Lentulo Spiral Set



iM3 Composite Starter Kit

Cat. No

Our Composite Starter Kit gives you all the additional accessories and materials you need to start using composite materials for restorations and endodontics.

The iM3 Composite Starter Kit includes:

- iM3 Temp Composite Colourflow Green 1g syringe
- iM3 Temp Composite Colourflow Pink 1g syringe
- iM3 Create Composite Shade A1 6 g syringe
- iM3 Silkflow Composite Shade A1 2 g syringe
- iM3 MTA 20 x 0.25 g
- iM3 Etchgel 36% 6.5 g syringe
- iM3 Bond 4 ml bottle
- Large Mixing Pads 3 x 100 sheets
- Small Mixing Pads 3 x 100 sheets
- Disposable Dappen Dish Plastic x50
- Micro Applicators Regular x100
- Micro Applicators Fine x100
- Micro Applicators Ultra Fine x100
- LED curing light with charging stand

COMPSTA1







iM3 Power Chains

Flattened elastic latex with an arrangement of holes to allow their attachment and adjustment to orthodontic buttons. Closed/continuous filament spacing. Used as a source of force in orthodontic applications such as the treatment of misalignments, malocclusions and crooked teeth.

Power Chain - Blue

15 feet of closed/continuous filament



Power Chain - Pink

15 feet of closed/continuous filament



Power Chain - Clear

15 feet of closed/continuous filament



PCHCL3

Cat. No LIGBR1

DBT02

Cat. No

PCHBL1

PCHPN2









iM3 Lingual Buttons

Orthodontic buttons used in dental application to correct misalignments, malocclusions and crooked teeth. Used as a fixing point for power chains, springs and wires for traction and tooth movement. Attached directly onto the tooth using orthodontic resins and composites.

Lingual Button - Round with Holes - 10 pieces
Perforated holes for maximum bonding strength
dia. 3.5 mm

Linguis Dutton Dougd 10 pieces

Lingual Button - Round - 10 piecesdia. 3.5 mm

Lingual Button - Rectangular - 10 pieces3.5 mm x 2 mm



iM3 Bracket Tweezer

Used in orthodontic applications for holding and positioning brackets and buttons.

www.im3vet.eu |

Cat. No

D3000

iM3 - The Veterinary Dental Company



iM3 Orthopaedic Wire

Stainless steel orthopaedic wire for jaw fracture repair. Available in six different gauges. Sold in ten-meter rolls.

18 Gauge	OR1810
20 Gauge	OR2010
22 Gauge	OR2210
24 Gauge	OR2410
26 Gauge	OR2610
28 Gauge	OR2810





iM3 Wire Twisters with Tungsten Carbide Jaws

Designed for multiple tasks and ideal for wiring jaws or orthopedic work.

The strong but fine jaws have tungsten carbide inserts for wire cutting.



Chords

Light cured polyaramid dental fibres

Indications:

- Support for permanent composite restorations such as crowns, bridges, onlays and inlays
- Splinting or immobilising loosened teeth
- Orthodontic retainers
- Individual posts

One package contains a 10 cm fibre with a width of 2 mm

Chords - Single piece of 10 cm x 2 mm

Cat. No



SoloCem

Reliable cementing without bonding

SoloCem is a self-adhesive resin cement with antibacterial zinc oxide that ensures reliable, tight restoration, in concert with a particularly low level of shrinkage. This dual-curing cement achieves outstanding adhesion values that guarantee durable stability on the enamel and dentine without bonding.

SoloCem can be applied across a broad range of indications, such as cementing crowns and bridges, root posts, inlays and onlays, as well as on implant abutments.

SoloCem - 5 ml	Cat. No COLSOD
SoloCem - Mixing Tips - Fine - 40 pieces	COLTSOF
SoloCem - Mixing Tips - Super Fine - 40 pieces	COLTSSF



iM3 Two-Part Impression Material

A hydrophilic addition polymerisation type silicone rubber impression material in one simple base and catalyst cartridge. Used in orthodontic application to obtain impression for crown, inlay, onlay and bridge.

- Ideal flow properties
- Maximum tear strength
- Hydrophilic property

iM3 Impression Material - Auto Mixing Cartridge

Includes:

- Auto mixing cartridge
- Five mixing tips
- Five fine applicator

This is a 1:1 mixing cartridge and therefore requires a 1:1 applicator gun such as the iM3 Applicator Gun

iM3 Applicator Gun 1:1

APP101

Cat. No

K1014

iM3 Additional Mixing Tips - 50 pieces

TIP101

Cat. No

K1020

iM3 Applicator Gun and Additional Mixing tips for use with iM3 Impression Material (K1014) and with iM3 Self Cure (TEPCOM1)



iM3 Soft Impression Putty

A flexible kneadable precision impression compatible with moist surfaces due to its slightly hydrophilic components.

Regular set time allows for accurate impressions for crown/bridge, implant, orthodontic appliance, and temporaries.





iM3 Bite Registration Wax ²⁵⁰ g

Cat. No BRQ250

Advanced Dentistry

Cat. No AT451

iM3 - The Veterinary Dental Company



Pliable Impression Trays from iM3

Disposable impression trays made from a combination of pliable plastic and metal. The pliable nature make these impression trays the best choice for veterinary dentistry. Adaptable to a wide range of patient mouths making iM3's impression trays a low cost and simple solution.

Pliable Impression Tray - Large Upper (1)	
For upper anteriors	

Pliable Impression Tray - Large Lower (2)	AT452
For lower anteriors	

Pliable Impression Tray - Small Universal (3)	AT459
For smaller animals	

Pliable Impression Tray - Right Curve Quadrant (4)	AT457
For right quadrant	

Pliable Impression Tray - Left Curve Quadrant (5)	AT458
For left quadrant	











iM3 Chromatic Alginate

Impression material - 454 g

iM3 Chromatic Alginate changes colour in three phases:

- Chromatic alginate is yellow when mixing
- Changes to pink when ready to load into the impression tray
- Turns red while setting and returns to yellow when ready to safely remove from the mouth



iM3 Mixing Spatula

Hygienic, reusable mixing spatula for the preparation of cements and impression materials.



Cat. No KA454









iM3 OP1 Piezo Surgical System

The iM3 OP1 Piezo Surgical System is a smart choice for bone surgery, sinus lifts, periodontal surgery, endodontic surgery, and orthodontics.

The OP1 features a touch screen interface and wireless Bluetooth foot switch providing ease of use. In addition, the device utilizes a modulated driving signal which boosts the vibration of the bone saw and allows shorter treatment time and effective cutting on hard and deep sections. The OP1 comes equipped with an automatic gain closed loop control circuit that locks in the optimal frequency of the tip based on constant conditions.

The OP1 is compatible with tips from most major brands, which allows you to use your favorite tips.

ISO and CE certified 510K registered

Features:

- Touch screen interface
- Wireless Bluetooth foot switch
- Auto gain closed loop control circuit
- Safe mode

Included Parts and Accessories:

- OP1 main unit
- Hand piece
- Foot switch
- Stainless steel container for holding accessories during sterilization
- Torque controlled metal wrench designed to prevent tips from breaking during installation
- Assorted tip set with tip holder
- Irrigation bag stand

Specifications:

- Power supply:
 - 110v-115V ±5% ~50/60Hz 30VA
 - 220-230V ±5% ~50/60Hz 30VA
- Working frequency: 26KHz ~ 32KHz
- Delivery rate of pump: Max. 100 ml per minute
- Device dimensions: 20 cm (L) x 36 cm (W) x 11 cm (H)
- Irrigation bag stand length: 45 cm
- Hand piece and cable assembly length: 250 cm

Available Tips:



Straight angled bone saw OP232RT



Smoothing osteotome sinus crestal approach OP342RT



Sinus membrane separation OP222RT



1.7mm Round bur osteotome OP602RT



Straight angled periotome extraction scalpel OP202RT



Bone Surgery OP772RT



Flat scraper OP252RT



Left angled bone saw* OP262RT



Round osteoplasty scraper OP242RT



Right angled bone saw* OP272RT



Cat. No

OP1238

Square bur sinus window osteotome OP302RT



Warrior sectioning*
OP312RT

*Not included with OP1 unit



iM3 Surgical Instruments

Stainless steel hand instruments for a variety of advanced surgeries such as gland surgery, lymph node resection, jaw fracture repair, palatal surgery, mandibulectomies and maxillectomies.

iM3 6 Piece Advanced Surgical Kit

Cat. No D5000

Complete six-piece set in zipper case. Each instrument also individually available.

Cement Spatula Curved Mosquito Forceps Small Blunt Suture Scissors Curved Kocher Forceps Gelpi Retractor

Rongeurs

D5002 D5003 D5004 D5005 D5006

D5007

iM3 Surgical Mallet and Osteotome

Used in advanced veterinary dental surgeries such as rostral maxillectomies or mandibulectomies involving the symphysis.



Surgical Mallet

Cat. No DSH02



Surgical Osteotome

DSC02



NEW †M3[®] Service Team in UK & Ireland

Now offering on-site dental equipment servicing direct from the manufacturer!


- On-site repairs in and out of warranty
- Annual servicing available on all iM3 equipment
- Dental unit filter service including health and bacterial checks
- Health checks for instruments, handpieces and ultrasonic scalers
- Dental X-ray developer servicing and software updates
- Dental X-ray generator servicing and test packs



Contact us for a quotation

Email: support@im3dental.com | UK: 01423 224297 | Ireland: 0169 11277

Competitive pricing worked out on case by case basis - Never overpay!



Have confidence your dental equipment is giving you 100% performance and efficiency

- Servicing all iM3 equipment
- Covering all of UK and Ireland
- iM3 Direct service engineers
- Direct support from the manufacturer
- In-house repair centre
- Expert and professional
- The global name in veterinary dentistry!

(For non iM3 equipment please contact us to confirm possibility.)

www.im3vet.co.uk

iM3 - The Veterinary Dental Company



Built to last, easy to maintain and service. Unique features to easily maintain your iM3 Workstation:

- Colour coded delivery system aids in fast fault diagnosis or simple replacement by you in your hospital
- Maintenance instructions printed on the chassis of the GS, elite and Pro 2000 machines for quick reference
- New, low-maintenance, oil-free quiet compressor designed by iM3 to provide oil-free air to the dental machine with handy aluminium cover for storing foot pedals when not in use
- Ergonomically designed iM3 low and high speed dental handpieces have been developed specifically for the veterinarian. The design makes changing a prophy cup or dental bur straight forward and will result in a longer working life of the handpiece
- Manuals available to download via the web www.im3vet.eu/manuals
- Cartridge valves the toggle valves on all iM3 units use a unique cartridge system allowing
 the operator to replace the valves quickly, should it become necessary with no down time,
 another industry first!

Warranties

iM3 products have been manufactured with great care by highly qualified technicians using a wide variety of tests and controls designed to ensure faultless operation.

To maintain a high standard of quality control, every dental system sold by iM3 is thoroughly tested and operated complete with the hand pieces and coolant before it is packaged for delivery. The quality of workmanship and unique design features used to build every iM3 are so good that our range of dental machines now carry a warranty which is setting new standards within the veterinary dental industry. Up to five years for our range of air-driven dental machines.

At iM3, our reputation and passion is your guarantee of advanced technology, unique features and quality workmanship. We design them, we build them and we service them. We know your iM3 workstation inside and out.

Technical Support

We have had the occasion to call on your service staff for advice and repairs regarding our dental machine. In every case, your staff have been very knowledgeable and provided assistance with patience and courtesy. You should be congratulated for outstanding service to your clients and we will continue to deal exclusively with you for our dental machine requirements." Peter Roche,

Ferny Grove Veterinary Surgery

FREE Technical Support is included with every iM3 Dental Workstation

The relationship with our customers is of the utmost importance to us, to ensure that our products are performing to a standard we're proud to offer. The iM3 superior Technical Support Team comes FREE with every iM3 dental workstation or iM3 product.

Our Technical Support Team will continue to look after your dental system and all questions regarding handpieces, operational issues or maintenance long after you've taken delivery. We will help you to achieve the most out of your iM3 workstation and make veterinary dentistry a rewarding part of your day.

Call us anytime during business hours on our 'Tech Support Line' and we'll take care of all your needs or email us with your query and we'll get back to you promptly

USA	1 800 664 6348*	info@im3usa.com
AUS	+61 2 9420 5766*	sales@im3vet.com
Ireland	+353 (0)16911277*	sales@im3dental.com
UK	+44 (0)1423 224297*	sales@im3dental.com

^{*}During normal business hours

TIM B ACEAdvanced Centre for Education

iM3 ACE strives to develop veterinarians and nurses to be highly skilled in the practice of veterinary dentistry by providing facilities to simulate dental procedures, by promoting familiarisation with equipment and instruments, and by supporting learning that will enhance the skill sets of veterinary professionals throughout the world. The home of iM3 ACE is a state-of-the-art, purpose-built, clinical training facility with a large flexible wet lab, technology-enhanced lecture room, and multi-functional space for catering and breakout sessions.





Our clinical facility is fully equipped with iM3 exclusive veterinary dental equipment, including seventeen high-end dental units, eight dental X-ray stations, VetCAT cone-beam CT, and a full range of hand instruments. Advanced equipment such as Piezo surgery units are also available upon request. We have the equipment and the means to support all levels of veterinary dental education. Our bespoke "wet pods" provide an ergonomic environment for dental education and they can be converted to regular tables allowing us to host non-dental courses as well. We can welcome groups of up to 32 delegates and provide event management including logistics, catering and equipment coordination.

iM3 Advanced Centre for Education facilitates immersive, realistic, practical workshops where veterinary professionals can learn, develop and master essential skills. Along with practicing new skills, delegates can trial the newest dental equipment and technology. Training programs are conducted by industry-leading training providers, and qualified iM3 staff are there to assist with laboratory and equipment needs, ensuring a high-quality, rich experience.

Thanks for your help and support. It helped encourage me to make the decision to go to the course, and I am very glad I did. It built on things I knew and inspired me to develop a new skill.

The hospitality and organisation of your team was superb. All in all, thanks for a very positive experience.

John Dee, Denmark







iM3's European Training facility in Dublin is the ideal venue for teachers and delegates alike. I was able to concentrate on giving my small group of delegates constant, undivided attention with the confidence that there would be an ideal learning environment, supported by iM3's excellent team.

Delegates have their own personal, comfortable and illuminated work station which allows for optimal skill acquisition. In addition, a night out in Dublin allows for teachers and delegates alike to relax after a hard day's continuing education!

Rachel Perry BSc, BVM&S, MANZCVS, Dipl.
EVDC, MRCVS RCVS Advanced Practitioner,
Veterinary Dentistry

The iM3 facility is located in the town of Duleek, Co Meath, Ireland. This area is known as the Boyne Valley region and as part of Ireland's Ancient East, is renowned for history and tradition. Nearby is the lively capital city, Dublin, one of Europe's friendliest cities. Take in the classic visitor sights, experience multi-cultural food, or just catch a gig, grab a pint, and enjoy the craic (fun).

Special rates have been negotiated with our partner hotels located between iM3 and Dublin to allow you to experience all that the city has to offer while remaining convenient to iM3. Accessible taxi and bus service in and out of Dublin City Centre as well as scheduled buses to and from iM3 each day will help to make your visit hassle-free and enjoyable.

I wanted to thank you for a really good course and super nice welcome. As I have understood from several course participants, they were very satisfied and thought the course was very useful.

You have a fantastic ACE and are really a funbunch!

JJ

Anne Kathrin Hartmann MVB AniCura Djursjukhuset i Jönköping

Covid-19 and Social Distancing

It was a pleasure to have the opportunity to work in their new facilities. It required quite a few more precautions than usual ... we felt safe along the way and I'm happy for it.

Thea Kamstrup, Dyrlæge Herlev Dyreklinik

iM3 is committed to providing a safe and healthy environment in these challenging times due to Covid-19 and the worldwide pandemic. Organisers and participants can book courses at iM3 ACE with the confidence that everything possible is being done to adhere to social distancing, and at the same time we are able to provide the ergonomic learning environment iM3 prides itself on.

Thanks to our spacious facility, social distancing is possible in all common areas of iM3 ACE. Full PPE is made available and use of face masks and gloves are extended beyond the normal lab use. Temperature checks are carried out daily before entry is permitted, social distance markings can be found along the hallways, hand sanitiser can be found at all doorways and only essential iM3 personnel are permitted to interact with visitors.

We'd like to thank all participants for their cooperation, and we are happy to address any questions or concerns you may have.



Enjoy our video tour of iM3 ACE and see for yourself the size and scope of our new facility. The largest veterinary dental training centre in Europe, it's been built for purpose to make your courses the very best they can be.



Find our iM3 ACE video on our YouTube Channel at

https://youtu.be/ekymFdGpL5E



To make a booking or for more information about iM3 ACE and our services, please contact **training@im3dental.com**

Equipment Hire and External Courses

The iM3 ACE brand extends beyond our facility with our equipment hire offerings. Bring the iM3 quality and service to your courses anywhere in Europe by hiring your equipment, instrumentation and consumables from iM3 ACE.

Contact us for pricing and terms of hire for:

- Veterinary dental units
- Veterinary dental X-ray CR developers
- Trolley mounted X-ray generators
- Handheld X-ray generators (not available in all countries)
- Ultrasonic scalers (included with dental unit hire)
- Piezo surgery units
- The iM3 Vet-Tome
- Instrumentation (included with dental unit hire)
- Consumables available at subsidised rates

Remember to book early to avoid disappointment, our typical minimum lead time is six months notice.

Contact **training@im3dental.com** for information.





European School of Advanced Veterinary Sciences - Dental Courses







ESAVS Dentistry II at iM3 ACE



ESAVS Dentistry III at iM3 ACE

European School of Advanced Veterinary Sciences courses are booked directly with ESAVS and not via iM3.

Find full course listing and booking details on the ESAVS website, please visit **www.esavs.eu**

iM3 ACE is honoured to host ESAVS upcoming dentistry courses which range from introductory courses through to advanced periodontics, endodontics and oral surgery. ESAVS provides internationally recognised training for veterinarians by lecturers who are Diplomates of the European and/or American Veterinary Specialist Colleges.

ESAVS provides state-of-the-art, internationally-recognized training for veterinarians in a wide range of disciplines. This training is based on residential one to two week courses using a case-oriented problem-solving approach with interactive lectures and hands-on practicals.

All study programs consist of a consecutive series of courses in a specific discipline of your choice complemented by distance learning in between courses. Study programs offer comprehensive in depth coverage of the subject.

Completing a study program extended (in some disciplines) by some additional coursework, successfully passing the respective examinations, and keeping a case log will allow you to obtain a Certificate in your discipline of choice issued by the University of Luxembourg (UL).

The academic degree of "European Master of Small Animal Veterinary Medicine" in a Specific Discipline issued by the UL represents the most advanced level of ESAVS training. The master title is awarded after completing a study program and additional courses, passing the respective exams, keeping a case log, as well as writing case reports and a master thesis.

Individual courses and comprehensive study programs include:

- Dentistry I: Introduction to Dentistry, Diagnostics & Extractions
- Dentistry II: Periodontics & Feline Dentistry
- Dentistry III: Restorative Dentistry & Endodontics
- Dentistry IV: Prosthodontics, Orthodontics & Paediatric Dentistry
- Dentistry V: Oral and Maxillofacial Surgery
- Small Mammal Dentistry
- Feline Dentistry

Program Directors/ Principle Course Masters: Dr. Jan Schreyer, DEVDC (DE) Dr. Jerzy Gawor, DAVDC, DEVDC (PL)



www.im3vet.eu

Corporate HQ - Sydney, Australia



iM3 Inc, - Vancouver WA, USA



iM3 Dental Limited - Co Meath, Ireland



DISCOVER THE **im3 difference!**

iM3 is a family-owned veterinary dental company established in Sydney Australia over 30 years ago.

In that time, iM3 has grown to become a leading veterinary dental company setting the standard in product innovation, industry firsts and continuing education.

From its three locations in Sydney Australia; Vancouver WA; and Co. Meath, Ireland (Europe); iM3 supplies veterinarians throughout the world with high-quality yet affordable veterinary dental products.

iM3 continues to design, develop and manufacture the latest veterinary dental machines, instruments, X-rays and dental consumables. Our large involvement in continuing education throughout the world means the iM3 staff responsible for the development of new products also know how to use them!

iM3 prides itself on providing the best possible aftersales and technical support in the industry.

Our dental-only focus and the fact that iM3 manufactures its own dental machines at our three locations means you are dealing with knowledgeable and experienced people who can offer you sound advice.

You can have confidence knowing that leading dental specialists worldwide use and recommend iM3 products.

The iM3 name is your guarantee of quality veterinaryspecific dental products coupled with the very best aftersales support and warranty in the industry.

Discover the difference!

Yours Sincerely,

The iM3 Team!

MEET YOUR IM3 TEAM!

Our team of industry experts are here to help you.



Ingela Ericsson BA, BSc VNRegional Sales Manager



John Breen BSc. VNRegional Sales Manager



Regional Sales Manager



Sarah Cowan RVN
Country Manager

(UK)



Country Manager (France)

Bruno Lesueur



Laurie Harrison, RVN, BSc Education Coordinator iM3 ACE



Paula Vivas Regne, DVM Sales Manager (Spain)



Pedro FlorenzanoSales Engineer
(Spain)



Frédéric Braillon
Sales Manager
(France)



Amanda Testa, DVMSales Manager

(Italy)



Elisabeth Pötzsch, DVMSales Manager
(Germany)



Franziska Augustin, DVMSales Manager
(Germany)



Charlotte Chisholm, VN Sales Manager (UK)



Assistant Education Coordinator, iM3 ACE

Erin Morrish, VN



Michael CourtneyEducation Engineer iM3 ACE



Service Sales Advisor (UK)

Trevor Birch



Senior Service Engineer (UK)

lan Smith



Service Engineer (UK)

Dan Coulcher



Service Engineer (Ireland)

William Ross



Stephen Connor





Orlaith Reilly

Repair & IT Support Technician



David Culligan Production, Warehouse, Service & Support Manager



Chris Lynn

Sales and Marketing Manager



Craig Evans

General Manager iM3 Europe



iM3 Dental Ltd - Europe

Unit 29, Duleek Business Park, Duleek, Co. Meath, Ireland

Ph: +353 (0)16911277 Direct: UK +44 (0)1423 224297

Email: sales@im3dental.com

www.im3vet.eu | www.im3vet.co.uk

iM3 products can be found throughout the world. Please visit the iM3 website for a full list of international distributors.

iM3 Pty Ltd - Australia/Asia	iM3 Inc USA/Canada
21 Chaplin Drive	12414 NE 95th St,
Lane Cove NSW 2066	Vancouver, WA 98682
Australia	USA
Ph: +61 (0)2 9420 5766	Ph: +1 800 664 6348
Email: sales@im3vet.com	Email: info@im3usa.com
www.im3vet.com.au	www.im3vet.com